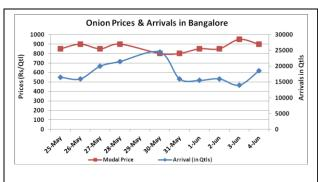
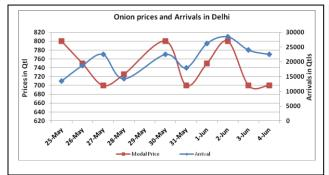
Onion Fundamentals:

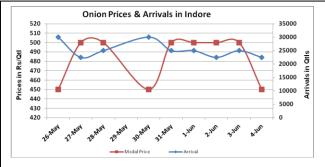
- In Delhi, modal onion prices are trading near Rs 700/ quintal compared to Rs 1400/ quintal in corresponding period of 2015.
- In Bangalore, modal prices are trading in the range of Rs 870 /quintal compared to corresponding period of 2015.
- In Delhi, onion is arriving in market from Maharashtra, M.P., Gujarat and Rajasthan. Maximum Prices are being fetched by onion from M.P in a range of Rs 750-Rs 1000/ quintal.
- According to news sources, M.P Govt. is purchasing onion at MSP of Rs 6/kg to help farmers as prices of onion are trading at its lowest amid higher production in State.
- In Lasalgaon, modal prices are trading near Rs 700/ quintal compared to Rs 1400/ quintal in corresponding period of 2015.

Onion wholesale Prices & Arrivals in Producing & Consumption Centers









(Source: AGRIWATCH)

Note: The above graph is made on data collected by Agriwatch through private sources because Agmarknet data are not consistent and lots of gaps in reporting.

Onion Prices & Arrivals in Major Mandis as on 06. June. 2016

Mandis	Lasalgaon	Pimpalgaon	Niphad	Pune	Indore	Delhi	Bangalore
Price (Rs/Qtl)	500-1000	750-900	300-900	600-1000	300-700	200-900	600-1300
Arrivals (Qtl)	8000	14000	2000	15000	20000	22500	21000

Onion Prices & Arrivals in Major Mandis as on 04. June. 2016

Mandis	Lasalgaon	Pimpalgaon	Niphad	Pune	Indore	Delhi	Bangalore
Price (Rs/Qtl)	Closed	Closed	Closed	Closed	300-600	500-1000	600-1200
Arrivals (Qtl)	Closed	Closed	Closed	Closed	22500	22500	18500

(Source: AGRIWATCH)





Market Intelligence System

Wholesale and Retail Prices in Major Markets:

Wholesale Prices										Retail Prices	
Prices in Rs/Quintal	06.June.2016#			04.June.2016#			Agmarknet 04.June.2016*			Consumer Affairs 06 June.	Consumer Affairs 06 .June.
Market	Min. Price	Max. Price	Modal Price	Min. Price	Max. Price	Min. Price	Max. Price	Modal Price	Min. Price	Max. Price	Min. Price
Delhi	200	900	600	500	1000	700	375	1000	697	700	2100
Lasalgaon	500	1000	750	Closed	Closed	Closed	-	-	-	-	-
Pimpalgaon	750	900	825	Closed	Closed	Closed	300	1018	670	-	-
Pune	600	1000	800	Closed	Closed	Closed	-	-	-	-	-
Mumbai	700	1100	900	700	1000	850	650	1000	850	825	1700
Indore	300	700	500	300	600	450	-	-	-	500	700
Bangalore	600	1300	950	600	1200	900	600	900	750	1200	1600
Ahmednagar	200	1100	650	300	1200	750	100	1425	800	-	-
Solapur	200	1200	700	200	1400	800	100	1300	550	-	-

(Source: #Agriwatch,*Agmarknet)

Onion Arrivals in Major Markets:

Arrivals in Qtls	Ahmedabad	Pune	Mumbai	Delhi	Indore	Bangalore	Ahmednagar	Solapur
06th June*	10379	15000	25500	22500	20000	21000	25000	11500
04th June*	4053	Closed	18750	22500	22500	18500	20000	12000
04th June#	4453	-	10850	11074	-	18880	20300	11270

(Source: *Agriwatch, # Agmarknet)

Disclaime

The information contained in this document has been compiled by Agriwatch from sources believed to be reliable, such as NHB, Agmarknet, etc. and directly from traders in mandis. However, users of this data are requested to use the information with due caution and crosscheck with other sources. This document is not, and should not be construed as an offer to sell or buy any commodities. This document may not be reproduced, distributed or published without the express consent of SFAC



