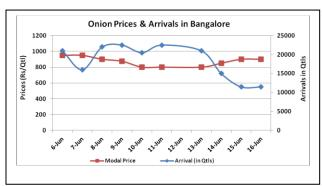
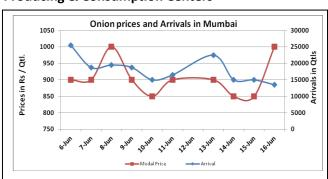
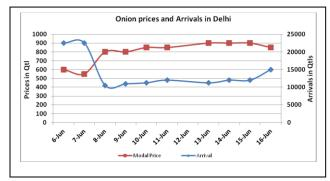
Onion Fundamentals:

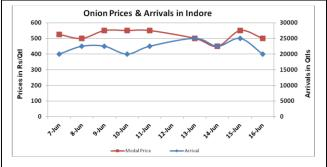
- In Delhi, modal onion prices are trading near Rs 840/ quintal compared to Rs 1925/ quintal in corresponding period of 2015.
- In Bangalore, modal prices are trading in the range of Rs 908 /quintal compared to Rs 1916 in corresponding period of 2015.
- According Agriwatch field visit in Maharashtra, rabi acreage is approximately 16% higher compared to corresponding year of 2015 during rabi season.
- In Maharashtra, rabi yield is estimated to be 21 ton/ha which is similar to corresponding year of 2015 during same period.

Onion wholesale Prices & Arrivals in Producing & Consumption Centers









(Source: AGRIWATCH)

Note: The above graph is made on data collected by Agriwatch through private sources because Agmarknet data are not consistent and lots of gaps in reporting.

Onion Prices & Arrivals in Major Mandis as on 16. June. 2016

Mandis	Lasalgaon	Pimpalgaon Niphad		Pune	Indore	Delhi	Bangalore	
Price (Rs/Qtl)	600-900	750-1050	300-750	700-1100	300-700	500-1050	600-1200	
Arrivals (Qtl)	11000	12000	1400	15000	20000	15000	11500	

Onion Prices & Arrivals in Major Mandis as on 15. June. 2016

Mandis	Lasalgaon	Pimpalgaon	Niphad	Pune	Indore	Delhi	Bangalore
Price (Rs/Qtl)	500-850	700-1000	200-730	700-1200	300-800	500-1000	600-1200
Arrivals (Qtl)	13000	16000	1400	15000	25000	12000	11500

(Source: AGRIWATCH)





Market Intelligence System

Daily Onion Report 17 June. 2016

Wholesale and Retail Prices in Major Markets:

	Wholesale Prices										Retail Prices
Prices in Rs/Quintal	16.June.2016#			15.June.2016#			Agmarknet 15.June.2016*			Consumer Affairs 16 June.	Consumer Affairs 16 .June.
Market	Min. Price	Max. Price	Modal Price	Min. Price	Max. Price	Min. Price	Max. Price	Modal Price	Min. Price	Max. Price	Min. Price
Delhi	500	1050	850	500	1000	900	625	1125	778	775	2100
Lasalgaon	600	900	750	500	850	675	400	947	815	-	-
Pimpalgaon	750	1050	900	700	1000	950	-	-	-	-	-
Pune	700	1100	900	700	1200	950	-	-	-	-	-
Mumbai	800	1200	1000	700	1000	850	500	950	725	725	1900
Indore	300	700	500	300	800	550	200	800	450	700	900
Bangalore	600	1200	900	600	1200	900	600	900	750	1200	1600
Ahmednagar	200	1000	600	200	1000	600	-	-	-	-	-
Solapur	200	1100	650	200	1200	700	100	1300	550	-	-

(Source: #Agriwatch,*Agmarknet)

Onion Arrivals in Major Markets:

Arrivals in Qtls	Ahmedabad	Pune	Mumbai	Delhi	Indore	Bangalore	Ahmednagar	Solapur	
16th June*	Closed	15000	13500	15000	20000	11500	25000	9000	
15th June*	4747	15000	15000	12000	25000	11500	25000	11000	
15th June#	4747	-	7650	11903	5250	11830	-	14620	

(Source: *Agriwatch, # Agmarknet)

Disclaime

The information contained in this document has been compiled by Agriwatch from sources believed to be reliable, such as NHB, Agmarknet, etc. and directly from traders in mandis. However, users of this data are requested to use the information with due caution and crosscheck with other sources. This document is not, and should not be construed as an offer to sell or buy any commodities. This document may not be reproduced, distributed or published without the express consent of SFAC



