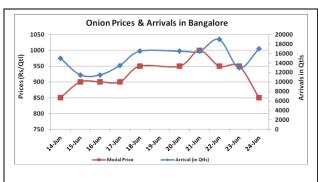
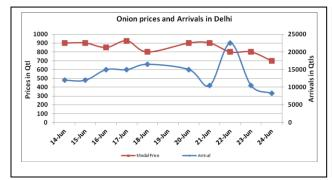
Onion Fundamentals:

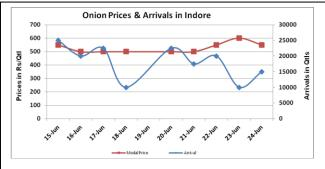
- In Delhi, modal onion prices are trading near Rs 867/ quintal compared to Rs 1591/ quintal in corresponding period of 2015.
- In Lasalgaon, modal prices are trading near Rs 700/ quintal compared to Rs 1400/ quintal in corresponding period of 2015.
- According Agriwatch field visit in Maharashtra, Rabi acreage is approximately 16% higher compared to corresponding year of 2015 during Rabi season.
- In Maharashtra, Rabi yield is estimated to be 21 ton/ha which is similar to corresponding year of 2015 during same period.
- In M.P. onion acreage is estimated to be higher this year compared to last year because of which prices are trading at lower side from Rs 300-Rs700/ quintal.

Onion wholesale Prices & Arrivals in Producing & Consumption Centers









(Source: AGRIWATCH)

Note: The above graph is made on data collected by Agriwatch through private sources because Agmarknet data are not consistent and lots of gaps in reporting.

Onion Prices & Arrivals in Major Mandis as on 24. June. 2016

ı	Mandis	Lasalgaon	Pimpalgaon	Niphad	Pune	Indore	Delhi	Bangalore
	Price (Rs/Qtl)	400-950	400-900	Closed	750-1200	300-800	500-1000	500-1200
	Arrivals (Qtl)	11500	16000	Closed	9000	15000	8250	17000

Onion Prices & Arrivals in Major Mandis as on 23. June. 2016

Mandis	Lasalgaon	Pimpalgaon	Niphad	Pune	Indore	Delhi	Bangalore
Price (Rs/Qtl)	600-950	500-1070	300-1000	700-1200	300-900	300-1000	600-1300
Arrivals (Qtl)	11000	10500	4000	8250	10000	10500	13000

(Source: AGRIWATCH)





Market Intelligence System

Wholesale and Retail Prices in Major Markets:

VVII	olesale allu		viajoi								T
	Wholesale Prices										Retail Prices
Prices in Rs/Quintal 24.June.2016#				23.June.2016#			Agmarknet 23.June.2016*			Consumer Affairs 24 June.	Consumer Affairs 24 .June.
Market	Min. Price	Max. Price	Modal Price	Min. Price	Max. Price	Min. Price	Max. Price	Modal Price	Min. Price	Max. Price	Min. Price
Delhi	500	1000	8250	300	1000	800	-	-	-	650	2000
Lasalgaon	400	950	11500	600	950	850	350	980	865	-	-
Pimpalgaon	400	900	16000	500	1070	825	250	1076	640	-	-
Pune	750	1200	9000	700	1200	950	500	1100	900	-	-
Mumbai	800	1200	16500	800	1200	1000	500	950	725	650	1500
Indore	300	800	15000	300	900	600	150	875	550	800	1000
Bangalore	500	1200	17000	600	1300	950	600	900	750	1200	1600
Ahmednagar	300	1200	15000	300	1300	800	-	-	-	-	-
Solapur	600	1200	7000	300	1300	800	100	1300	600	-	-

(Source: #Agriwatch,*Agmarknet)

Onion Arrivals in Major Markets:

Arrivals in Qtls	Ahmedabad	Pune	Mumbai	Delhi	Indore	Bangalore	Ahmednagar	Solapur	
24th June*	5075	9000	16500	8250	15000	17000	15000	7000	
23rd June*	5749	8250	15000	10500	10000	13000	15000	8000	
23rd June#	5749	10000	7650	-	5337	13140	-	6580	

(Source: *Agriwatch, # Agmarknet)

Disclaimer

The information contained in this document has been compiled by Agriwatch from sources believed to be reliable, such as NHB, Agmarknet, etc. and directly from traders in mandis. However, users of this data are requested to use the information with due caution and crosscheck with other sources. This document is not, and should not be construed as an offer to sell or buy any commodities. This document may not be reproduced, distributed or published without the express consent of SFAC



