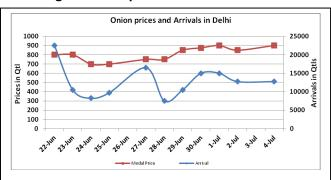
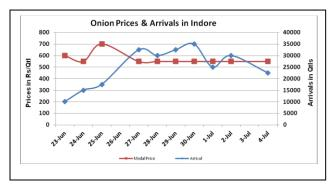
Onion Fundamentals:

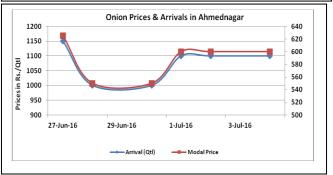
- In Delhi, modal onion prices are trading near Rs 800/ quintal compared to Rs 1600/ quintal in corresponding period of 2015.
- In M.P, Rabi onion acreage is expected to be higher by 54.97% against last year acreage of 91387 hectares. This year Rabi acreage estimate is approximately 140146.44 hectares.
- In M.P, approximately 16.79 lakh tons onion is stored in 2015-16 compared to 12.64 lakh tons in corresponding period of 2015 during Rabi season.
- In Lasalgaon, modal onion prices are trading near Rs 750/ quintal compared to Rs 1350/ quintal in corresponding period of 2015.

Onion wholesale Prices & Arrivals in Producing & Consumption Centers









(Source: AGRIWATCH)

Note: The above graph is made on data collected by Agriwatch through private sources because Agmarknet data are not consistent and lots of gaps in reporting.

Onion Prices & Arrivals in Major Mandis as on 04. July. 2016

Mandis	Lasalgaon	Pimpalgaon Niphad		Pune	Indore	Delhi	Bangalore
Price (Rs/Qtl)	Closed	Closed	Closed	Closed	300-800	600-1200	500-1200
Arrivals (Qtl)	Closed	Closed	Closed	Closed	22500	12750	20000

Onion Prices & Arrivals in Major Mandis as on 02. July. 2016

Mandis	Lasalgaon	Pimpalgaon	Pimpalgaon Niphad		Pune Indore		Bangalore
Price (Rs/Qtl)	Closed	Closed	300-780	Closed	300-800	500-1200	500-1200
Arrivals (Qtl)	Closed	Closed	1200	Closed	30000	12750	17500

(Source: AGRIWATCH)





Market Intelligence System

Daily Onion Report 05 July. 2016

Wholesale and Retail Prices in Major Markets:

Prices in Rs/Quintal	Wholesale Prices										Consumer Affairs	
	04.July.2016#			02.July.2016#			Agmarknet 02.July.2016*			04 July.		
Market	Min. Price	Max. Price	Modal Price	Min. Price	Max. Price	Modal Price	Min. Price	Max. Price	Modal Price	Wholesale Price	Retail Price	
Delhi	600	1200	900	500	1200	850	375	1175	738	725	2100	
Lasalgaon	Closed	Closed	Closed	Closed	Closed	Closed	400	951	850	-	-	
Pimpalgaon	Closed	Closed	Closed	Closed	Closed	Closed	250	951	635	-	-	
Pune	Closed	Closed	Closed	Closed	Closed	Closed	1	-	1	-	-	
Mumbai	Closed	Closed	Closed	800	1200	1000	600	900	800	750	1600	
Indore	300	800	550	300	800	550	100	800	500	800	1000	
Bangalore	500	1200	850	500	1200	850	800	1000	900	1200	1600	
Ahmednagar	Closed	Closed	Closed	300	1200	750	-	-	-	-	-	
Solapur	Closed	Closed	Closed	200	1100	650	100	1325	600	-	-	

(Source: #Agriwatch,*Agmarknet)

Onion Arrivals in Major Markets:

Arrivals in Qtls	Ahmedabad	Pune	Mumbai	Delhi	Indore	Bangalore	Ahmednagar	Solapur
04th July*	7994	Closed	Closed	12750	22500	20000	Closed	Closed
02nd July*	7021	Closed	19500	12750	30000	17500	20000	6000
02nd July#	7021	-	11100	12385	11254	18340	-	9100

(Source: *Agriwatch, # Agmarknet)

Disclaimer

The information contained in this document has been compiled by Agriwatch from sources believed to be reliable, such as NHB, Agmarknet, etc. and directly from traders in mandis. However, users of this data are requested to use the information with due caution and crosscheck with other sources. This document is not, and should not be construed as an offer to sell or buy any commodities. This document may not be reproduced, distributed or published without the express consent of SFAC



