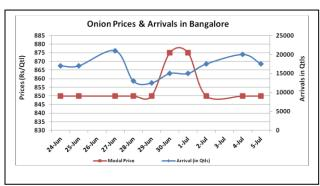
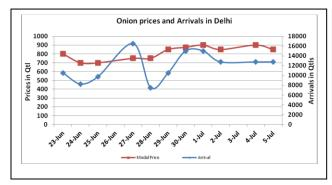
Onion Fundamentals:

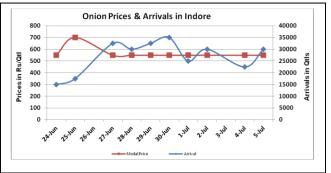
- In Delhi, modal onion prices are trading near Rs 800/ quintal compared to Rs 1600/ quintal in corresponding period of 2015.
- In M.P, Rabi onion acreage is expected to be higher by 54.97% against last year acreage of 91387 hectares. This year Rabi acreage estimate is approximately 140146.44 hectares.
- In M.P, approximately 16.79 lakh tons onion is stored in 2015-16 compared to 12.64 lakh tons in corresponding period of 2015 during Rabi season.
- In Lasalgaon, modal onion prices are trading near Rs 750/ quintal compared to Rs 1350/ quintal in corresponding period of 2015.

Onion wholesale Prices & Arrivals in Producing & Consumption Centers









(Source: AGRIWATCH)

Note: The above graph is made on data collected by Agriwatch through private sources because Agmarknet data are not consistent and lots of gaps in reporting.

Onion Prices & Arrivals in Major Mandis as on 05. July. 2016

Mandis	Lasalgaon	Pimpalgaon Niphad		Pune Indore		Delhi	Bangalore
Price (Rs/Qtl)	600-800	600-950	330-820	600-1000	300-700	600-1200	500-1200
Arrivals (Qtl)	10000	5000	1200	13500	21500	12300	18000

Onion Prices & Arrivals in Major Mandis as on 04.July.2016

Mandis	Lasalgaon	Pimpalgaon Niphad		Pune	Indore	Delhi	Bangalore
Price (Rs/Qtl)	Closed	Closed	Closed	Closed	300-800	600-1200	500-1200
Arrivals (Qtl)	Closed	Closed	Closed	Closed	22500	12750	20000

(Source: AGRIWATCH)





Market Intelligence System

Daily Onion Report 06 July. 2016

Wholesale and Retail Prices in Major Markets:

Prices in Rs/Quintal	Wholesale Prices										Consumer Affairs	
	05.July.2016#			04.July.2016#			Agmarknet 04.July.2016*			05 July.		
Market	Min.	Max.	Modal	Min.	Max.	Modal	Min.	Max.	Modal	Wholesale	Retail	
iviaiket	Price	Price	Price	Price	Price	Price	Price	Price	Price	Price	Price	
Delhi	600	1200	900	600	1200	900	375	1125	723	750	2100	
Lasalgaon	600	800	700	Closed	Closed	Closed	-	-	-	-	-	
Pimpalgaon	600	950	800	Closed	Closed	Closed	-	-	-	-	-	
Pune	600	1000	800	Closed	Closed	Closed	-	-	-	-	-	
Mumbai	800	1100	950	Closed	Closed	Closed	-	-	-	NR	1700	
Indore	300	700	500	300	800	550	-	-	-	800	1000	
Bangalore	500	1200	850	500	1200	850	800	1000	900	1200	1600	
Ahmednagar	300	1200	750	Closed	Closed	Closed	-	-	-	-	-	
Solapur	200	1100	650	Closed	Closed	Closed	-	-	-	-	-	

(Source: #Agriwatch,*Agmarknet)

Onion Arrivals in Major Markets:

Arrivals in Qtls	Ahmedabad	Pune	Mumbai	Delhi	Indore	Bangalore	Ahmednagar	Solapur
05th July*	5144	13500	15000	12300	21500	18000	20000	6000
04th July*	7994	Closed	Closed	12750	22500	20000	Closed	Closed
04th July#	7994	-	-	1425	-	24300	-	-

(Source: *Agriwatch, # Agmarknet)

Disclaimer

The information contained in this document has been compiled by Agriwatch from sources believed to be reliable, such as NHB, Agmarknet, etc. and directly from traders in mandis. However, users of this data are requested to use the information with due caution and crosscheck with other sources. This document is not, and should not be construed as an offer to sell or buy any commodities. This document may not be reproduced, distributed or published without the express consent of SFAC



