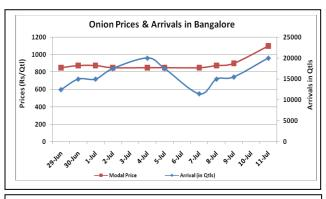
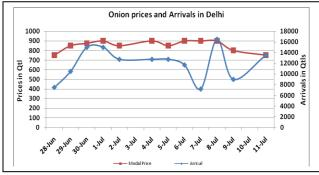
Onion Fundamentals:

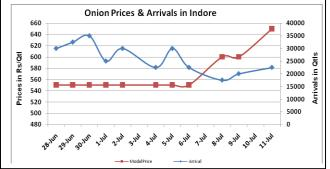
- Mostly firm sentiment witnessed in Onion domestic market on Monday.
- In Delhi, modal onion prices are trading near Rs 875/ quintal compared to Rs 1575/ quintal in corresponding period of 2015.
- In M.P, approximately 16.79 lakh tons onion is stored in 2015-16 compared to 12.64 lakh tons in corresponding period of 2015 during Rabi season.
- In M.P, storage is higher this year because of higher production which has resulted in to lower onion prices in market.
- In Lasalgaon, modal onion prices are trading near Rs 750/ quintal compared to Rs 1350/ quintal in corresponding period of 2015.

Onion wholesale Prices & Arrivals in Producing & Consumption Centers









(Source: AGRIWATCH)

Note: The above graph is made on data collected by Agriwatch through private sources because Agmarknet data are not consistent and lots of gaps in reporting.

Onion Prices & Arrivals in Major Mandis as on 11. July. 2016

Mandis	Lasalgaon	Pimpalgaon	Niphad	Pune	Indore	Delhi	Bangalore
Price (Rs/Qtl)	Closed	Closed	Closed	Closed	300-1000	500-1000	700-1500
Arrivals (Qtl)	Closed	Closed	Closed	Closed	22500	13500	20000

Onion Prices & Arrivals in Major Mandis as on 09. July. 2016

Mandis	Lasalgaon	Pimpalgaon	Niphad	Pune	Indore	Delhi	Bangalore
Price (Rs/Qtl)	Closed	Closed	Closed	Closed	300-900	700-1000	500-1300
Arrivals (Qtl)	Closed	Closed	Closed	Closed	20000	9000	15500

(Source: AGRIWATCH)





Market Intelligence System

Wholesale and Retail Prices in Major Markets:

Prices in Rs/Quintal	Wholesale Prices										Consumer Affairs	
	11.July.2016#			09.July.2016#			Agmarknet 09.July.2016*			11 July.		
Market	Min.	Max.	Modal	Min.	Max.	Modal	Min.	Max.	Modal	Wholesale	Retail	
Warket	Price	Price	Price	Price	Price	Price	Price	Price	Price	Price	Price	
Delhi	500	1000	750	700	1000	800	-	-	-	800	2200	
Lasalgaon	Closed	Closed	Closed	Closed	Closed	Closed	1	ı	ı	-	-	
Pimpalgaon	Closed	Closed	Closed	Closed	Closed	Closed	ı	ı	ı	-	-	
Pune	Closed	Closed	Closed	Closed	Closed	Closed	ı	ı	ı	-	-	
Mumbai	Closed	Closed	Closed	800	1300	1050	ı	ı	ı	NR	1900	
Indore	300	1000	650	300	900	600	200	875	500	800	1000	
Bangalore	700	1500	1100	500	1300	900	-	-	-	1200	1600	
Ahmednagar	Closed	Closed	Closed	Closed	Closed	Closed	1	ı	1	-	-	
Solapur	Closed	Closed	Closed	200	1600	900	100	1600	700	-	-	

(Source: #Agriwatch, *Agmarknet)

Onion Arrivals in Major Markets:

Arrivals in Qtls	Ahmedabad	Pune	Mumbai	Delhi	Indore	Bangalore	Ahmednagar	Solapur
11th July*	7081	Closed	Closed	13500	22500	20000	Closed	Closed
09th July*	5104	Closed	24000	9000	20000	15500	Closed	10000
09th July#	5104	-	-	-	5550	-	-	11200

(Source: *Agriwatch, # Agmarknet)

Disclaimer

The information contained in this document has been compiled by Agriwatch from sources believed to be reliable, such as NHB, Agmarknet, etc. and directly from traders in mandis. However, users of this data are requested to use the information with due caution and cross check with other sources. This document is not, and should not be construed as an offer to sell or buy any commodities. This document may not be reproduced, distributed or published without the express consent of SFAC



