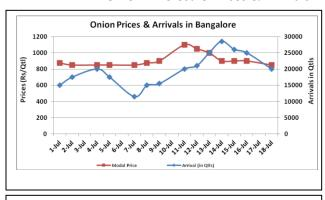
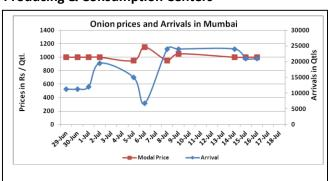
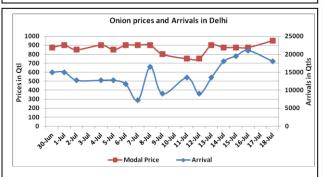
Onion Fundamentals:

- Lasalgaon market reported closed from last couple of days due to traders strike.
- In M.P, Onion storage is higher this year because of higher production which has resulted in to lower onion prices in market.
- In Indore, modal onion prices are trading near Rs 600/ quintal compared to Rs 1540/ quintal in corresponding period of 2015.
- In Bangalore, modal onion prices are trading near Rs 1000/ quintal compared to Rs 1880/ quintal in corresponding period of 2015.

Onion wholesale Prices & Arrivals in Producing & Consumption Centers









(Source: AGRIWATCH)

Note: The above graph is made on data collected by Agriwatch through private sources because Agmarknet data are not consistent and lots of gaps in reporting.

Onion Prices & Arrivals in Major Mandis as on 18. July. 2016

Mandis	Lasalgaon	Pimpalgaon	Niphad	Pune	Indore	Delhi	Bangalore
Price (Rs/Qtl)	Closed	Closed	Closed	800-1000	300-800	500-1200	500-1200
Arrivals (Qtl)	Closed	Closed	Closed	10830	25000	18000	20000

Onion Prices & Arrivals in Major Mandis as on 16. July. 2016

Mandis	Lasalgaon	Pimpalgaon	npalgaon Niphad		Pune Indore		Bangalore	
Price (Rs/QtI)	Closed	Closed	Closed	Closed	300-900	500-1250	600-1200	
Arrivals (Qtl)	Closed	Closed	Closed	Closed	30000	21000	25000	

(Source: AGRIWATCH)





Market Intelligence System

Wholesale and Retail Prices in Major Markets:

Prices in Rs/Quintal	Wholesale Prices										Consumer Affairs	
	18.July.2016#			16.July.2016#			Agmarknet 16.July.2016*			18.July.		
Market	Min.	Max.	Modal	Min.	Max.	Modal	Min.	Max.	Modal	Wholesale	Retail	
	Price	Price	Price	Price	Price	Price	Price	Price	Price	Price	Price	
Delhi	500	1200	950	500	1250	875	375	1125	775	775	2200	
Lasalgaon	Closed	Closed	Closed	Closed	Closed	Closed	-	-	-	-	-	
Pimpalgaon	Closed	Closed	Closed	Closed	Closed	Closed	ı	ı	ı	-	1	
Pune	800	1000	900	Closed	Closed	Closed	1	ı	1	-	1	
Mumbai	Closed	Closed	Closed	800	1200	1000	800	1100	950	950	2100	
Indore	300	800	550	300	900	600	1	ı	1	800	1000	
Bangalore	500	1200	850	600	1200	900	800	1000	900	1700	2200	
Ahmednagar	200	1000	600	200	1100	650	100	1225	700	-	-	
Solapur	200	1000	600	200	1000	600	100	1275	700	-	-	

(Source: #Agriwatch,*Agmarknet)

Onion Arrivals in Major Markets:

Arrivals in Qtls	Ahmedabad	Pune	Mumbai	Delhi	Indore	Bangalore	Ahmednagar	Solapur
18th July*	8090	10830	Closed	18000	25000	20000	50000	8000
16th July*	7307	Closed	21000	21000	30000	25000	30000	7000
16th July#	7307	-	11650	14951	-	23460	15390	5970

(Source: *Agriwatch, # Agmarknet)

Disclaimer

The information contained in this document has been compiled by Agriwatch from sources believed to be reliable, such as NHB, Agmarknet, etc. and directly from traders in mandis. However, users of this data are requested to use the information with due caution and crosscheck with other sources. This document is not, and should not be construed as an offer to sell or buy any commodities. This document may not be reproduced, distributed or published without the express consent of SFAC



