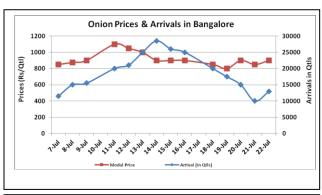
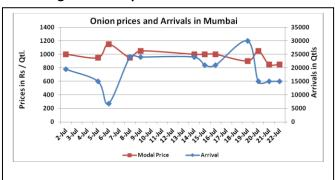
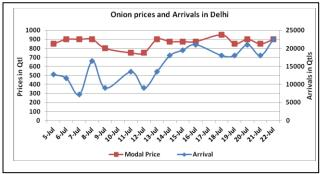
### **Onion Fundamentals:**

- Lasalgaon market reported closed from last couple of days due to traders strike against government decision of recovering commission from traders instead of farmers.
- In Mumbai, arrivals have declined because of ongoing strike in benchmark market of Lasalgaon.
- In M.P, Onion storage is higher this year because of higher production which has resulted in to lower onion prices in market.
- In Indore, modal onion prices are trading near Rs 600/ quintal compared to Rs 1540/ quintal in corresponding period of 2015.

### **Onion wholesale Prices & Arrivals in Producing & Consumption Centers**









(Source: AGRIWATCH)

Note: The above graph is made on data collected by Agriwatch through private sources because Agmarknet data are not consistent and lots of gaps in reporting.

### Onion Prices & Arrivals in Major Mandis as on 22. July. 2016

Mandis	Lasalgaon	Pimpalgaon	Niphad	Pune	Indore	Delhi	Bangalore
Price (Rs/Qtl)	Closed	Closed	Closed	700-1000	300-1000	700-1200	600-1200
Arrivals (Qtl)	Closed	Closed	Closed	15000	32500	22500	13000

Onion Prices & Arrivals in Major Mandis as on 21.July.2016

Mandis	Lasalgaon	Pimpalgaon Niphad		Pune	Indore	Delhi	Bangalore
Price (Rs/Qtl)	Closed	Closed	Closed	800-1000	300-1000	700-1000	500-1200
Arrivals (Qtl)	Closed	Closed	Closed	12000	27500	18000	10000

(Source: AGRIWATCH)





# **Market Intelligence System**

## Daily Onion Report 23 July. 2016

### Wholesale and Retail Prices in Major Markets:

Prices in Rs/Quintal	Wholesale Prices									Consumer Affairs	
	22.July.2016#			21.July.2016#			Agmarknet 21.July.2016*			22.July.	
Market	Min. Price	Max. Price	Modal Price	Min. Price	Max. Price	Modal Price	Min. Price	Max. Price	Modal Price	Wholesale Price	Retail Price
Delhi	700	1200	900	700	1000	850	425	1200	744	750	2200
Lasalgaon	Closed	Closed	Closed	Closed	Closed	Closed	-	-	-	-	-
Pimpalgaon	Closed	Closed	Closed	Closed	Closed	Closed	-	-	-	-	-
Pune	700	1000	850	800	1000	900	400	1100	1000	-	-
Mumbai	700	1000	850	700	1000	850	600	1000	800	800	1800
Indore	300	1000	650	300	1000	650	-	-	-	800	1000
Bangalore	600	1200	900	500	1200	850	600	900	750	1200	1600
Ahmednagar	200	900	550	200	900	550	100	1100	675	-	-
Solapur	200	1000	600	200	800	500	100	1225	650	-	-

(Source: #Agriwatch,\*Agmarknet)

### **Onion Arrivals in Major Markets:**

Arrivals in Qtls	Ahmedabad	Pune	Mumbai	Delhi	Indore	Bangalore	Ahmednagar	Solapur
22th July*	7341	15000	15000	22500	32500	13000	30000	5000
21th July*	5763	12000	15000	18000	27500	10000	30000	5000
21th July#	5763	8700	8300	9030	-	10170	22060	3900

(Source: \*Agriwatch, # Agmarknet)

#### Disclaime

The information contained in this document has been compiled by Agriwatch from sources believed to be reliable, such as NHB, Agmarknet, etc. and directly from traders in mandis. However, users of this data are requested to use the information with due caution and crosscheck with other sources. This document is not, and should not be construed as an offer to sell or buy any commodities. This document may not be reproduced, distributed or published without the express consent of SFAC



