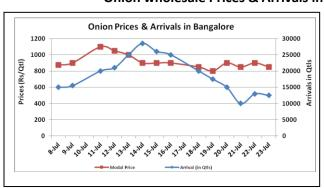
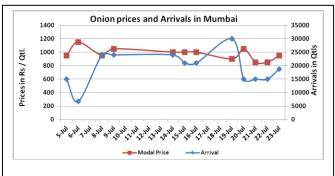
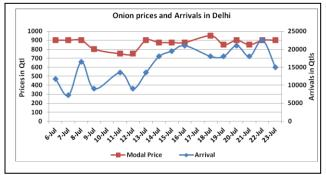
Onion Fundamentals:

- In Nashik district, almost all the market reported closed from last couple of days due to traders strike against government decision of recovering commission from traders instead of farmers.
- According to news sources, Pimpalgaon APMC has invited new traders to get license to resume onion auction which is closed amid strike by traders who have surrendered their license to APMC.
- In Karnataka, so far approximately 48657 hectares of kharif area has been sown in market compared to 56265 hectares of area in corresponding period of 2015.
- In Indore, modal onion prices are trading near Rs 600/ quintal compared to Rs 1540/ quintal in corresponding period of 2015. Prices are comparatively lower this year because of higher production.

Onion wholesale Prices & Arrivals in Producing & Consumption Centers









(Source: AGRIWATCH)

Note: The above graph is made on data collected by Agriwatch through private sources because Agmarknet data are not consistent and lots of gaps in reporting.

Onion Prices & Arrivals in Major Mandis as on 23. July. 2016

Mandis	Lasalgaon	Pimpalgaon	Niphad	Pune	Indore	Delhi	Bangalore
Price (Rs/Qtl)	Closed	Closed	Closed	Closed	300-900	700-1200	500-1200
Arrivals (Qtl)	Closed	Closed	Closed	Closed	40000	15000	12500

Onion Prices & Arrivals in Major Mandis as on 22. July. 2016

Mandis	Lasalgaon	Pimpalgaon	Niphad	Pune	Indore	Delhi	Bangalore
Price (Rs/QtI)	Closed	Closed	Closed	700-1000	300-1000	700-1200	600-1200
Arrivals (Qtl)	Closed	Closed	Closed	15000	32500	22500	13000

(Source: AGRIWATCH)





Wholesale and Retail Prices in Major Markets:

Wholesale and Retail Prices in Major Markets:											
Duines in	Wholesale Prices									Consumer Affairs	
Prices in Rs/Quintal	23.July.2016#			22.July.2016#			Agmarknet 22.July.2016*			22.July.	
Market	Min.	Max.	Modal	Min.	Max.	Modal	Min.	Max.	Modal	Wholesale	Retail
iviaiket	Price	Price	Price	Price	Price	Price	Price	Price	Price	Price	Price
Delhi	700	1200	900	700	1200	900	425	1150	738	750	2200
Lasalgaon	Closed	Closed	Closed	Closed	Closed	Closed	-	-	-	-	-
Pimpalgaon	Closed	Closed	Closed	Closed	Closed	Closed	1	1	1	-	-
Pune	Closed	Closed	Closed	700	1000	850	500	1000	900	-	-
Mumbai	800	1100	950	700	1000	850	700	1000	850	800	1800
Indore	300	900	600	300	1000	650	100	875	500	800	1000
Bangalore	500	1200	850	600	1200	900	800	1000	900	1200	1600
Ahmednagar	200	900	550	200	900	550	-	-	-	-	-
Solapur	300	1000	650	200	1000	600	100	1360	650	-	-

(Source: #Agriwatch, *Agmarknet)

Onion Arrivals in Major Markets:

Arrivals in Qtls	Ahmedabad	Pune	Mumbai	Delhi	Indore	Bangalore	Ahmednagar	Solapur
23th July*	NR	Closed	18750	15000	40000	12500	50000	7000
22th July*	7341	15000	15000	22500	32500	13000	30000	5000
22th July#	7341	12460	8000	9816	8090	13330	-	5250

(Source: *Agriwatch, # Agmarknet)

Disclaimer

The information contained in this document has been compiled by Agriwatch from sources believed to be reliable, such as NHB, Agmarknet, etc. and directly from traders in mandis. However, users of this data are requested to use the information with due caution and crosscheck with other sources. This document is not, and should not be construed as an offer to sell or buy any commodities. This document may not be reproduced, distributed or published without the express consent of SFAC



