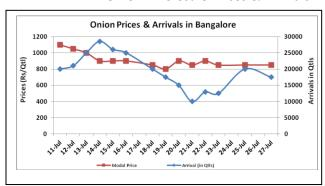
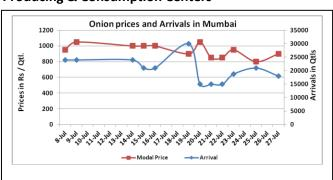
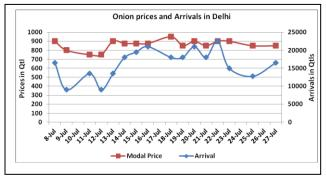
#### **Onion Fundamentals:**

- In Delhi, modal onion prices are trading in the range of Rs 875/quintal compared to Rs 1800/ quintal in corresponding period of 2015.
- In Indore, modal onion prices are trading near Rs 600/ quintal compared to Rs 1540/ quintal in corresponding period of 2015. Prices are comparatively lower this year because of higher production.
- In Karnataka, as on 25.7.2016 so far approximately 64514 hectares of kharif area has been sown compared to 57001 hectares of area in corresponding period of 2015.
- Dhardwad, Gadag and Chitradurga are the major Kharif onion growing districts in Karnataka.

# Onion wholesale Prices & Arrivals in Producing & Consumption Centers









(Source: AGRIWATCH)

Note: The above graph is made on data collected by Agriwatch through private sources because Agmarknet data are not consistent and lots of gaps in reporting.

#### Onion Prices & Arrivals in Major Mandis as on 26. July. 2016

Mandis	Lasalgaon	Pimpalgaon	Niphad	Pune	Indore	Delhi	Bangalore	
Price (Rs/Qtl)	600-850	650-800	450-750	600-1000	300-800	700-1200	500-1200	
Arrivals (Qtl)	700	4000	700	15000	30000	16500	17500	

Onion Prices & Arrivals in Major Mandis as on 25.July.2016

Mandis	Lasalgaon	Pimpalgaon	Niphad	Pune	Indore	Delhi	Bangalore	
Price (Rs/Qtl)	Closed	Closed	Closed	700-1000	300-900	700-1200	500-1200	
Arrivals (Qtl)	Closed	Closed	Closed	13500	4000	12750	20000	

(Source: AGRIWATCH)





# Wholesale and Retail Prices in Major Markets:

Prices in Rs/Quintal	Wholesale Prices									Consumer Affairs	
	26.July.2016#			25.July.2016#			Agmarknet 25.July.2016*			26.July.	
Market	Min. Price	Max. Price	Modal Price	Min. Price	Max. Price	Modal Price	Min. Price	Max. Price	Modal Price	Wholesale Price	Retail Price
Delhi	700	1200	850	700	1200	850	425	1200	747	875	2200
Lasalgaon	600	850	725	Closed	Closed	Closed	-	-	-	-	-
Pimpalgaon	650	800	700	Closed	Closed	Closed	201	851	650	-	1
Pune	600	1000	800	700	1000	850	400	900	850	-	1
Mumbai	700	1100	900	500	1100	800	700	1000	850	850	1800
Indore	300	800	550	300	900	600	100	875	500	800	1000
Bangalore	500	1200	850	500	1200	850	800	1000	900	1600	2000
Ahmednagar	100	1000	550	100	1000	550	-	-	-	-	-
Solapur	200	900	550	200	900	550	100	1200	600	-	1

(Source: #Agriwatch,\*Agmarknet)

### **Onion Arrivals in Major Markets:**

Arrivals in Qtls	Ahmedabad	Pune	Mumbai	Delhi	Indore	Bangalore	Ahmednagar	Solapur
26th July*	7034	15000	18000	16500	30000	17500	50000	6000
25th July*	6700	13500	21000	12750	40000	20000	50000	6000
25th July#	11516	9990	11100	4030	10650	19890	-	7290

(Source: \*Agriwatch, # Agmarknet)

## Disclaimer

The information contained in this document has been compiled by Agriwatch from sources believed to be reliable, such as NHB, Agmarknet, etc. and directly from traders in mandis. However, users of this data are requested to use the information with due caution and crosscheck with other sources. This document is not, and should not be construed as an offer to sell or buy any commodities. This document may not be reproduced, distributed or published without the express consent of SFAC



