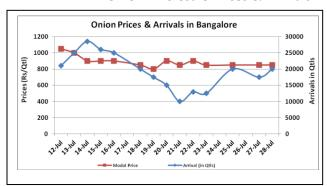
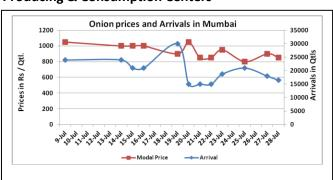
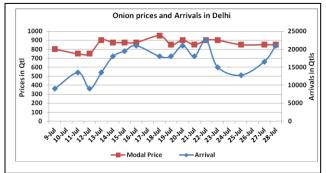
Onion Fundamentals:

- In Delhi, modal onion prices are trading in the range of Rs 875/quintal compared to Rs 1800/ quintal in corresponding period of 2015.
- In Indore, modal onion prices are trading near Rs 600/ quintal compared to Rs 1540/ quintal in corresponding period of 2015. Prices are comparatively lower this year because of higher production.
- In Karnataka, as on 25.7.2016 so far approximately 64514 hectares of kharif area has been sown compared to 57001 hectares of area in corresponding period of 2015.
- Dhardwad, Gadag and Chitradurga are the major Kharif onion growing districts in Karnataka.

Onion wholesale Prices & Arrivals in Producing & Consumption Centers









(Source: AGRIWATCH)

Note: The above graph is made on data collected by Agriwatch through private sources because Agmarknet data are not consistent and lots of gaps in reporting.

Onion Prices & Arrivals in Major Mandis as on 27. July. 2016

Mandis	Lasalgaon	Pimpalgaon Niphad		Pune	Indore	Delhi	Bangalore
Price (Rs/Qtl)	500-900	750-900	300-850	600-900	300-800	700-1200	500-1200
Arrivals (Qtl)	1600	1000	100	22500	20000	21000	20000

Onion Prices & Arrivals in Major Mandis as on 26.July.2016

Mandis	Lasalgaon	Pimpalgaon Niphad		Pune	Indore	Delhi	Bangalore	
Price (Rs/Qtl)	600-850	650-800	450-750	600-1000	300-800	700-1200	500-1200	
Arrivals (Qtl)	700	4000	700	15000	30000	16500	17500	

(Source: AGRIWATCH)





Wholesale and Retail Prices in Major Markets:

	Wholesale Prices										Consumer Affairs	
Prices in Rs/Quintal	27.July.2016#			26.July.2016#			Agmarknet 26.July.2016*			27.July.		
Market	Min. Price	Max. Price	Modal Price	Min. Price	Max. Price	Modal Price	Min. Price	Max. Price	Modal Price	Wholesale Price	Retail Price	
Delhi	700	1200	850	700	1200	850	375	1300	858	825	2200	
Lasalgaon	500	900	700	600	850	725	400	952	844	-	-	
Pimpalgaon	750	900	850	650	800	700	250	900	655	-	-	
Pune	600	900	750	600	1000	800	400	950	800	-	-	
Mumbai	700	1000	850	700	1100	900	800	1000	900	900	1900	
Indore	300	800	550	300	800	550	-	-	-	800	1000	
Bangalore	500	1200	850	500	1200	850	800	1000	900	1600	2000	
Ahmednagar	100	1000	550	100	1000	550	-	-	-	-	-	
Solapur	200	800	500	200	900	550	100	1050	500	-	-	

(Source: #Agriwatch, *Agmarknet)

Onion Arrivals in Major Markets:

Arrivals in Qtls	Ahmedabad	Pune	Mumbai	Delhi	Indore	Bangalore	Ahmednagar	Solapur
27th July*	6897	22500	16500	21000	20000	20000	50000	6000
26th July*	7034	15000	18000	16500	30000	17500	50000	6000
26th July#	7034	9460	8050	13006	-	17650	-	6840

(Source: *Agriwatch, # Agmarknet)

Disclaimer

The information contained in this document has been compiled by Agriwatch from sources believed to be reliable, such as NHB, Agmarknet, etc. and directly from traders in mandis. However, users of this data are requested to use the information with due caution and crosscheck with other sources. This document is not, and should not be construed as an offer to sell or buy any commodities. This document may not be reproduced, distributed or published without the express consent of SFAC



