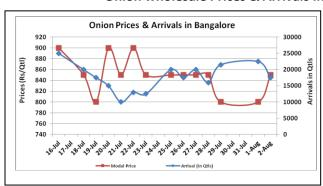
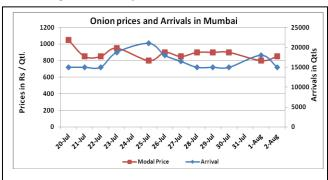
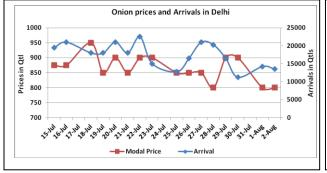
Onion Fundamentals:

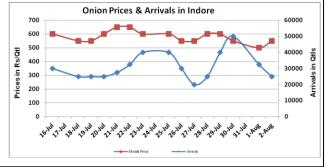
- In Delhi, modal onion prices are trading in the range of Rs 875/quintal compared to Rs 1800/ quintal in corresponding period of 2015.
- In Lasalgaon market auctioned resumed after the ongoing strike called off with the decision of recovering commission from traders instead of farmers.
- In Maharashtra, kharif sowing is expected to be higher compared to previous year. Plantation is in progress in few regions and is completed in few regions depending upon the rains region to region.
- In A.P, as on 27.7.2016 normal sown area is 10943 hectares of the 28003 ha targeted area. So far 15335 ha of area are sown compared to 11352 ha in corresponding period of 2015.

Onion wholesale Prices & Arrivals in Producing & Consumption Centers









(Source: AGRIWATCH)

Note: The above graph is made on data collected by Agriwatch through private sources because Agmarknet data are not consistent and lots of gaps in reporting.

Onion Prices & Arrivals in Major Mandis as on 02. Aug. 2016

Mandis	Lasalgaon	Pimpalgaon	Niphad	Pune	Indore	Delhi	Bangalore
Price (Rs/Qtl)	Closed	Closed	Closed	500-900	300-800	500-1000	500-1200
Arrivals (Qtl)	Closed	Closed	Closed	18750	25000	13500	17500

Onion Prices & Arrivals in Major Mandis as on 01.Aug.2016

Mandis	Lasalgaon	Pimpalgaon Niphad		Pune	Indore	Delhi	Bangalore
Price (Rs/Qtl)	500-850	750-850	300-850	500-900	300-700	500-900	500-1100
Arrivals (Qtl)	1750	2000	300	22500	32500	14250	22500

(Source: AGRIWATCH





Market Intelligence System

Daily Onion Report

03 Aug. 2016

Wholesale and Retail Prices in Major Markets:

Prices in Rs/Quintal	Wholesale Prices									Consumer Affairs	
	02.Aug.2016#			01.Aug.2016#			Agmarknet 01.Aug.2016*			2.Aug.2016	
Market	Min.	Max.	Modal	Min.	Max.	Modal	Min.	Max.	Modal	Wholesale	Retail
iviaiket	Price	Price	Price	Price	Price	Price	Price	Price	Price	Price	Price
Delhi	500	1000	800	500	900	800	300	1063	777	775	2200
Lasalgaon	Closed	Closed	Closed	500	850	675	400	868	811	-	-
Pimpalgaon	Closed	Closed	Closed	750	850	825	250	901	710	-	-
Pune	500	900	700	500	900	700	500	900	800	-	-
Mumbai	700	1000	850	700	900	800	750	1000	900	875	1700
Indore	300	800	550	300	700	500	-	-	-	800	1000
Bangalore	500	1200	850	500	1100	800	400	600	500	1600	2000
Ahmednagar	100	900	500	100	900	500	100	1050	800	-	-
Solapur	200	1100	650	500	1000	750	100	1200	500	-	-

(Source: #Agriwatch,*Agmarknet)

Onion Arrivals in Major Markets:

Arrivals in Qtls	Ahmedabad	Pune	Mumbai	Delhi	Indore	Bangalore	Ahmednagar	Solapur	
02nd Aug*	4870	18750	15000	13500	25000	17500	35000	6000	
01st Aug*	6509	22500	18000	14250	32500	22500	35000	6500	
01st Aug #	NR	7060	10750	1697	NR	23820	21020	5440	

(Source: *Agriwatch, # Agmarknet)

Disclaimer

The information contained in this document has been compiled by Agriwatch from sources believed to be reliable, such as NHB, Agmarknet, etc. and directly from traders in mandis. However, users of this data are requested to use the information with due caution and crosscheck with other sources. This document is not, and should not be construed as an offer to sell or buy any commodities. This document may not be reproduced, distributed or published without the express consent of SFAC



