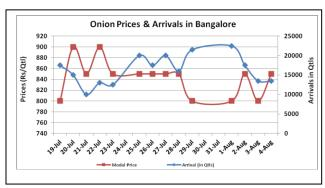
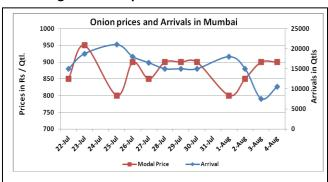
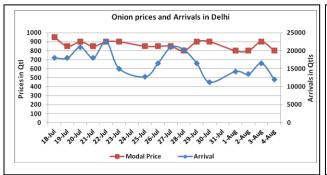
Onion Fundamentals:

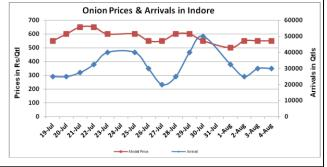
- In Delhi, modal onion prices are trading in the range of Rs 875/quintal compared to Rs 1800/ quintal in corresponding period of 2015.
- In Lasalgaon farmers are protesting for selling onion in gunny bags because it is increasing their cost by Rs 70-Rs 80/ quintal.
- In Maharashtra, kharif sowing is expected to be higher compared to previous year. Plantation is in progress in few regions and is completed in few regions depending upon the rains region to region.
- In A.P, as on 27.7.2016 normal sown area is 10943 hectares of the 28003 ha targeted area. So far 15335 ha of area are sown compared to 11352 ha in corresponding period of 2015.

Onion wholesale Prices & Arrivals in Producing & Consumption Centers









(Source: AGRIWATCH)

Note: The above graph is made on data collected by Agriwatch through private sources because Agmarknet data are not consistent and lots of gaps in reporting.

Onion Prices & Arrivals in Major Mandis as on 04. Aug. 2016

Mandis	Lasalgaon	Pimpalgaon	Niphad	Pune	Indore	Delhi	Bangalore	
Price (Rs/Qtl)	500-850	750-920	300-750	500-1000	300-800	600-1000	500-1200	
Arrivals (Qtl)	4000	1100	75	12000	30000	12000	13500	

Onion Prices & Arrivals in Major Mandis as on 03.Aug.2016

Mandis	Lasalgaon	Pimpalgaon	Niphad	Pune	Indore	Delhi	i Bangalore	
Price (Rs/Qtl)	500-800	800	200-750	500-900	300-800	600-1200	500-1100	
Arrivals (Qtl)	3500	2000	75	12000	30000	16500	13500	

(Source: AGRIWATCH)





Market Intelligence System

Daily Onion Report

05 Aug. 2016

Wholesale and Retail Prices in Major Markets:

Duines in	Wholesale Prices									Consumer Affairs	
Prices in Rs/Quintal	04.Aug.2016#			03.Aug.2016#			Agmarknet 03.Aug.2016*			4.Aug.2016	
Market	Min.	Max.	Modal	Min.	Max.	Modal	Min.	Max.	Modal	Wholesale	Retail
iviai ket	Price	Price	Price	Price	Price	Price	Price	Price	Price	Price	Price
Delhi	600	1000	800	600	1200	900	300	1200	816	825	2200
Lasalgaon	500	850	675	500	800	650	-	-	-	-	-
Pimpalgaon	750	920	835	800	800	800	-	-	-	-	-
Pune	500	1000	750	500	900	700	500	1000	800	-	-
Mumbai	700	1100	900	700	1100	900	700	1100	900	850	1600
Indore	300	800	550	300	800	550	-	-	-	800	1000
Bangalore	500	1200	850	500	1100	800	600	850	725	1600	2000
Ahmednagar	200	1000	600	100	900	500	-	-	-	-	-
Solapur	200	1000	600	200	900	550	100	1200	500	-	_

(Source: #Agriwatch,*Agmarknet)

Onion Arrivals in Major Markets:

Arrivals in Qtls	Ahmedabad	Pune	Mumbai	Delhi	Indore	Bangalore	Ahmednagar	Solapur
04th Aug*	7217	12000	10500	12000	30000	13500	30000	7000
03rd Aug*	4744	12000	7500	16500	30000	13500	35000	4000
03rd Aug #	4744	3170	4250	7125	-	13620	-	2400

(Source: *Agriwatch, # Agmarknet)

Disclaimer

The information contained in this document has been compiled by Agriwatch from sources believed to be reliable, such as NHB, Agmarknet, etc. and directly from traders in mandis. However, users of this data are requested to use the information with due caution and crosscheck with other sources. This document is not, and should not be construed as an offer to sell or buy any commodities. This document may not be reproduced, distributed or published without the express consent of SFAC



