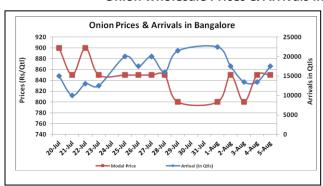
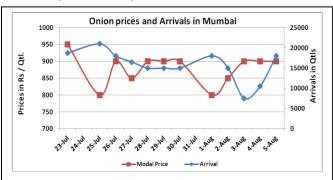
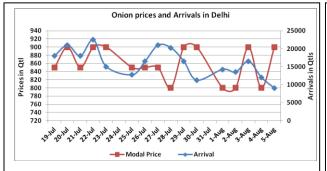
Onion Fundamentals:

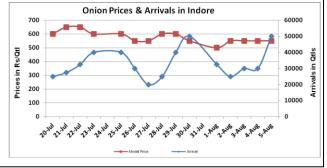
- In Delhi, modal onion prices are trading in the range of Rs 875/quintal compared to Rs 1800/ quintal in corresponding period of 2015.
- In Lasalgaon farmers are protesting for selling onion in gunny bags because it is increasing their cost by Rs 70-Rs 80/ quintal.
- In Maharashtra, kharif sowing is expected to be higher compared to previous year. Plantation is in progress in few regions and is completed in few regions depending upon the rains region to region.
- In A.P, as on 27.7.2016 normal sown area is 10943 hectares of the 28003 ha targeted area. So far 15335 ha of area are sown compared to 11352 ha in corresponding period of 2015.

Onion wholesale Prices & Arrivals in Producing & Consumption Centers









(Source: AGRIWATCH)

Note: The above graph is made on data collected by Agriwatch through private sources because Agmarknet data are not consistent and lots of gaps in reporting.

Onion Prices & Arrivals in Major Mandis as on 05. Aug. 2016

Mandis	Lasalgaon	Pimpalgaon Niphad		Pune	Pune Indore		Bangalore
Price (Rs/Qtl)	500-850	750-900	Closed	500-900	300-800	700-1100	500-1200
Arrivals (Qtl)	1250	1250	Closed	15000	50000	9000	17500

Onion Prices & Arrivals in Major Mandis as on 04.Aug.2016

Mandis	Mandis Lasalgaon		Niphad	Pune Indore		Delhi	Bangalore	
Price (Rs/Qtl)	500-850	750-920	300-750	500-1000	300-800	600-1000	500-1200	
Arrivals (Qtl)	4000	1100	75	12000	30000	12000	13500	

(Source: AGRIWATCH)





Market Intelligence System

Daily Onion Report

06 Aug. 2016

Wholesale and Retail Prices in Major Markets:

Duines in	Wholesale Prices									Consumer Affairs	
Prices in Rs/Quintal	05.Aug.2016#			04.Aug.2016#			Agmarknet 04.Aug.2016*			5.Aug.2016	
Market	Min.	Max.	Modal	Min.	Max.	Modal	Min.	Max.	Modal	Wholesale	Retail
iviai ket	Price	Price	Price	Price	Price	Price	Price	Price	Price	Price	Price
Delhi	700	1100	900	600	1000	800	300	1200	816	900	2200
Lasalgaon	500	850	675	500	850	675	-	-	-	-	-
Pimpalgaon	750	900	825	750	920	835	250	971	641	-	-
Pune	500	900	700	500	1000	750	500	900	800	-	-
Mumbai	700	1100	900	700	1100	900	600	900	800	750	1500
Indore	300	800	550	300	800	550	-	-	-	700	900
Bangalore	500	1200	850	500	1200	850	700	1000	850	1600	2000
Ahmednagar	200	1000	600	200	1000	600	100	1105	825	-	-
Solapur	200	1000	600	200	1000	600	100	1060	500	-	_

(Source: #Agriwatch,*Agmarknet)

Onion Arrivals in Major Markets:

_									
	Arrivals in Qtls	Ahmedabad	Pune	Mumbai	Delhi	Indore	Bangalore	Ahmednagar	Solapur
	05th Aug*	4409	15000	18000	9000	50000	17500	30000	8000
	04th Aug*	7217	12000	10500	12000	30000	13500	30000	7000
	04th Aug #	7217	8450	10400	8588	-	12800	19660	3910

(Source: *Agriwatch, # Agmarknet)

Disclaimer

The information contained in this document has been compiled by Agriwatch from sources believed to be reliable, such as NHB, Agmarknet, etc. and directly from traders in mandis. However, users of this data are requested to use the information with due caution and crosscheck with other sources. This document is not, and should not be construed as an offer to sell or buy any commodities. This document may not be reproduced, distributed or published without the express consent of SFAC



