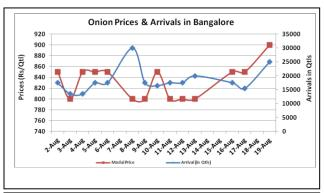
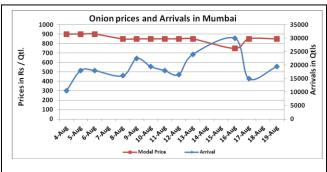
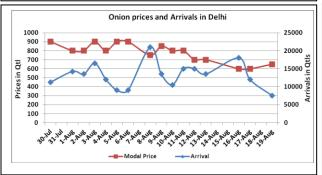
### **Onion Fundamentals:**

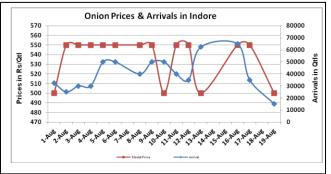
- In Delhi, approximately 60% onion is arriving in market from Rajasthan and rest 40% is arriving from Madhya Pradesh.
- In Indore, modal onion prices are trading near Rs 540/ quintal compared to Rs 2390/ quintal in corresponding period of 2015. Prices are comparatively lower this year because of higher production.
- According to trade sources in Hyderabad approximately 50% onion is arriving in market from Kurnool.
  Prices are trading in the range of Rs 500-Rs 1300/ quintal.
- In A.P, as on 10.8.2016 normal area is 15057 ha of the 28003 ha targeted area. So far 16962 ha of area are sown compared to 15765 ha in corresponding period of 2015.

### Onion wholesale Prices & Arrivals in Producing & Consumption Centers









(Source: AGRIWATCH)

Note: The above graph is made on data collected by Agriwatch through private sources because Agmarknet data are not consistent and lots of gaps in reporting.

## Onion Prices & Arrivals in Major Mandis as on 19. Aug. 2016

|                | Mandis       | Lasalgaon | Pimpalgaon | Niphad | Pune    | Indore  | Delhi   | Bangalore |
|----------------|--------------|-----------|------------|--------|---------|---------|---------|-----------|
| Price (Rs/Qtl) |              | 400-700   | 650-850    | Closed | 700-900 | 300-700 | 500-800 | 500-1300  |
| Ar             | rivals (Qtl) | 17500     | 7500       | Closed | 10500   | 15000   | 7500    | 25000     |

### Onion Prices & Arrivals in Major Mandis as on 17.Aug.2016

| Mandis Lasalgaon |        | Pimpalgaon | Niphad  | Pune    | Pune Indore |         | Bangalore |  |
|------------------|--------|------------|---------|---------|-------------|---------|-----------|--|
| Price (Rs/Qtl)   | Closed | 640-850    | 300-650 | 500-900 | 300-800     | 350-700 | 500-1200  |  |
| Arrivals (Qtl)   | Closed | 10000      | 3750    | 15000   | 35000       | 12000   | 15500     |  |

(Source: AGRIWATCH)





## **Market Intelligence System**

# **Daily Onion Report**

20 Aug. 2016

## **Wholesale and Retail Prices in Major Markets:**

| Duines in            | Wholesale Prices |       |       |              |        |        |                           |       |       | Consumer Affairs |        |
|----------------------|------------------|-------|-------|--------------|--------|--------|---------------------------|-------|-------|------------------|--------|
| Prices in Rs/Quintal | 19.Aug.2016#     |       |       | 17.Aug.2016# |        |        | Agmarknet<br>17.Aug.2016* |       |       | 19.Aug.2016      |        |
| Market               | Min.             | Max.  | Modal | Min.         | Max.   | Modal  | Min.                      | Max.  | Modal | Wholesale        | Retail |
| iviai ket            | Price            | Price | Price | Price        | Price  | Price  | Price                     | Price | Price | Price            | Price  |
| Delhi                | 500              | 800   | 650   | 350          | 700    | 600    | 375                       | 1200  | 739   | -                | -      |
| Lasalgaon            | 400              | 700   | 550   | Closed       | Closed | Closed | -                         | -     | -     | -                | -      |
| Pimpalgaon           | 650              | 850   | 750   | 640          | 850    | 745    | 200                       | 888   | 590   | -                | -      |
| Pune                 | 700              | 900   | 800   | 500          | 900    | 700    | 500                       | 900   | 800   | -                | 1      |
| Mumbai               | 700              | 1000  | 850   | 700          | 1000   | 850    | ı                         | ı     | ı     | 750              | 1800   |
| Indore               | 300              | 700   | 500   | 300          | 800    | 550    | ı                         | 1     | 1     | 700              | 900    |
| Bangalore            | 500              | 1300  | 900   | 500          | 1200   | 850    | 800                       | 1000  | 900   | 1500             | 1900   |
| Ahmednagar           | 200              | 1000  | 600   | 200          | 1000   | 600    | ı                         | 1     | 1     | -                | -      |
| Solapur              | 200              | 800   | 500   | 200          | 800    | 500    | 100                       | 1000  | 450   | -                | _      |

(Source: #Agriwatch,\*Agmarknet)

## **Onion Arrivals in Major Markets:**

| Arrivals in Qtls | Ahmedabad | Pune  | Mumbai | Delhi | Indore | Bangalore | Ahmednagar | Solapur |
|------------------|-----------|-------|--------|-------|--------|-----------|------------|---------|
| 19th Aug*        | 12613     | 10500 | 19500  | 7500  | 15000  | 25000     | 30000      | 5000    |
| 17th Aug*        | -         | 15000 | 15000  | 12000 | 35000  | 15500     | 26000      | 8000    |
| 17th Aug #       | -         | 9680  | -      | 20306 | -      | 15510     | -          | 5520    |

(Source: \*Agriwatch, # Agmarknet)

#### Disclaimer

The information contained in this document has been compiled by Agriwatch from sources believed to be reliable, such as NHB, Agmarknet, etc. and directly from traders in mandis. However, users of this data are requested to use the information with due caution and crosscheck with other sources. This document is not, and should not be construed as an offer to sell or buy any commodities. This document may not be reproduced, distributed or published without the express consent of SFAC



