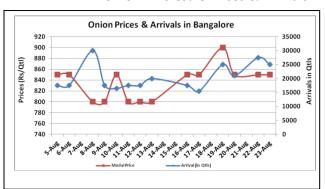
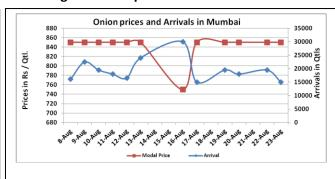
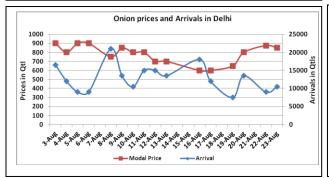
### **Onion Fundamentals:**

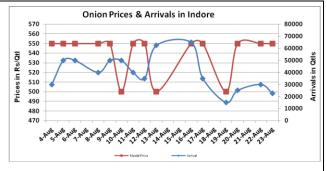
- In Delhi, modal prices are trading near Rs 750/ quintal compared to Rs 3350/ quintal in corresponding period of 2015.
- In Maharashtra, kharif sowing is approximately 18-20% lower than previous year because of current prevailing lower prices amid higher rabi production.
- In A.P, as on 17.8.2016 normal area is 16315 ha of the 28003 ha targeted area. So far 19752 ha of area is sown compared to 18917 ha in corresponding period of 2015.
- According to trade sources in Hyderabad approximately 50% onion is arriving in market from Kurnool. Prices are trading in the range of Rs 500-Rs 1300/ quintal.

# **Onion wholesale Prices & Arrivals in Producing & Consumption Centers**









(Source: AGRIWATCH)

Note: The above graph is made on data collected by Agriwatch through private sources because Agmarknet data are not consistent and lots of gaps in reporting.

## Onion Prices & Arrivals in Major Mandis as on 23. Aug. 2016

| Mandis         | Lasalgaon | Pimpalgaon | Niphad  | Pune    | Indore  | Delhi    | Bangalore |
|----------------|-----------|------------|---------|---------|---------|----------|-----------|
| Price (Rs/Qtl) | 500-800   | 600-750    | 300-800 | 500-900 | 300-800 | 500-1100 | 500-1200  |
| Arrivals (Qtl) | 17500     | 12500      | 5000    | 18750   | 22500   | 10500    | 25000     |

### Onion Prices & Arrivals in Major Mandis as on 22.Aug.2016

| Mandis         | Lasalgaon | Pimpalgaon | Niphad  | Pune    | Indore  | Delhi    | Bangalore |
|----------------|-----------|------------|---------|---------|---------|----------|-----------|
| Price (Rs/Qtl) | 400-700   | 650-700    | 300-700 | 700-900 | 300-800 | 600-1150 | 500-1200  |
| Arrivals (Qtl) | 16250     | 10000      | 6250    | 15000   | 30000   | 9000     | 27500     |

(Source: AGRIWATCH)





## Wholesale and Retail Prices in Major Markets:

| Duines in            | Wholesale Prices |       |       |              |       |       |                           |       |       |             | Consumer Affairs |  |
|----------------------|------------------|-------|-------|--------------|-------|-------|---------------------------|-------|-------|-------------|------------------|--|
| Prices in Rs/Quintal | 23.Aug.2016#     |       |       | 22.Aug.2016# |       |       | Agmarknet<br>22.Aug.2016* |       |       | 23.Aug.2016 |                  |  |
| Market               | Min.             | Max.  | Modal | Min.         | Max.  | Modal | Min.                      | Max.  | Modal | Wholesale   | Retail           |  |
| ivial ket            | Price            | Price | Price | Price        | Price | Price | Price                     | Price | Price | Price       | Price            |  |
| Delhi                | 500              | 1100  | 850   | 600          | 1150  | 875   | 375                       | 1125  | 729   | 725         | 2200             |  |
| Lasalgaon            | 500              | 800   | 650   | 400          | 700   | 550   | 200                       | 840   | 630   | -           | -                |  |
| Pimpalgaon           | 600              | 750   | 675   | 650          | 700   | 675   | 200                       | 871   | 605   | -           | -                |  |
| Pune                 | 500              | 900   | 700   | 700          | 900   | 800   | 400                       | 900   | 800   | -           | -                |  |
| Mumbai               | 700              | 1000  | 850   | 700          | 1000  | 850   | 500                       | 900   | 700   | 700         | 1800             |  |
| Indore               | 300              | 800   | 550   | 300          | 800   | 550   | NR                        | NR    | NR    | 700         | 900              |  |
| Bangalore            | 500              | 1200  | 850   | 500          | 1200  | 850   | 700                       | 800   | 750   | 1500        | 1900             |  |
| Ahmednagar           | 200              | 1000  | 600   | 200          | 1000  | 600   | 100                       | 1100  | 800   | -           | -                |  |
| Solapur              | 200              | 800   | 500   | 200          | 800   | 500   | 100                       | 1100  | 500   | -           | -                |  |

(Source: #Agriwatch,\*Agmarknet)

# **Onion Arrivals in Major Markets:**

| Arrivals in Qtls | Ahmedabad | Pune  | Mumbai | Delhi | Indore | Bangalore | Ahmednagar | Solapur |
|------------------|-----------|-------|--------|-------|--------|-----------|------------|---------|
| 23rd Aug*        | 12164     | 18750 | 15000  | 10500 | 22500  | 25000     | 35000      | 6000    |
| 22nd Aug*        | 8025      | 15000 | 19500  | 9000  | 30000  | 27500     | 35000      | 5000    |
| 22nd Aug #       | 8025      | 11790 | 12800  | 1513  | NR     | 28920     | 22750      | 9900    |

(Source: \*Agriwatch, # Agmarknet)

#### Disclaimer

The information contained in this document has been compiled by Agriwatch from sources believed to be reliable, such as NHB, Agmarknet, etc. and directly from traders in mandis. However, users of this data are requested to use the information with due caution and crosscheck with other sources. This document is not, and should not be construed as an offer to sell or buy any commodities. This document may not be reproduced, distributed or published without the express consent of SFAC



