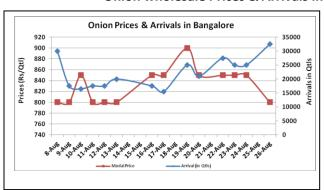
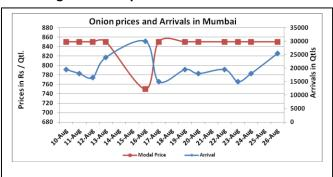
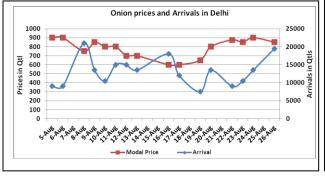
### **Onion Fundamentals:**

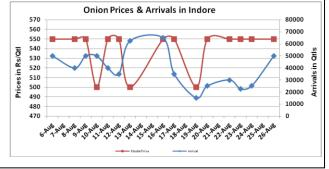
- In Delhi, modal prices are trading near Rs 750/ quintal compared to Rs 3350/ quintal in corresponding period of 2015.
- In Maharashtra, kharif sowing is approximately 18-20% lower than previous year because of current prevailing lower prices amid higher rabi production.
- In A.P, as on 17.8.2016 normal area is 16315 ha of the 28003 ha targeted area. So far 19752 ha of area is sown compared to 18917 ha in corresponding period of 2015.
- According to trade sources in Hyderabad approximately 50% onion is arriving in market from Kurnool.
  Prices are trading in the range of Rs 500-Rs 1300/ quintal.

## Onion wholesale Prices & Arrivals in Producing & Consumption Centers









(Source: AGRIWATCH)

Note: The above graph is made on data collected by Agriwatch through private sources because Agmarknet data are not consistent and lots of gaps in reporting.

### Onion Prices & Arrivals in Major Mandis as on 26. Aug. 2016

Mandis	Lasalgaon	Pimpalgaon	Niphad	Pune	Indore	Delhi	Bangalore
Price (Rs/Qtl)	500-800	720-850	Closed	500-900	300-800	500-1200	500-1100
Arrivals (Qtl)	13750	10000	Closed	18750	50000	19500	32500

#### Onion Prices & Arrivals in Major Mandis as on 24.Aug.2016

Mandis	Lasalgaon	Pimpalgaon	Niphad	Pune	Indore	Delhi	Bangalore	
Price (Rs/Qtl)	500-800	600-850	300-750	500-900	300-800	500-1300	500-1200	
Arrivals (Qtl)	13750	15000	7500	16500	25000	13500	25000	

(Source: AGRIWATCH)





# **Market Intelligence System**

# **Daily Onion Report**

27 Aug. 2016

## Wholesale and Retail Prices in Major Markets:

Duines in	Wholesale Prices									Consumer Affairs	
Prices in Rs/Quintal	26.Aug.2016#			24.Aug.2016#			Agmarknet 24.Aug.2016*			26.Aug.2016	
Market	Min.	Max.	Modal	Min.	Max.	Modal	Min.	Max.	Modal	Wholesale	Retail
IVIAIREL	Price	Price	Price	Price	Price	Price	Price	Price	Price	Price	Price
Delhi	500	1200	850	500	1300	900	-	-	-	750	2200
Lasalgaon	500	800	650	500	800	650	-	-	-	-	-
Pimpalgaon	720	850	785	600	850	725	200	871	611	-	1
Pune	500	900	700	500	900	700	400	850	750	-	1
Mumbai	700	1000	850	700	1000	850	400	900	800	650	1600
Indore	300	800	550	300	800	550	1	-	-	700	900
Bangalore	500	1100	800	500	1200	850	800	1000	900	1000	1400
Ahmednagar	200	1000	600	200	1000	600	1	-	-	-	-
Solapur	200	800	500	300	1000	650	100	1100	500	-	- 1

(Source: #Agriwatch,\*Agmarknet)

## **Onion Arrivals in Major Markets:**

Arrivals in Qtls	Ahmedabad	Pune	Mumbai	Delhi	Indore	Bangalore	Ahmednagar	Solapur
26th Aug*	11597	18750	25500	19500	50000	32500	35000	6000
24rd Aug*	8755	16500	18000	13500	25000	25000	35000	8000
24rd Aug #	-	9740	11600	-	-	23770	-	7530

(Source: \*Agriwatch, # Agmarknet)

#### Disclaimer

The information contained in this document has been compiled by Agriwatch from sources believed to be reliable, such as NHB, Agmarknet, etc. and directly from traders in mandis. However, users of this data are requested to use the information with due caution and crosscheck with other sources. This document is not, and should not be construed as an offer to sell or buy any commodities. This document may not be reproduced, distributed or published without the express consent of SFAC



