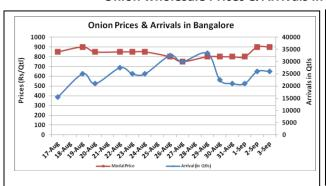
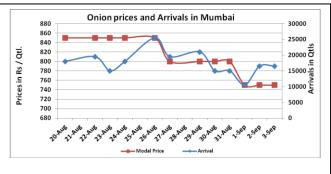
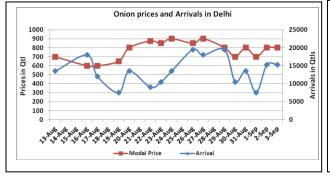
Onion Fundamentals:

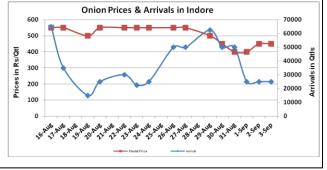
- In Delhi, maximum onion is arriving in market from Rajasthan, M.P and smaller quantity from Maharashtra and Gujarat.
- In A.P, Kurnool alone contributes approximately 75% of the total sown area. So far 20790 ha of area is sown compared to 20648 ha of area in corresponding period of 2015.
- In Maharashtra, kharif area is estimated to be 8%-10% lower than last year because of current prevailing lower prices of onion which led farmers to sow lesser crop.
- Rainfall is comparatively higher than previous year during same time in major kharif producing districts which justifies higher kharif area in major producing districts.

Onion wholesale Prices & Arrivals in Producing & Consumption Centers









(Source: AGRIWATCH)

Note: The above graph is made on data collected by Agriwatch through private sources because Agmarknet data are not consistent and lots of gaps in reporting.

Onion Prices & Arrivals in Major Mandis as on 3.Sep.2016

Mandis	Lasalgaon	Pimpalgaon	Niphad	Pune	Indore	Delhi	Bangalore	
Price (Rs/Qtl)	Closed	Closed	300-575	Closed	200-700	500-1100	500-1300	
Arrivals (Qtl)	Closed	Closed	7500	Closed	25000	15300	26000	

Onion Prices & Arrivals in Major Mandis as on 2.Sep.2016

Mandis	Lasalgaon	Pimpalgaon	Niphad	Pune	Indore	Delhi	Bangalore
Price (Rs/Qtl)	200-800	650-800	Closed	Closed 500-800		400-650	500-1200
Arrivals (Qtl)	16250	10000	Closed	18000	25000	7500	23000

(Source: AGRIWATCH)





Market Intelligence System

Daily Onion Report

5 Sep. 2016

Wholesale and Retail Prices in Major Markets:

Prices in	Wholesale Prices									Consumer Affairs	
Rs/Quintal	03.Sep.2016#			02.Sep.2016#			Agmarknet 02.Sep.2016*			02.Sep.2016	
Market	Min. Price	Max. Price	Modal Price	Min. Price	Max. Price	Modal Price	Min. Price	Max. Price	Modal Price	Wholesale Price	Retail Price
Delhi	500	1100	800	400	650	650	350	1200	707	725	2100
Lasalgaon	Closed	Closed	Closed	200	800	500	200	794	650	-	-
Pimpalgaon	Closed	Closed	Closed	650	800	725	251	790	591	-	-
Pune	Closed	Closed	Closed	500	800	650	400	850	800	-	-
Mumbai	600	900	750	600	900	750	400	700	650	600	1600
Indore	200	700	450	300	700	500	-	1	-	700	900
Bangalore	500	1300	900	500	1200	850	700	900	800	NR	NR
Ahmednagar	200	1000	600	200	800	500	-	-	-	-	-
Solapur	200	800	500	200	1100	650	100	1170	500	-	-

(Source: #Agriwatch,*Agmarknet)

Onion Arrivals in Major Markets:

Arrivals in Qtls	Ahmedabad	Pune	Mumbai	Delhi	Indore	Bangalore	Ahmednagar	Solapur
03rd Sep*	3732	Closed	16500	15300	25000	26000	30000	6000
02nd Sep*	NR	18000	15000	7500	25000	23000	30000	4000
02nd Sep #	-	8490	8350	9145	-	23090	-	8600

(Source: *Agriwatch, # Agmarknet)

Disclaimer

The information contained in this document has been compiled by Agriwatch from sources believed to be reliable, such as NHB, Agmarknet, etc. and directly from traders in mandis. However, users of this data are requested to use the information with due caution and crosscheck with other sources. This document is not, and should not be construed as an offer to sell or buy any commodities. This document may not be reproduced, distributed or published without the express consent of SFAC



