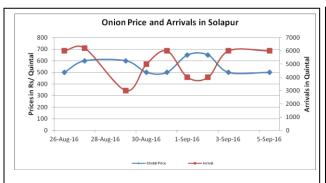
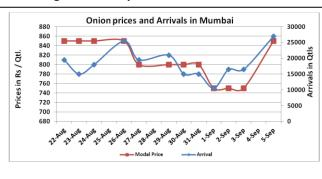
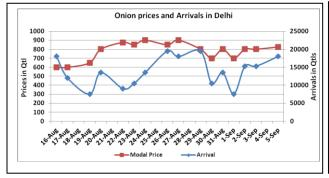
Onion Fundamentals:

- In Delhi, maximum onion is arriving in market from Rajasthan, M.P and smaller quantity from Maharashtra and Gujarat.
- In A.P, as on 31st August approximately 24464 ha compared to last year 24278 ha during same period. Total kharif area sown in 2015 is 31670 ha.
- In Maharashtra, kharif area is estimated to be lower than last year because of current prevailing lower prices of onion which led farmers to sow lesser crop.
- In Maharashtra, kharif onion crop has mainly declined in Ahmednagar, Aurangabad, Osmanabad and Beed.

Onion wholesale Prices & Arrivals in Producing & Consumption Centers









(Source: AGRIWATCH)

Note: The above graph is made on data collected by Agriwatch through private sources because Agmarknet data are not consistent and lots of gaps in reporting.

Onion Prices & Arrivals in Major Mandis as on 5. Sep. 2016

Mandis	Lasalgaon	Pimpalgaon	Niphad	Pune	Indore	Delhi	Bangalore	
Price (Rs/Qtl)	Closed	Closed	Closed	500-800	200-700	500-1150	Closed	
Arrivals (Qtl)	Closed	Closed	Closed	19500	20000	18000	Closed	

Onion Prices & Arrivals in Major Mandis as on 3.Sep.2016

Mandis	Lasalgaon	Pimpalgaon	Niphad	Pune	Indore	Delhi	Bangalore
Price (Rs/Qtl)	Closed	Closed	300-575	Closed	200-700	500-1100	500-1300
Arrivals (Qtl)	Closed	Closed	7500	Closed	25000	15300	26000

(Source: AGRIWATCH)





Market Intelligence System

Daily Onion Report

6 Sep. 2016

Wholesale and Retail Prices in Major Markets:

Prices in	Wholesale Prices									Consumer Affairs	
Rs/Quintal	05.Sep.2016#			03.Sep.2016#			Agmarknet 03.Sep.2016*			05.Sep.2016	
Market	Min. Price	Max. Price	Modal Price	Min. Price	Max. Price	Modal Price	Min. Price	Max. Price	Modal Price	Wholesale Price	Retail Price
Delhi	500	1150	825	500	1100	800	350	1200	707	700	2100
Lasalgaon	Closed	Closed	Closed	Closed	Closed	Closed	200	759	610	-	1
Pimpalgaon	Closed	Closed	Closed	Closed	Closed	Closed	200	769	571	-	1
Pune	500	800	650	Closed	Closed	Closed	-	-	-	-	-
Mumbai	700	1000	850	600	900	750	400	650	550	NR	1800
Indore	200	700	450	200	700	450	100	625	375	700	900
Bangalore	Closed	Closed	Closed	500	1300	900	700	1200	950	NR	NR
Ahmednagar	200	800	500	200	1000	600	100	1075	800	-	-
Solapur	200	800	500	200	800	500	100	1100	500	-	-

(Source: #Agriwatch,*Agmarknet)

Onion Arrivals in Major Markets:

Arrivals in Qtls	Ahmedabad	Pune	Mumbai	Delhi	Indore	Bangalore	Ahmednagar	Solapur
05th Sep*	NR	19500	27000	18000	20000	Closed	40000	6000
03rd Sep*	3732	Closed	16500	15300	25000	26000	30000	6000
03rd Sep#	3732	-	9300	8784	7320	30840	15780	7540

(Source: *Agriwatch, # Agmarknet)

Disclaimer

The information contained in this document has been compiled by Agriwatch from sources believed to be reliable, such as NHB, Agmarknet, etc. and directly from traders in mandis. However, users of this data are requested to use the information with due caution and crosscheck with other sources. This document is not, and should not be construed as an offer to sell or buy any commodities. This document may not be reproduced, distributed or published without the express consent of SFAC



