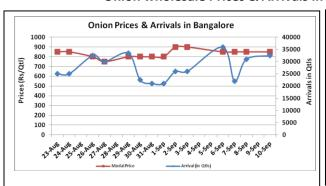
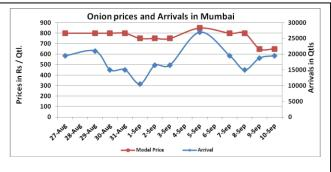
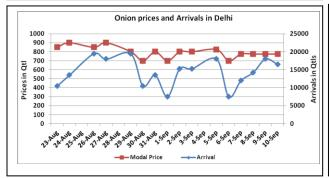
Onion Fundamentals:

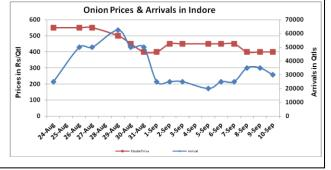
- In Delhi, maximum onion is arriving in market from Rajasthan, M.P and smaller quantity from Maharashtra and Gujarat.
- In A.P, Kurnool alone contributes approximately 75% of the total sown area. So far 20790 ha of area is sown compared to 20648 ha of area in corresponding period of 2015.
- In Maharashtra, kharif area is estimated to be lower than last year because of current prevailing lower prices of onion which led farmers to sow lesser crop.
- Rainfall is comparatively higher than previous year during same time in major kharif producing districts which justifies higher kharif area in major producing districts.

Onion wholesale Prices & Arrivals in Producing & Consumption Centers









(Source: AGRIWATCH)

Note: The above graph is made on data collected by Agriwatch through private sources because Agmarknet data are not consistent and lots of gaps in reporting.

Onion Prices & Arrivals in Major Mandis as on 10. Sep. 2016

Mandis	Lasalgaon	Pimpalgaon	Niphad	Pune	Indore	Delhi	Bangalore
Price (Rs/Qtl)	Closed	Closed	Closed	Closed	200-600	400-1100	500-1200
Arrivals (Qtl)	Closed	Closed	Closed	Closed	30000	16500	32500

Onion Prices & Arrivals in Major Mandis as on 9.Sep.2016

Mandis	Lasalgaon	Pimpalgaon	Niphad	Pune	Indore	Delhi	Bangalore
Price (Rs/Qtl)	200-500	300-620	Closed	400-900	200-600	400-1100	Closed
Arrivals (Qtl)	16250	10000	Closed	22500	35000	18000	Closed

(Source: AGRIWATCH)





Market Intelligence System

Daily Onion Report

13 Sep. 2016

Wholesale and Retail Prices in Major Markets:

Prices in	Wholesale Prices									Consumer Affairs	
Rs/Quintal	10.Sep.2016#			09.Sep.2016#			Agmarknet 09.Sep.2016*			09.Sep.2016	
Market	Min. Price	Max. Price	Modal Price	Min. Price	Max. Price	Modal Price	Min. Price	Max. Price	Modal Price	Wholesale Price	Retail Price
Delhi	400	1100	775	400	1100	775	350	1125	675	750	2200
Lasalgaon	Closed	Closed	Closed	200	500	350	100	641	425	-	1
Pimpalgaon	Closed	Closed	Closed	300	620	525	200	718	401	-	1
Pune	Closed	Closed	Closed	400	900	650	NR	NR	NR	-	1
Mumbai	500	800	650	500	800	650	400	650	600	650	1600
Indore	200	600	400	200	600	400	NR	NR	NR	700	900
Bangalore	500	1200	850	Closed	Closed	Closed	NR	NR	NR	1000	1400
Ahmednagar	100	850	475	100	700	400	NR	NR	NR	-	-
Solapur	200	1050	625	200	1100	650	100	1200	500	-	-

(Source: #Agriwatch,*Agmarknet)

Onion Arrivals in Major Markets:

Arrivals in Qtls	Ahmedabad	Pune	Mumbai	Delhi	Indore	Bangalore	Ahmednagar	Solapur
10th Sep*	NR	Closed	19500	16500	30000	32500	40000	5000
09th Sep*	8861	22500	18750	18000	35000	Closed	60000	6000
09th Sep #	-	-	10800	12058	1	-	1	6920

(Source: *Agriwatch, # Agmarknet)

Disclaimer

The information contained in this document has been compiled by Agriwatch from sources believed to be reliable, such as NHB, Agmarknet, etc. and directly from traders in mandis. However, users of this data are requested to use the information with due caution and crosscheck with other sources. This document is not, and should not be construed as an offer to sell or buy any commodities. This document may not be reproduced, distributed or published without the express consent of SFAC



