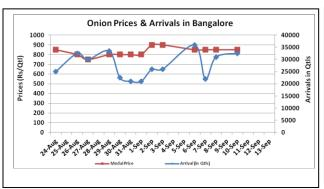
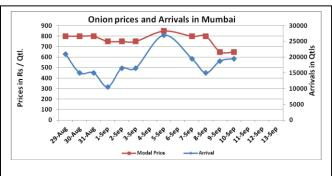
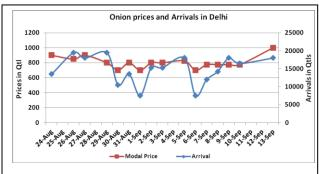
Onion Fundamentals:

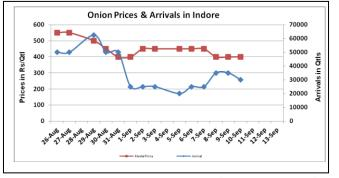
- Most of the markets reported closed on Tuesday on the occasion of Eid festival.
- In A.P, as on 31.8.2016 normal sown area is 22298 hectares of the 28003 ha targeted area. So far 24464 ha of area has been sown compared to 24278ha in corresponding period of 2015.
- In Karnataka, as on 29.8.2016 so far approximately 100881 hectares of kharif area has been sown compared to 94791.9 hectares of area in corresponding period of 2015.
- In Maharashtra, kharif area is estimated to be lower than last year because of current prevailing lower prices of onion which led farmers to sow lesser crop. Kharif onion crop area has mainly declined in Ahmednagar, Aurangabad, Osmanabad and Beed.
- Across the country prices of onion are expected to trade range bound only because of higher onion stocks available in market because of higher Rabi production this year.

Onion wholesale Prices & Arrivals in Producing & Consumption Centers









(Source: AGRIWATCH)

Note: The above graph is made on data collected by Agriwatch through private sources because Agmarknet data are not consistent and lots of gaps in reporting.

Onion Prices & Arrivals in Major Mandis as on 13.Sep.2016

Mandis	Lasalgaon	Pimpalgaon	Niphad	Pune	Indore	Delhi	Bangalore
Price (Rs/Qtl)	Closed	Closed	Closed	200-800	Closed	400-1000	Closed
Arrivals (Qtl)	Closed	Closed	Closed	26250	Closed	14400	Closed

Onion Prices & Arrivals in Major Mandis as on 10.Sep.2016

Mandis	Lasalgaon	Pimpalgaon	Niphad	Pune	Indore	Delhi	Bangalore
Price (Rs/Qtl)	Closed	Closed	Closed	Closed	200-600	400-1100	500-1200
Arrivals (Qtl)	Closed	Closed	Closed	Closed	30000	16500	32500

(Source: AGRIWATCH)





Wholesale and Retail Prices in Major Markets:

Wholesale and Retail Frices in Major Markets.												
Prices in	Wholesale Prices										Consumer Affairs	
Rs/Quintal	13.Sep.2016#			10.Sep.2016#			Agmarknet 10.Sep.2016*			13.Sep.2016		
Market	Min. Price	Max. Price	Modal Price	Min. Price	Max. Price	Modal Price	Min. Price	Max. Price	Modal Price	Wholesale Price	Retail Price	
Delhi	400	1000	700	400	1100	775	250	1050	661	700	2100	
Lasalgaon	Closed	Closed	Closed	Closed	Closed	Closed	NR	NR	NR	-	1	
Pimpalgaon	Closed	Closed	Closed	Closed	Closed	Closed	150	705	391	-	-	
Pune	200	800	500	Closed	Closed	Closed	NR	NR	NR	-	-	
Mumbai	Closed	Closed	Closed	500	800	650	NR	NR	NR	NR	1800	
Indore	Closed	Closed	Closed	200	600	400	NR	NR	NR	700	900	
Bangalore	Closed	Closed	Closed	500	1200	850	NR	NR	NR	NR	NR	
Ahmednagar	100	850	475	100	850	475	100	1000	775	-	-	
Solapur	Closed	Closed	Closed	200	1050	625	100	1100	500	-	-	

(Source: #Agriwatch, *Agmarknet)

Onion Arrivals in Major Markets:

Arrivals in Qtls	Ahmedabad	Pune	Mumbai	Delhi	Indore	Bangalore	Ahmednagar	Solapur
13th Sep*	Closed	26250	Closed	14400	Closed	Closed	40000	Closed
10th Sep*	NR	Closed	19500	16500	30000	32500	40000	5000
10th Sep #	8777	-	-	15503	-	-	20890	9690

(Source: *Agriwatch, # Agmarknet)

Disclaimer

The information contained in this document has been compiled by Agriwatch from sources believed to be reliable, such as NHB, Agmarknet, etc. and directly from traders in mandis. However, users of this data are requested to use the information with due caution and crosscheck with other sources. This document is not, and should not be construed as an offer to sell or buy any commodities. This document may not be reproduced, distributed or published without the express consent of SFAC



