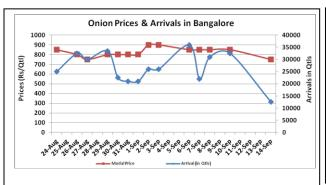
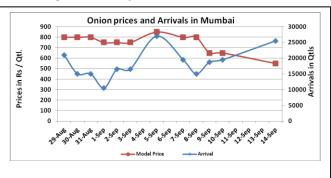
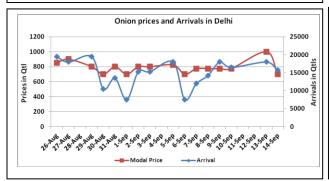
Onion Fundamentals:

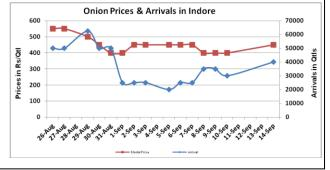
- In Delhi, maximum onion is arriving in market from Rajasthan, M.P and smaller quantity from Maharashtra and Gujarat.
- In Maharashtra, kharif area is estimated to be lower than last year because of current prevailing lower prices of onion which led farmers to sow lesser crop. Kharif onion crop area has mainly declined in Ahmednagar, Aurangabad, Osmanabad and Beed.
- In A.P, as on 31.8.2016 normal sown area is 22298 hectares of the 28003 ha targeted area. So far 24464 ha of area has been sown compared to 24278ha in corresponding period of 2015.
- In Karnataka, as on 29.8.2016 so far approximately 100881 hectares of kharif area has been sown compared to 94791.9 hectares of area in corresponding period of 2015.
- Across the country prices of onion are expected to trade range bound only because of higher onion stocks available in market because of higher Rabi production this year.

Onion wholesale Prices & Arrivals in Producing & Consumption Centers









(Source: AGRIWATCH)

Note: The above graph is made on data collected by Agriwatch through private sources because Agmarknet data are not consistent and lots of gaps in reporting.

Onion Prices & Arrivals in Major Mandis as on 14.Sep.2016

Mandis	Lasalgaon	Pimpalgaon	Niphad	Pune	Indore	Delhi	Bangalore
Price (Rs/Qtl)	100-400	475-700	200-550	200-800	200-700	400-1000	500-1000
Arrivals (Qtl)	16250	10000	5625	15000	40000	15750	12500

Onion Prices & Arrivals in Major Mandis as on 13.Sep.2016

Mandis	Lasalgaon	Pimpalgaon	Niphad	Pune	Indore	Delhi	Bangalore
Price (Rs/Qtl)	Closed	Closed	Closed	200-800	Closed	400-1000	Closed
Arrivals (Qtl)	Closed	Closed	Closed	26250	Closed	14400	Closed

(Source: AGRIWATCH)





Market Intelligence System

Daily Onion Report

15 Sep. 2016

Wholesale and Retail Prices in Major Markets:

Prices in	Wholesale Prices									Consumer Affairs	
Rs/Quintal	14.Sep.2016#			13.Sep.2016#			Agmarknet 13.Sep.2016*			14.Sep.2016	
Market	Min. Price	Max. Price	Modal Price	Min. Price	Max. Price	Modal Price	Min. Price	Max. Price	Modal Price	Wholesale Price	Retail Price
Delhi	400	1000	700	400	1000	700	NR	NR	NR	650	2100
Lasalgaon	100	400	250	Closed	Closed	Closed	100	667	425	-	-
Pimpalgaon	475	700	525	Closed	Closed	Closed	151	665	371	-	-
Pune	200	800	500	200	800	500	400	800	700	-	-
Mumbai	400	700	550	Closed	Closed	Closed	NR	NR	NR	600	1800
Indore	200	700	450	Closed	Closed	Closed	NR	NR	NR	700	900
Bangalore	500	1000	750	Closed	Closed	Closed	NR	NR	NR	900	1200
Ahmednagar	100	850	475	100	850	475	NR	NR	NR	-	-
Solapur	Closed	Closed	Closed	Closed	Closed	Closed	NR	NR	NR	-	-

(Source: #Agriwatch,*Agmarknet)

Onion Arrivals in Major Markets:

Arrivals in Qtls	Ahmedabad	Pune	Mumbai	Delhi	Indore	Bangalore	Ahmednagar	Solapur
14th Sep*	11587	15000	25500	15750	40000	12500	40000	Closed
13th Sep*	Closed	26250	Closed	14400	Closed	Closed	40000	Closed
13th Sep #	-	6170	-	-	-	-	-	-

(Source: *Agriwatch, # Agmarknet)

Disclaimer

The information contained in this document has been compiled by Agriwatch from sources believed to be reliable, such as NHB, Agmarknet, etc. and directly from traders in mandis. However, users of this data are requested to use the information with due caution and crosscheck with other sources. This document is not, and should not be construed as an offer to sell or buy any commodities. This document may not be reproduced, distributed or published without the express consent of SFAC



