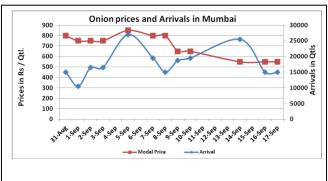
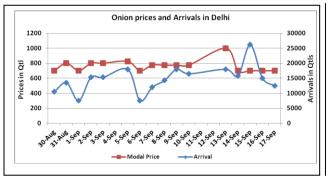
Onion Fundamentals:

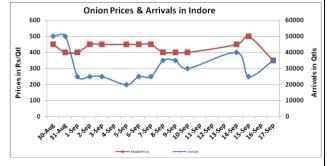
- In Kharif season, Karnataka, A.P and Maharashtra are a major producing district which contributes approximately 80% of total kharif Area. In Karnataka and A.P, so far Kharif sowing area is higher than last year and expected to be higher this year because of favorable weather conditions.
- In Maharashtra, kharif area is estimated to be lower than last year because of current prevailing lower prices of onion which led farmers to sow lesser crop.
- In Maharashtra, kharif onion crop has mainly declined in Ahmednagar, Aurangabad, Osmanabad and Beed.
- In M.P, total Rabi storage was estimated to be 16.51 lakh tons compared to 12.40 lakh tons in corresponding period of 2015.

Onion wholesale Prices & Arrivals in Producing & Consumption Centers









(Source: AGRIWATCH)

Note: The above graph is made on data collected by Agriwatch through private sources because Agmarknet data are not consistent and lots of gaps in reporting.

Onion Prices & Arrivals in Major Mandis as on 17. Sep. 2016

Mandis	Lasalgaon	Pimpalgaon	Niphad	Pune	Indore	Delhi	Bangalore
Price (Rs/Qtl)	Closed	Closed	100-475	Closed	200-500	400-900	500-1000
Arrivals (Qtl)	Closed	Closed	4250	Closed	35000	12450	40000

Onion Prices & Arrivals in Major Mandis as on 16.Sep.2016

Mandis	Lasalgaon	Pimpalgaon	Niphad	Pune	Indore	Delhi	Bangalore			
Price (Rs/Qtl)	200-500	450-600	Closed	Closed	Closed	400-900	500-1000			
Arrivals (Qtl)	18750	10000	Closed	Closed	Closed	15000	32500			

(Source: AGRIWATCH)





Market Intelligence System

Daily Onion Report

19 Sep. 2016

Wholesale and Retail Prices in Major Markets:

Prices in	Wholesale Prices									Consumer Affairs	
Rs/Quintal	17.Sep.2016#			16.Sep.2016#			Agmarknet 16.Sep.2016*			16.Sep.2016	
Market	Min. Price	Max. Price	Modal Price	Min. Price	Max. Price	Modal Price	Min. Price	Max. Price	Modal Price	Wholesale Price	Retail Price
Delhi	400	900	700	400	900	700	200	1250	638	650	2100
Lasalgaon	Closed	Closed	Closed	200	500	450	100	623	425	-	-
Pimpalgaon	Closed	Closed	Closed	450	600	525	170	713	390	-	-
Pune	Closed	Closed	Closed	Closed	Closed	Closed	NR	NR	NR	-	-
Mumbai	500	600	550	500	600	550	400	550	500	NR	1800
Indore	200	500	350	Closed	Closed	Closed	NR	NR	NR	700	900
Bangalore	500	1000	750	500	1000	750	700	1000	850	900	1200
Ahmednagar	100	750	425	Closed	Closed	Closed	NR	NR	NR	-	-
Solapur	200	1000	600	200	1000	600	100	1000	400	-	-

(Source: #Agriwatch,*Agmarknet)

Onion Arrivals in Major Markets:

Arrivals in Qtls	Ahmedabad	Pune	Mumbai	Delhi	Indore	Bangalore	Ahmednagar	Solapur
17th Sep*	NR	Closed	15000	12450	35000	40000	40000	5000
16th Sep*	5564	Closed	15000	15000	Closed	32500	Closed	8000
16th Sep #	-	-	8400	8616	-	32860	-	7080

(Source: *Agriwatch, # Agmarknet)

Disclaimer

The information contained in this document has been compiled by Agriwatch from sources believed to be reliable, such as NHB, Agmarknet, etc. and directly from traders in mandis. However, users of this data are requested to use the information with due caution and crosscheck with other sources. This document is not, and should not be construed as an offer to sell or buy any commodities. This document may not be reproduced, distributed or published without the express consent of SFAC



