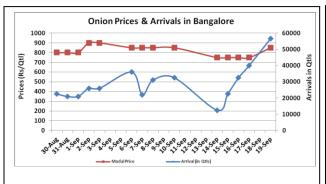
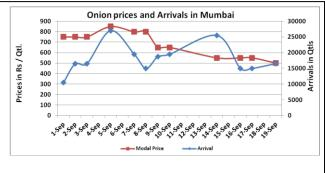
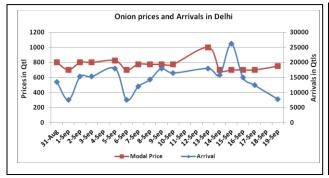
#### **Onion Fundamentals:**

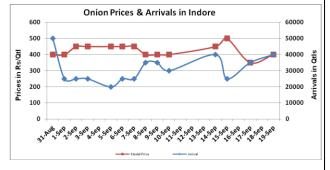
- In M.P, onion prices are trading near Rs 425/ quintal compared to Rs 2700/ quintal in corresponding period of
- In Karnataka as on 13.9.2016, so far approximately 129876 ha of area is sown compared to 121857 ha in corresponding period of 2015 during same season.
- In A.P as on 14.9.2016, approximately 25456 ha of area is sown compared to 27753 ha in corresponding period of 2015 during same season.
- In Maharashtra, kharif area is estimated to be lower than last year because of current prevailing lower prices of onion which led farmers to sow lesser crop.
- In Maharashtra, kharif onion crop has mainly declined in Ahmednagar, Aurangabad, Osmanabad and Beed.

# Onion wholesale Prices & Arrivals in Producing & Consumption Centers









(Source: AGRIWATCH)

Note: The above graph is made on data collected by Agriwatch through private sources because Agmarknet data are not consistent and lots of gaps in reporting.

## Onion Prices & Arrivals in Major Mandis as on 19. Sep. 2016

Mandis	Lasalgaon	Pimpalgaon	Niphad	Pune	Indore	Delhi	Bangalore
Price (Rs/Qtl)	200-500	450-750	100-500	300-900	300-500	400-1000	500-1200
Arrivals (Qtl)	8750	12500	5000	7500	40000	7800	56500

#### Onion Prices & Arrivals in Major Mandis as on 17.Sep.2016

Mandis	Lasalgaon	Pimpalgaon	Niphad	Pune	Indore	Delhi	Bangalore
Price (Rs/Qtl)	Closed	Closed	100-475	Closed	200-500	400-900	500-1000
Arrivals (Qtl)	Closed	Closed	4250	Closed	35000	12450	40000

(Source: AGRIWATCH)





### Wholesale and Retail Prices in Major Markets:

Prices in	Wholesale Prices									Consumer Affairs	
Rs/Quintal	19.Sep.2016#			17.Sep.2016#			Agmarknet 17.Sep.2016*			19.Sep.2016	
Market	Min. Price	Max. Price	Modal Price	Min. Price	Max. Price	Modal Price	Min. Price	Max. Price	Modal Price	Wholesale Price	Retail Price
Delhi	400	1000	750	400	900	700	200	1000	606	650	2100
Lasalgaon	200	500	400	Closed	Closed	Closed	100	551	425	-	-
Pimpalgaon	450	750	500	Closed	Closed	Closed	151	717	391	-	1
Pune	300	900	600	Closed	Closed	Closed	NR	NR	NR	-	-
Mumbai	400	600	500	500	600	550	400	550	500	NR	1800
Indore	300	500	400	200	500	450	NR	NR	NR	700	900
Bangalore	500	1200	850	500	1000	750	700	1000	850	900	1200
Ahmednagar	100	700	400	100	750	425	100	1000	750	-	-
Solapur	200	1200	700	200	1000	600	100	1200	450	-	-

(Source: #Agriwatch,\*Agmarknet)

#### **Onion Arrivals in Major Markets:**

Arrivals in Qtls	Ahmedabad	Pune	Mumbai	Delhi	Indore	Bangalore	Ahmednagar	Solapur
19th Sep*	6225	7500	16500	7800	40000	56500	40000	8000
17th Sep*	NR	Closed	15000	12450	35000	40000	40000	5000
17th Sep #	NR	NR	8400	9999	NR	40250	14900	8620

(Source: \*Agriwatch, # Agmarknet)

#### Disclaimer

The information contained in this document has been compiled by Agriwatch from sources believed to be reliable, such as NHB, Agmarknet, etc. and directly from traders in mandis. However, users of this data are requested to use the information with due caution and crosscheck with other sources. This document is not, and should not be construed as an offer to sell or buy any commodities. This document may not be reproduced, distributed or published without the express consent of SFAC



