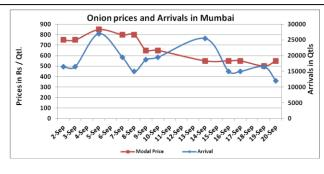
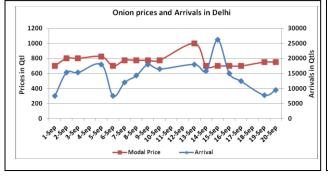
Onion Fundamentals:

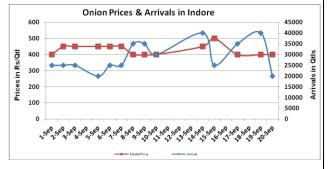
- In M.P, onion prices are trading near Rs 425/ quintal compared to Rs 2700/ quintal in corresponding period of
- In Karnataka as on 13.9.2016, so far approximately 129876 ha of area is sown compared to 121857 ha in corresponding period of 2015 during same season.
- In A.P as on 14.9.2016, approximately 25456 ha of area is sown compared to 27753 ha in corresponding period of 2015 during same season.
- In Maharashtra, kharif area is estimated to be lower than last year because of current prevailing lower prices of onion which led farmers to sow lesser crop.
- In Maharashtra, kharif onion crop has mainly declined in Ahmednagar, Aurangabad, Osmanabad and Beed.

Onion wholesale Prices & Arrivals in Producing & Consumption Centers









(Source: AGRIWATCH)

Note: The above graph is made on data collected by Agriwatch through private sources because Agmarknet data are not consistent and lots of gaps in reporting.

Onion Prices & Arrivals in Major Mandis as on 20.Sep.2016

Mandis	Lasalgaon	Pimpalgaon	Niphad	Pune	Indore	Delhi	Bangalore	
Price (Rs/Qtl)	300-550	450-550	100-375	300-800	200-500	400-900	500-1200	
Arrivals (Qtl)	rivals (Qtl) 8750 1		5000	8700	20000	9450	45000	

Onion Prices & Arrivals in Major Mandis as on 19.Sep.2016

Mandis	Lasalgaon	Pimpalgaon	Niphad	Pune	Indore	Delhi	Bangalore	
Price (Rs/Qtl)	200-500	450-750	100-500	300-900	300-500	400-1000	500-1200	
Arrivals (Qtl)	vals (QtI) 8750		5000	7500	40000	7800	56500	

(Source: AGRIWATCH)





Market Intelligence System

Daily Onion Report

21 Sep. 2016

Wholesale and Retail Prices in Major Markets:

Prices in	Wholesale Prices									Consumer Affairs	
Rs/Quintal	20.Sep.2016#			19.Sep.2016#			Agmarknet 19.Sep.2016*			20.Sep.2016	
Market	Min. Price	Max. Price	Modal Price	Min. Price	Max. Price	Modal Price	Min. Price	Max. Price	Modal Price	Wholesale Price	Retail Price
Delhi	400	900	750	400	1000	750	200	1000	603	650	2100
Lasalgaon	300	550	425	200	500	400	NR	NR	NR	-	1
Pimpalgaon	450	550	450	450	750	500	100	678	385	-	1
Pune	300	800	550	300	900	600	400	800	700	-	-
Mumbai	400	700	550	400	600	500	450	550	500	NR	1800
Indore	200	500	350	300	500	400	NR	NR	NR	700	900
Bangalore	500	1200	850	500	1200	850	700	1100	900	900	1200
Ahmednagar	100	700	400	100	700	400	100	900	650	-	-
Solapur	300	1000	650	200	1200	700	100	1000	450	-	-

(Source: #Agriwatch,*Agmarknet)

Onion Arrivals in Major Markets:

	Arrivals in Qtls	Ahmedabad Pune		Mumbai	Delhi	Indore	Bangalore	Ahmednagar	Solapur	
	20 th Sep*	8144	8700	12000	9450	20000	45000	40000	10000	
	19 th Sep*	6225	7500	16500	7800	40000	56500	40000	8000	
	19th Sep #	NR	9230	8700	3805	NR	57920	20880	9800	

(Source: *Agriwatch, # Agmarknet)

Disclaimer

The information contained in this document has been compiled by Agriwatch from sources believed to be reliable, such as NHB, Agmarknet, etc. and directly from traders in mandis. However, users of this data are requested to use the information with due caution and crosscheck with other sources. This document is not, and should not be construed as an offer to sell or buy any commodities. This document may not be reproduced, distributed or published without the express consent of SFAC



