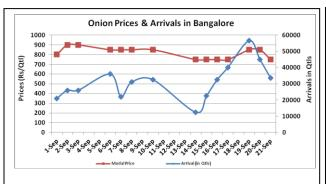
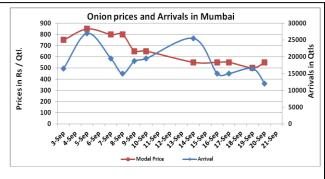
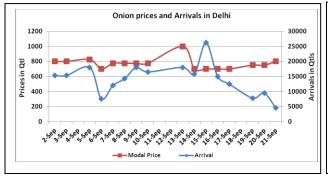
#### **Onion Fundamentals:**

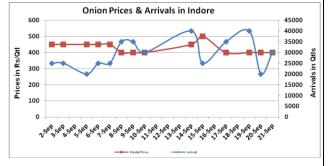
- In M.P, onion prices are trading near Rs 425/ quintal compared to Rs 2700/ quintal in corresponding period of 2015.
- In Karnataka as on 13.9.2016, so far approximately 129876 ha of area is sown compared to 121857 ha in corresponding period of 2015 during same season.
- In A.P as on 14.9.2016, approximately 25456 ha of area is sown compared to 27753 ha in corresponding period of 2015 during same season.
- In Maharashtra, kharif area is estimated to be lower than last year because of current prevailing lower prices of onion which led farmers to sow lesser crop.
- In Maharashtra, kharif onion crop has mainly declined in Ahmednagar, Aurangabad, Osmanabad and Beed.

### Onion wholesale Prices & Arrivals in Producing & Consumption Centers









(Source: AGRIWATCH)

Note: The above graph is made on data collected by Agriwatch through private sources because Agmarknet data are not consistent and lots of gaps in reporting.

### Onion Prices & Arrivals in Major Mandis as on 21.Sep.2016

Mandis	Lasalgaon	Pimpalgaon	Niphad	Pune	Indore	Delhi	Bangalore
Price (Rs/Qtl)	300-600	300-500	100-360	300-800	200-500	400-900	500-1000
Arrivals (Qtl)	10000	25000	3750	9750	30000	4500	33500

### Onion Prices & Arrivals in Major Mandis as on 20.Sep.2016

Mandis	Lasalgaon	Pimpalgaon	Niphad	Pune	Indore	Delhi	Bangalore	
Price (Rs/Qtl)	300-550	450-550	100-375	300-800	200-500	400-900	500-1200	
Arrivals (Qtl)	8750	17500	5000	8700	20000	9450	45000	

(Source: AGRIWATCH)





# **Market Intelligence System**

# **Daily Onion Report**

22 Sep. 2016

# Wholesale and Retail Prices in Major Markets:

Prices in Rs/Quintal	Wholesale Prices										Consumer Affairs	
	21.Sep.2016#			20.Sep.2016#			Agmarknet 20.Sep.2016*			21.Sep.2016		
Market	Min. Price	Max. Price	Modal Price	Min. Price	Max. Price	Modal Price	Min. Price	Max. Price	Modal Price	Wholesale Price	Retail Price	
Delhi	400	900	800	400	900	750	250	1125	619	625	2100	
Lasalgaon	300	600	450	300	550	425	NR	NR	NR	-	1	
Pimpalgaon	300	500	450	450	550	450	151	650	350	-	1	
Pune	300	800	550	300	800	550	300	750	700	-	-	
Mumbai	Closed	Closed	Closed	400	700	550	500	700	600	600	1900	
Indore	200	500	400	200	500	450	NR	NR	NR	700	900	
Bangalore	500	1000	750	500	1200	850	700	1000	850	800	1200	
Ahmednagar	100	700	400	100	700	400	NR	NR	NR	-	-	
Solapur	200	1000	600	300	1000	650	100	1200	450	-	-	

(Source: #Agriwatch,\*Agmarknet)

# **Onion Arrivals in Major Markets:**

Arrivals in Qtls	Ahmedabad	Pune	Mumbai	Delhi	Indore	Bangalore	Ahmednagar	Solapur
21 th Sep*	5289	9750	Closed	4500	30000	33500	40000	10000
20 th Sep*	8144	8700	12000	9450	20000	45000	40000	10000
20 th Sep #	NR	10020	7450	7876	NR	44500	NR	9910

(Source: \*Agriwatch, # Agmarknet)

#### Disclaimer

The information contained in this document has been compiled by Agriwatch from sources believed to be reliable, such as NHB, Agmarknet, etc. and directly from traders in mandis. However, users of this data are requested to use the information with due caution and crosscheck with other sources. This document is not, and should not be construed as an offer to sell or buy any commodities. This document may not be reproduced, distributed or published without the express consent of SFAC



