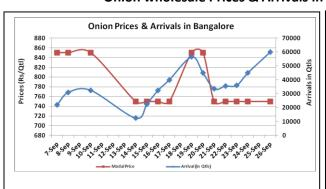
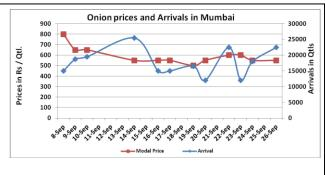
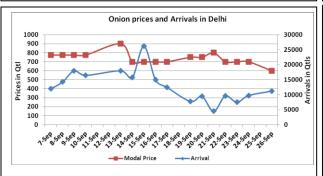
Onion Fundamentals:

- In Delhi, modal onion prices are trading near Rs 745/ quintal compared to Rs 4100/ quintal in corresponding period of 2015.
- In Karnataka as on 13.9.2016, so far approximately 129876 ha of area is sown compared to 121857 ha in corresponding period of 2015 during same season.
- In A.P as on 21.9.2016, approximately 27671 ha of area is sown compared to 27753 ha in corresponding period of 2015 during same season.
- In Kurnool approximately 27671 ha of area is sown compared to 27753 ha in corresponding year of 2015.

Onion wholesale Prices & Arrivals in Producing & Consumption Centers









(Source: AGRIWATCH)

Note: The above graph is made on data collected by Agriwatch through private sources because Agmarknet data are not consistent and lots of gaps in reporting.

Onion Prices & Arrivals in Major Mandis as on 26.Sep.2016

	Mandis	Lasalgaon	Pimpalgaon	Niphad	Pune	Indore	Delhi	Bangalore
Price (Rs/Qtl)		200-400	200-600	150-550	500-750	200-700	300-1000	500-1000
Ar	rrivals (Qtl)	13750	13750	10000	10500	17500	11250	60000

Onion Prices & Arrivals in Major Mandis as on 24.Sep.2016

Mandis	Lasalgaon	Pimpalgaon	Niphad	Pune	Indore	Delhi	Bangalore	
Price (Rs/Qtl)	Closed	Closed	Closed	Closed	300-700	400-900	500-1000	
Arrivals (Qtl)	Closed	Closed	Closed	Closed	22500	9750	45000	

(Source: AGRIWATCH)





Market Intelligence System

Daily Onion Report

27 Sep. 2016

Wholesale and Retail Prices in Major Markets:

Prices in	Wholesale Prices									Consumer Affairs	
Rs/Quintal	26.Sep.2016#			24.Sep.2016#			Agmarknet 24.Sep.2016*			26.Sep.2016	
Market	Min. Price	Max. Price	Modal Price	Min. Price	Max. Price	Modal Price	Min. Price	Max. Price	Modal Price	Wholesale Price	Retail Price
Delhi	300	1000	600	400	900	700	250	1125	606	650	2100
Lasalgaon	200	400	400	Closed	Closed	Closed	250	1125	606	1	1
Pimpalgaon	200	600	400	Closed	Closed	Closed	NR	NR	NR	1	1
Pune	500	750	625	Closed	Closed	Closed	NR	NR	NR	-	1
Mumbai	100	700	400	400	700	550	NR	NR	NR	625	1700
Indore	200	700	450	300	700	500	NR	NR	NR	700	900
Bangalore	500	1000	750	500	1000	750	700	1100	900	NR	NR
Ahmednagar	100	800	450	100	800	450	100	900	650	-	1
Solapur	200	800	500	100	1000	550	100	1100	450	-	-

(Source: #Agriwatch,*Agmarknet)

Onion Arrivals in Major Markets:

Arrivals in Qtls	Ahmedabad	Pune	Mumbai	Delhi	Indore	Bangalore	Ahmednagar	Solapur
26 th Sep*	8310	10500	22500	11250	17500	60000	25000	10000
24 th Sep*	6904	Closed	18000	9750	22500	45000	30000	9000
24 th Sep #	6904	NR	NR	10275	NR	46760	19160	8480

(Source: *Agriwatch, # Agmarknet)

Disclaimer

The information contained in this document has been compiled by Agriwatch from sources believed to be reliable, such as NHB, Agmarknet, etc. and directly from traders in mandis. However, users of this data are requested to use the information with due caution and crosscheck with other sources. This document is not, and should not be construed as an offer to sell or buy any commodities. This document may not be reproduced, distributed or published without the express consent of SFAC



