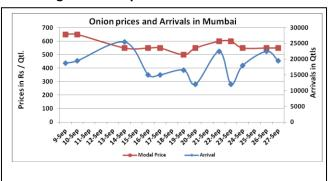
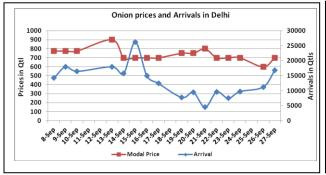
Onion Fundamentals:

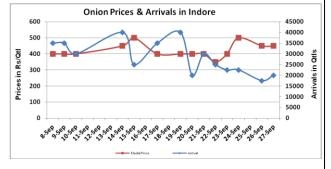
- In Delhi, modal onion prices are trading near Rs 745/ quintal compared to Rs 4100/ quintal in corresponding period of 2015.
- In Karnataka as on 19.9.2016, so far approximately 130249 ha of area is sown compared to 124735 ha in corresponding period of 2015 during same season.
- In Karnataka, Dhardwad, Gadag and Chitradurga are the major onion producing districts.
- In A.P as on 21.9.2016, approximately 27671 ha of area is sown compared to 27753 ha in corresponding period of 2015 during same season.
- In Kurnool approximately 27671 ha of area is sown compared to 27753 ha in corresponding year of 2015.

Onion wholesale Prices & Arrivals in Producing & Consumption Centers









(Source: AGRIWATCH)

Note: The above graph is made on data collected by Agriwatch through private sources because Agmarknet data are not consistent and lots of gaps in reporting.

Onion Prices & Arrivals in Major Mandis as on 27. Sep. 2016

	Mandis	Lasalgaon	Pimpalgaon	Niphad	Pune	Indore	Delhi	Bangalore
	Price (Rs/Qtl)	200-500	200-650	200-400	500-750	200-700	400-1000	500-1000
ſ	Arrivals (Qtl)	11250	10000	3750	11250	20000	16800	75000

Onion Prices & Arrivals in Major Mandis as on 26.Sep.2016

- Omon i neco a	minimus in itiajo	1110011010 00 011 20						
Mandis	Lasalgaon	Pimpalgaon	Niphad	Pune	Indore	Delhi	Bangalore	
Price (Rs/Qtl)	200-400	200-600	150-550	500-750	200-700	300-1000	500-1000	
Arrivals (Qtl)	13750	13750	10000	10500	17500	11250	60000	

(Source: AGRIWATCH)





Market Intelligence System

Daily Onion Report

28 Sep. 2016

Wholesale and Retail Prices in Major Markets:

Prices in	Wholesale Prices									Consumer Affairs	
Rs/Quintal	27.Sep.2016#			26.Sep.2016#			Agmarknet 26.Sep.2016*			27.Sep.2016	
Market	Min. Price	Max. Price	Modal Price	Min. Price	Max. Price	Modal Price	Min. Price	Max. Price	Modal Price	Wholesale Price	Retail Price
Delhi	400	1000	700	300	1000	600	250	1250	647	650	2100
Lasalgaon	200	500	400	200	400	400	101	531	351	-	1
Pimpalgaon	200	650	400	200	600	400	151	635	315	-	1
Pune	500	750	625	500	750	625	300	700	600	-	1
Mumbai	400	700	550	100	700	400	NR	NR	NR	550	1600
Indore	200	700	450	200	700	450	125	800	500	700	900
Bangalore	500	1000	750	500	1000	750	700	1000	850	800	1200
Ahmednagar	100	800	450	100	800	450	100	900	650	-	-
Solapur	200	1000	600	200	800	500	100	1150	450	-	-

(Source: #Agriwatch,*Agmarknet)

Onion Arrivals in Major Markets:

Arrivals in Qtls	Ahmedabad	Pune	Mumbai	Delhi	Indore	Bangalore	Ahmednagar	Solapur
27 th Sep*	7565	11250	19500	16800	20000	75000	25000	9000
26 th Sep*	8310	10500	22500	11250	17500	60000	25000	10000
26 th Sep #	-	14640	-	5263	6042	59430	19380	6440

(Source: *Agriwatch, # Agmarknet)

Disclaimer

The information contained in this document has been compiled by Agriwatch from sources believed to be reliable, such as NHB, Agmarknet, etc. and directly from traders in mandis. However, users of this data are requested to use the information with due caution and crosscheck with other sources. This document is not, and should not be construed as an offer to sell or buy any commodities. This document may not be reproduced, distributed or published without the express consent of SFAC



