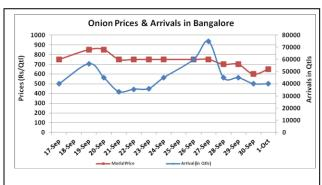
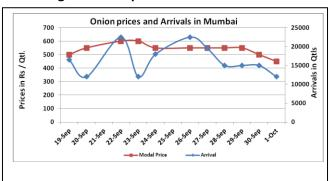
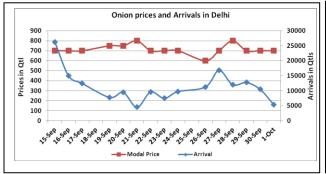
Onion Fundamentals:

- In A.P as on 28.9.2016, approximately 27704 ha of area is sown compared to 27753 ha in corresponding period of 2015 during same season.
- In Indore, onion arrivals has declined in last few days because of unavailability of labours as harvesting of Soybean crop is in full pace
- In Delhi, modal onion prices are trading near Rs 745/ quintal compared to Rs 4100/ quintal in corresponding period of 2015.
- In Karnataka, Dhardwad, Gadag and Chitradurga are the major onion producing districts.
- In Kurnool approximately 27671 ha of area is sown compared to 27753 ha in corresponding year of 2015.

Onion wholesale Prices & Arrivals in Producing & Consumption Centers









(Source: AGRIWATCH)

Note: The above graph is made on data collected by Agriwatch through private sources because Agmarknet data are not consistent and lots of gaps in reporting.

Onion Prices & Arrivals in Major Mandis as on 01.Oct.2016

Mandis	Lasalgaon	Pimpalgaon	Niphad	Pune	Indore	Delhi	Bangalore
Price (Rs/Qtl)	Closed	Closed	150-400	Closed	300-700	400-1000	400-900
Arrivals (Qtl)	Closed	Closed	1800	Closed	12500	5400	40000

Onion Prices & Arrivals in Major Mandis as on 30.Sep.2016

- Onion i neco a	, a made in itiajo	i iviaiiais as oii so						
Mandis	Lasalgaon	Pimpalgaon	Niphad	Pune	Indore	Delhi	Bangalore	
Price (Rs/Qtl)	Closed	Closed	Closed	200-700	300-700	400-1000	400-800	
Arrivals (Qtl)	Closed	Closed	Closed	22500	18500	10500	40000	

(Source: AGRIWATCH)





Market Intelligence System

Daily Onion Report

03 Oct. 2016

Wholesale and Retail Prices in Major Markets:

Prices in	Wholesale Prices									Consumer Affairs		
Rs/Quintal	01.Oct.2016#			30	30.Sep.2016#			Agmarknet 30.Sep.2016*			30.Sep.2016	
Market	Min. Price	Max. Price	Modal Price	Min. Price	Max. Price	Modal Price	Min. Price	Max. Price	Modal Price	Wholesale Price	Retail Price	
Delhi	400	1000	700	400	1000	700	175	1000	555	650	2100	
Lasalgaon	Closed	Closed	Closed	Closed	Closed	Closed	NR	NR	NR	-	-	
Pimpalgaon	Closed	Closed	Closed	Closed	Closed	Closed	NR	NR	NR	-	-	
Pune	Closed	Closed	Closed	200	700	450	300	700	600	-	-	
Mumbai	300	600	450	400	600	500	550	700	650	650	1600	
Indore	300	700	500	300	700	500	100	800	375	600	900	
Bangalore	400	900	650	400	800	600	NR	NR	NR	NR	NR	
Ahmednagar	100	800	450	100	800	450	NR	NR	NR	-	-	
Solapur	200	800	500	300	800	550	100	1100	450	-	-	

(Source: #Agriwatch,*Agmarknet)

Onion Arrivals in Major Markets:

	Arrivals in Qtls	Ahmedabad	edabad Pune N		Delhi	Indore	Bangalore	Ahmednagar	Solapur	
	01th Oct*	5518	Closed	12000	5400	12500	40000	8000	6000	
	30th Sep*	NR	22500	15000	10500	18500	40000	30000	5000	
	30th Sep #	-	8830	7300	6151	7925	-	-	5730	

(Source: *Agriwatch, # Agmarknet)

Disclaimer

The information contained in this document has been compiled by Agriwatch from sources believed to be reliable, such as NHB, Agmarknet, etc. and directly from traders in mandis. However, users of this data are requested to use the information with due caution and crosscheck with other sources. This document is not, and should not be construed as an offer to sell or buy any commodities. This document may not be reproduced, distributed or published without the express consent of SFAC



