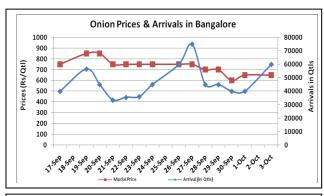
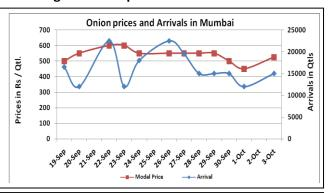
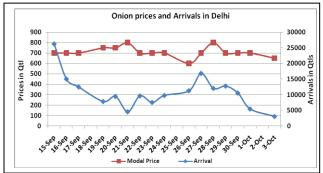
#### **Onion Fundamentals:**

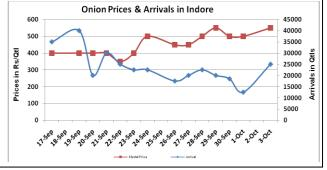
- Mixed sentiment witnessed in Onion major domestic market on Monday.
- In A.P as on 28.9.2016, approximately 27704 ha of area are sown compared to 27753 ha in corresponding period of 2015 during same season.
- In Indore, onion arrivals has declined in last few days because of unavailability of labours as harvesting of Soybean crop is in full pace
- In Delhi, modal onion prices are trading near Rs 745/ quintal compared to Rs 4100/ quintal in corresponding period of 2015.
- In Karnataka, Dhardwad, Gadag and Chitradurga are the major onion producing districts.
- In Kurnool approximately 27671 ha of area is sown compared to 27753 ha in corresponding year of 2015.

### Onion wholesale Prices & Arrivals in Producing & Consumption Centers









(Source: AGRIWATCH)

Note: The above graph is made on data collected by Agriwatch through private sources because Agmarknet data are not consistent and lots of gaps in reporting.

### Onion Prices & Arrivals in Major Mandis as on 03.Oct.2016

Mandis	Lasalgaon	Pimpalgaon	Niphad	Pune	Indore	Delhi	Bangalore
Price (Rs/Qtl)	200-400	350-450	100-500	100-700	300-800	400-800	400-900
Arrivals (Qtl)	5000	40000	4000	10500	25000	3000	60000

## Onion Prices & Arrivals in Major Mandis as on 01.Oct.2016

Mandis	Lasalgaon	Pimpalgaon	Niphad	Pune	Indore	Delhi	Bangalore	
Price (Rs/Qtl)	Closed	Closed	150-400	Closed	300-700	400-1000	400-900	
Arrivals (Qtl)	Closed	Closed	1800	Closed	12500	5400	40000	

(Source: AGRIWATCH)





# Wholesale and Retail Prices in Major Markets:

Prices in	Wholesale Prices									Consumer Affairs	
Rs/Quintal	03.Oct.2016#			01.Oct.2016#			Agmarknet 01.Oct.2016*			03.Oct.2016	
Market	Min. Price	Max. Price	Modal Price	Min. Price	Max. Price	Modal Price	Min. Price	Max. Price	Modal Price	Wholesale Price	Retail Price
Delhi	400	800	650	400	1000	700	200	1000	555	600	1900
Lasalgaon	200	400	350	Closed	Closed	Closed	100	534	350	-	1
Pimpalgaon	350	450	350	Closed	Closed	Closed	200	590	270	ı	1
Pune	100	700	400	Closed	Closed	Closed	NR	NR	NR	-	1
Mumbai	400	650	525	300	600	450	500	700	650	650	1500
Indore	300	800	550	300	700	500	200	700	375	600	800
Bangalore	400	900	650	400	900	650	700	950	825	1000	1200
Ahmednagar	100	900	500	100	800	450	50	925	600	-	-
Solapur	300	800	550	200	800	500	100	1200	500	-	-

(Source: #Agriwatch, \*Agmarknet)

# **Onion Arrivals in Major Markets:**

Arrivals in Qtls	Ahmedabad	Pune	Mumbai	Delhi	Indore	Bangalore	Ahmednagar	Solapur
03rd Oct*	6861	10500	15000	3000	25000	60000	7000	6000
01st Oct*	5518	Closed	12000	5400	12500	40000	8000	6000
01st Oct#	5518	NR	6900	4585	5450	89100	6340	8250

(Source: \*Agriwatch, # Agmarknet)

#### Disclaimer

The information contained in this document has been compiled by Agriwatch from sources believed to be reliable, such as NHB, Agmarknet, etc. and directly from traders in mandis. However, users of this data are requested to use the information with due caution and crosscheck with other sources. This document is not, and should not be construed as an offer to sell or buy any commodities. This document may not be reproduced, distributed or published without the express consent of SFAC



