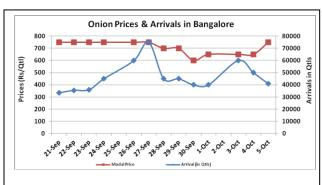
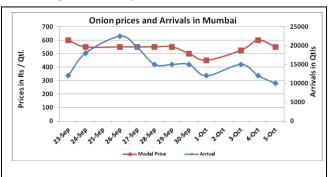
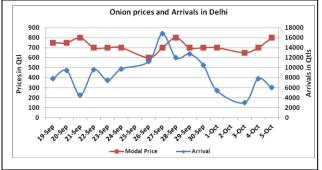
Onion Fundamentals:

- In A.P as on 28.9.2016, approximately 27704 ha of area are sown compared to 27753 ha in corresponding period of 2015 during same season.
- In Indore, onion arrivals has declined in last few days because of unavailability of labours as harvesting of Soybean crop is in full pace.
- In Delhi, onion arrivals has declined because of lower arrivals from Rajasthan and M.P due to rains which has abrupt the supply.
- In Bangalore fresh crop is arriving in market from Dhardwad, Gadag and Chitradurga is the major onion producing districts.

Onion wholesale Prices & Arrivals in Producing & Consumption Centers









(Source: AGRIWATCH)

Note: The above graph is made on data collected by Agriwatch through private sources because Agmarknet data are not consistent and lots of gaps in reporting.

Onion Prices & Arrivals in Major Mandis as on 05.Oct.2016

Mandis	Lasalgaon	Pimpalgaon	Niphad	Pune	Indore	Delhi	Bangalore	
Price (Rs/Qtl)	250-750	400-700	300-640	500-700	300-800	500-1000	500-1000	
Arrivals (Qtl)	10000	5625	3600	8250	22500	6000	41000	

Onion Prices & Arrivals in Major Mandis as on 04.Oct.2016

Mandis	Lasalgaon	Pimpalgaon	Niphad	Pune	Pune Indore		Bangalore			
Price (Rs/Qtl)	250-550	400-600	200-650	200-700	500-800	500-1000	400-900			
Arrivals (Qtl)	3000	40000	2000	7500	20000	7800	50000			

(Source: AGRIWATCH)





Market Intelligence System

Daily Onion Report

06 Oct. 2016

Wholesale and Retail Prices in Major Markets:

Prices in	Wholesale Prices									Consumer Affairs	
Rs/Quintal	05.Oct.2016#			04.Oct.2016#			Agmarknet 04.Oct.2016*			05.Oct.2016	
Market	Min. Price	Max. Price	Modal Price	Min. Price	Max. Price	Modal Price	Min. Price	Max. Price	Modal Price	Wholesale Price	Retail Price
Delhi	500	1000	800	500	1000	700	NR	NR	NR	600	1900
Lasalgaon	250	750	500	250	550	400	NR	NR	NR	-	-
Pimpalgaon	400	700	550	400	600	450	160	721	310	-	-
Pune	500	700	600	200	700	450	300	700	600	-	-
Mumbai	400	700	550	400	800	600	550	750	700	650	1500
Indore	300	800	550	500	800	650	NR	NR	NR	600	800
Bangalore	500	1000	750	400	900	650	700	1000	850	800	1200
Ahmednagar	100	900	500	100	900	500	NR	NR	NR	-	-
Solapur	200	800	500	200	800	500	100	1100	500	-	-

(Source: #Agriwatch,*Agmarknet)

Onion Arrivals in Major Markets:

Arrivals in Qtls	Ahmedabad	Pune	Mumbai	Delhi	Indore	Bangalore	Ahmednagar	Solapur
05 th Oct*	5333	8250	10000	6000	22500	41000	7000	5000
04 th Oct*	4689	7500	12000	7800	20000	50000	7000	5000
04 th Oct#	4689	7230	7600	NR	NR	51860	NR	10010

(Source: *Agriwatch, # Agmarknet)

Disclaimer

The information contained in this document has been compiled by Agriwatch from sources believed to be reliable, such as NHB, Agmarknet, etc. and directly from traders in mandis. However, users of this data are requested to use the information with due caution and crosscheck with other sources. This document is not, and should not be construed as an offer to sell or buy any commodities. This document may not be reproduced, distributed or published without the express consent of SFAC



