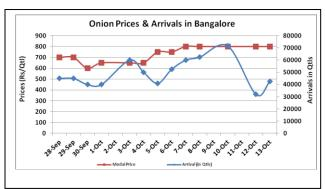
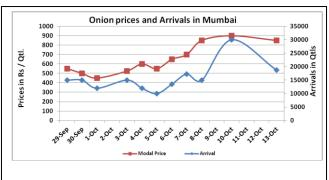
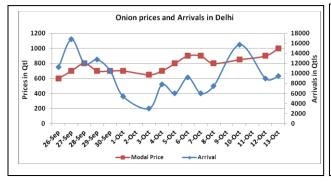
Onion Fundamentals:

- In Delhi, modal onion prices are trading near Rs 878/ quintal compared to Rs 3075/ quintal in corresponding period of 2015.
- In Bangalore, onion is arriving in market from local region and Maharashtra. Maximum onion is arriving in market from Dhardwad, Gadag and Chitradurga districts.
- In Maharashtra, arrivals have decreased because rains have disrupted the supply and early kharif crop is also reported damaged due to rains.
- In A.P as on 05.10.2016, approximately 27918 ha of area is sown compared to 27753 ha in corresponding period of 2015 during same season.

Onion wholesale Prices & Arrivals in Producing & Consumption Centers









(Source: AGRIWATCH)

Note: The above graph is made on data collected by Agriwatch through private sources because Agmarknet data are not consistent and lots of gaps in reporting.

Onion Prices & Arrivals in Major Mandis as on 13.Oct.2016

Mandis	Lasalgaon	Pimpalgaon	Niphad	Niphad Pune		Delhi	Bangalore	
Price (Rs/Qtl)	350-750	650-800	300-775	600-800	300-900	800-1250	500-1100	
Arrivals (Qtl)	6250	10000	5000	7500	30000	9450	42500	

Onion Prices & Arrivals in Major Mandis as on 12.Oct.2016

Mandis	Lasalgaon	Pimpalgaon	Niphad	Pune	Indore	Delhi	Bangalore
Price (Rs/Qtl)	Closed	700-900	Closed	Closed	Closed	500-1100	500-1100
Arrivals (Qtl)	Closed	3750	Closed	Closed	Closed	9000	32000

(Source: AGRIWATCH)





Market Intelligence System

Daily Onion Report 14 Oct. 2016

Wholesale and Retail Prices in Major Markets:

Prices in	Wholesale Prices									Consumer Affairs	
Rs/Quintal	13.Oct.2016#			12.Oct.2016#			Agmarknet 12.Oct.2016*			13.Oct.2016	
Market	Min. Price	Max. Price	Modal Price	Min. Price	Max. Price	Modal Price	Min. Price	Max. Price	Modal Price	Wholesale Price	Retail Price
Delhi	800	1250	1000	500	1100	900	NR	NR	NR	800	2300
Lasalgaon	350	750	550	Closed	Closed	Closed	NR	NR	NR	-	1
Pimpalgaon	650	800	725	700	900	700	150	875	510	-	1
Pune	600	800	600	Closed	Closed	Closed	NR	NR	NR	-	-
Mumbai	700	1000	850	Closed	Closed	Closed	NR	NR	NR	675	1500
Indore	300	900	600	Closed	Closed	Closed	NR	NR	NR	NR	800
Bangalore	500	1100	800	500	1100	800	NR	NR	NR	800	1200
Ahmednagar	200	1000	600	200	1000	600	NR	NR	NR	-	-
Solapur	200	1000	600	NR	NR	NR	NR	NR	NR	-	-

(Source: #Agriwatch,*Agmarknet)

Onion Arrivals in Major Markets:

Arrivals in Qtls	Ahmedabad	Pune	Mumbai	Delhi	Indore	Bangalore	Ahmednagar	Solapur
13 th Oct*	NR	7500	18750	9450	30000	42500	30000	10500
12 th Oct*	Closed	Closed	Closed	9000	Closed	32000	16000	NR
12 th Oct#	NR	NR	NR	NR	NR	NR	NR	NR

(Source: *Agriwatch, # Agmarknet)

Disclaimer

The information contained in this document has been compiled by Agriwatch from sources believed to be reliable, such as NHB, Agmarknet, etc. and directly from traders in mandis. However, users of this data are requested to use the information with due caution and crosscheck with other sources. This document is not, and should not be construed as an offer to sell or buy any commodities. This document may not be reproduced, distributed or published without the express consent of SFAC



