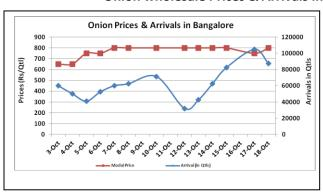
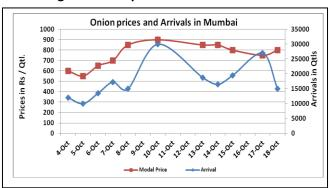
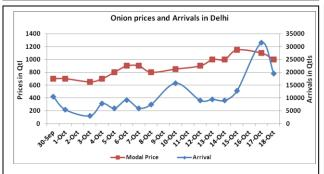
Onion Fundamentals:

- In Delhi, modal onion prices are trading near Rs 878/ quintal compared to Rs 3075/ quintal in corresponding period of 2015.
- In Delhi, approximately 60% crop is arriving in market from M.P and rest of the crop is arriving in market from Maharashtra, Rajasthan and smaller quantity of fresh crop from Haryana.
- In Bangalore, onion arrivals have increased because crop is arriving in market from local region and Maharashtra. Maximum onion is arriving in market from Dhardwad, Gadag and Chitradurga districts.
- In Maharashtra, local early kharif crop has also started arriving I market.

Onion wholesale Prices & Arrivals in Producing & Consumption Centers









(Source: AGRIWATCH)

Note: The above graph is made on data collected by Agriwatch through private sources because Agmarknet data are not consistent and lots of gaps in reporting.

Onion Prices & Arrivals in Major Mandis as on 18.Oct.2016

Mandis	Lasalgaon	Pimpalgaon	Niphad Pune		Indore	Delhi	Bangalore	
Price (Rs/Qtl)	350-750	650-900	150-650	200-700	300-800	800-1200	500-1100	
Arrivals (Qtl)	8750	6250	3000	22500	40000	19500	87500	

Onion Prices & Arrivals in Major Mandis as on 17.Oct.2016

Mandis	Lasalgaon	Pimpalgaon	Niphad	Pune	Indore	Delhi	Bangalore	
Price (Rs/Qtl)	300-700	600-900	100-630	700-800	300-800	1000-1200	500-1000	
Arrivals (Qtl)	6250	7500	6800	7650	40000	31500	105000	

(Source: AGRIWATCH)





Market Intelligence System

Daily Onion Report

19 Oct. 2016

Wholesale and Retail Prices in Major Markets:

Prices in	Wholesale Prices									Consumer Affairs	
Rs/Quintal	18.Oct.2016#			17.Oct.2016#			Agmarknet 17.Oct.2016*			18.Oct.2016	
Market	Min. Price	Max. Price	Modal Price	Min. Price	Max. Price	Modal Price	Min. Price	Max. Price	Modal Price	Wholesale Price	Retail Price
Delhi	800	1200	1000	1000	1200	1100	250	1250	760	775	2300
Lasalgaon	350	750	550	300	700	500	100	814	550	-	-
Pimpalgaon	650	900	775	600	900	750	150	982	540	-	-
Pune	200	700	450	700	800	850	400	850	750	-	-
Mumbai	600	1000	800	600	900	750	600	700	650	650	1500
Indore	300	800	550	300	800	550	NR	NR	NR	600	800
Bangalore	500	1100	800	500	1000	750	800	1100	950	800	1200
Ahmednagar	200	1000	600	200	1000	600	250	650	500	-	-
Solapur	200	1200	700	300	1200	750	100	1500	600	-	-

(Source: #Agriwatch, *Agmarknet)

Onion Arrivals in Major Markets:

(Source: *Agriwatch, # Agmarknet)

Arrivals in Qtls	Ahmedabad	Pune	Mumbai	Delhi	Indore	Bangalore	Ahmednagar	Solapur
18 th Oct*	9950	22500	15000	19500	40000	87500	45000	10000
17 th Oct*	12101	7650	27000	31500	40000	105000	45000	14000
17 th Oct#	12101	9050	15750	8233	NR	182390	12101	19200

Disclaimer

The information contained in this document has been compiled by Agriwatch from sources believed to be reliable, such as NHB, Agmarknet, etc. and directly from traders in mandis. However, users of this data are requested to use the information with due caution and crosscheck with other sources. This document is not, and should not be construed as an offer to sell or buy any commodities. This document may not be reproduced, distributed or published without the express consent of SFAC



