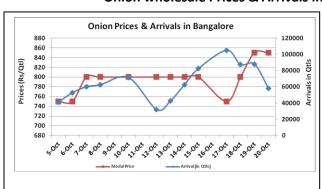
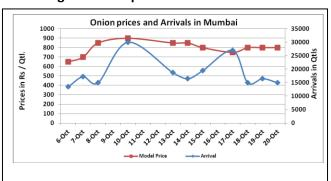
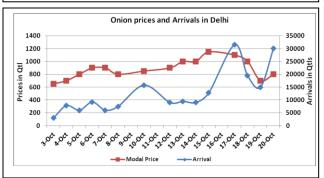
### **Onion Fundamentals:**

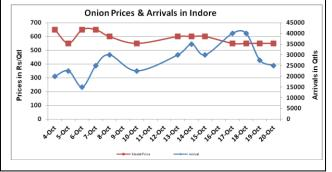
- In Delhi, modal onion prices are trading near Rs 958/ quintal compared to Rs 2700/ quintal in corresponding period of 2015.
- In Bangalore, onion is arriving in market from local region and Maharashtra. Maximum onion is arriving in market from Dhardwad, Gadag and Chitradurga districts.
- In Maharashtra, local early kharif crop has also started arriving I market.
- In A.P as on 12.10.2016, approximately 28804 ha of area is sown compared to 27753 ha in corresponding period of 2015 during same season.

# Onion wholesale Prices & Arrivals in Producing & Consumption Centers









(Source: AGRIWATCH)

Note: The above graph is made on data collected by Agriwatch through private sources because Agmarknet data are not consistent and lots of gaps in reporting.

# Onion Prices & Arrivals in Major Mandis as on 20.Oct.2016

Mandis	Lasalgaon	Pimpalgaon	Niphad	Pune	Indore	Delhi	Bangalore
Price (Rs/Qtl)	350-750	650-950	100-650	200-700	300-800	800-1150	500-1200
Arrivals (Qtl)	7500	6250	6000	16500	2500	30000	58000

### Onion Prices & Arrivals in Major Mandis as on 19.Oct.2016

Mandis	Lasalgaon	Pimpalgaon	Niphad	Pune	Indore	Delhi	Bangalore
Price (Rs/Qtl)	350-750	600-950	100-700	500-800	300-800	500-1100	500-1200
Arrivals (Qtl)	5000	10000	4400	15000	27500	15000	88000

(Source: AGRIWATCH)





# **Market Intelligence System**

# **Daily Onion Report**

21 Oct. 2016

## Wholesale and Retail Prices in Major Markets:

Prices in	Wholesale Prices									Consumer Affairs	
Rs/Quintal	20.Oct.2016#			19.Oct.2016#			Agmarknet 19.Oct.2016*			20.Oct.2016	
Market	Min. Price	Max. Price	Modal Price	Min. Price	Max. Price	Modal Price	Min. Price	Max. Price	Modal Price	Wholesale Price	Retail Price
Delhi	800	1150	800	500	1100	700	250	1250	766	775	2300
Lasalgaon	350	750	550	350	750	550	150	931	550	-	-
Pimpalgaon	650	950	800	600	950	775	150	967	591	-	-
Pune	200	700	450	500	800	650	400	800	600	-	-
Mumbai	600	1000	800	600	1000	800	550	700	650	625	1500
Indore	300	800	550	300	800	550	150	800	500	600	800
Bangalore	500	1200	850	500	1200	850	700	800	750		
Ahmednagar	100	900	500	200	1000	600	-	-	-	-	-
Solapur	200	900	550	200	1200	700	100	1150	500	-	-

(Source: #Agriwatch,\*Agmarknet)

### **Onion Arrivals in Major Markets:**

Arrivals in Qtls	Ahmedabad	Pune	Mumbai	Delhi	Indore	Bangalore	Ahmednagar	Solapur
20th Oct*	12216	16500	15000	30000	25000	58000	40000	15000
19th Oct*	8645	15000	16500	15000	27500	88000	45000	15000
19th Oct#	8645	11620	9700	20439	9890	87950	-	2100

(Source: \*Agriwatch, # Agmarknet)

#### Disclaimer

The information contained in this document has been compiled by Agriwatch from sources believed to be reliable, such as NHB, Agmarknet, etc. and directly from traders in mandis. However, users of this data are requested to use the information with due caution and crosscheck with other sources. This document is not, and should not be construed as an offer to sell or buy any commodities. This document may not be reproduced, distributed or published without the express consent of SFAC



