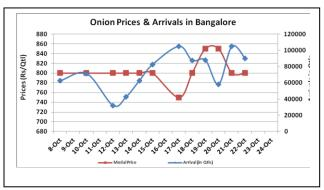
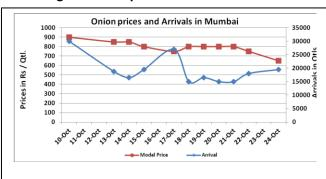
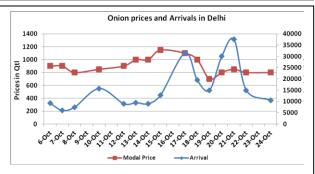
### **Onion Fundamentals:**

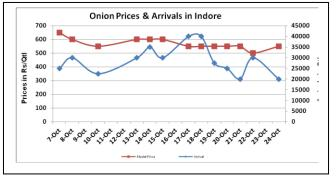
- In Delhi, modal onion prices are trading near Rs 878/ quintal compared to Rs 3075/ quintal in corresponding period of 2015.
- In Bangalore, onion is arriving in market from local region and Maharashtra. Maximum onion is arriving in market from Dhardwad, Gadag and Chitradurga districts.
- In Maharashtra, local kharif crop has also started arriving in market.
- In A.P kharif area is approximately 28804 ha of area is sown compared to 27753 ha in corresponding period of 2015 during same season.

### Onion wholesale Prices & Arrivals in Producing & Consumption Centers









(Source: AGRIWATCH)

Note: The above graph is made on data collected by Agriwatch through private sources because Agmarknet data are not consistent and lots of gaps in reporting.

## Onion Prices & Arrivals in Major Mandis as on 24.Oct.2016

| Mandis         | Lasalgaon | Pimpalgaon | Niphad  | Pune    | Indore  | Delhi    | Bangalore |
|----------------|-----------|------------|---------|---------|---------|----------|-----------|
| Price (Rs/Qtl) | 300-700   | 650-980    | 100-620 | 400-800 | 300-800 | 700-1000 | Closed    |
| Arrivals (Qtl) | 11250     | 15000      | 6000    | 13500   | 20000   | 10500    | Closed    |

### Onion Prices & Arrivals in Major Mandis as on 22.Oct.2016

| Mandis         | Lasalgaon | Pimpalgaon | Niphad | Pune   | Indore  | Delhi    | Bangalore |
|----------------|-----------|------------|--------|--------|---------|----------|-----------|
| Price (Rs/Qtl) | Closed    | Closed     | Closed | Closed | 300-700 | 700-1000 | 500-1100  |
| Arrivals (Qtl) | Closed    | Closed     | Closed | Closed | 30000   | 15000    | 90000     |

(Source: AGRIWATCH)





# **Market Intelligence System**

## **Daily Onion Report**

25 Oct. 2016

## Wholesale and Retail Prices in Major Markets:

| Prices in               | Wholesale Prices |        |              |        |        |                        |       |       |             | Consumer Affairs |        |
|-------------------------|------------------|--------|--------------|--------|--------|------------------------|-------|-------|-------------|------------------|--------|
| Rs/Quintal 24.Oct.2016# |                  |        | 22.Oct.2016# |        |        | Agmarknet 22.Oct.2016* |       |       | 24.Oct.2016 |                  |        |
| Market                  | Min.             | Max.   | Modal        | Min.   | Max.   | Modal                  | Min.  | Max.  | Modal       | Wholesale        | Retail |
|                         | Price            | Price  | Price        | Price  | Price  | Price                  | Price | Price | Price       | Price            | Price  |
| Delhi                   | 700              | 1000   | 800          | 700    | 1000   | 800                    | 250   | 1000  | 647         | 650              | 2400   |
| Lasalgaon               | 300              | 700    | 500          | Closed | Closed | Closed                 | NR    | NR    | NR          | -                | -      |
| Pimpalgaon              | 650              | 980    | 815          | Closed | Closed | Closed                 | 200   | 957   | 685         | -                | -      |
| Pune                    | 400              | 800    | 600          | Closed | Closed | Closed                 | NR    | NR    | NR          | -                | -      |
| Mumbai                  | 500              | 800    | 650          | 600    | 900    | 750                    | NR    | NR    | NR          | 700              | 1600   |
| Indore                  | 300              | 800    | 550          | 300    | 700    | 500                    | 125   | 800   | 500         | 600              | 800    |
| Bangalore               | Closed           | Closed | Closed       | 500    | 1100   | 800                    | 800   | 1000  | 900         | 1000             | 1400   |
| Ahmednagar              | 200              | 900    | 550          | 200    | 900    | 550                    | 100   | 1000  | 750         | -                | -      |
| Solapur                 | 150              | 1000   | 575          | 200    | 1000   | 600                    | 100   | 1225  | 500         | -                | -      |

(Source: #Agriwatch,\*Agmarknet)

## **Onion Arrivals in Major Markets:**

| Arrivals in Qtls | Ahmedabad | Pune   | Mumbai | Delhi | Indore | Bangalore | Ahmednagar | Solapur |  |
|------------------|-----------|--------|--------|-------|--------|-----------|------------|---------|--|
| 24th Oct*        | 6929      | 13500  | 19500  | 10500 | 20000  | Closed    | 30000      | 20000   |  |
| 22th Oct*        | 7916      | Closed | 18000  | 15000 | 30000  | 90000     | 30000      | 15000   |  |
| 22th Oct#        | 7916      | NR     | NR     | 11230 | 9110   | 87840     | 21710      | 2200    |  |

(Source: \*Agriwatch, # Agmarknet)

#### Disclaimer

The information contained in this document has been compiled by Agriwatch from sources believed to be reliable, such as NHB, Agmarknet, etc. and directly from traders in mandis. However, users of this data are requested to use the information with due caution and crosscheck with other sources. This document is not, and should not be construed as an offer to sell or buy any commodities. This document may not be reproduced, distributed or published without the express consent of SFAC



