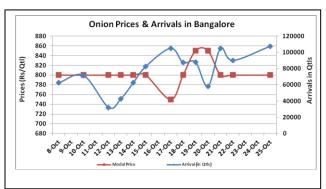
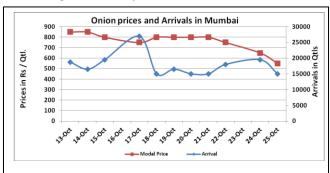
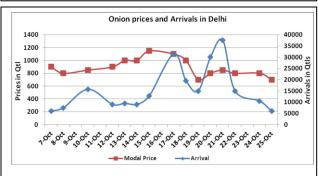
### **Onion Fundamentals:**

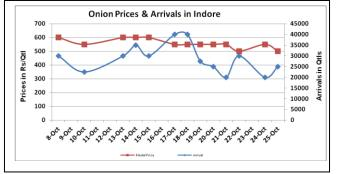
- In Delhi, modal onion prices are trading near Rs 878/ quintal compared to Rs 3075/ quintal in corresponding period of 2015.
- In Bangalore, onion is arriving in market from local region and Maharashtra. Maximum onion is arriving in market from Dhardwad, Gadag and Chitradurga districts.
- In Maharashtra, local kharif crop has also started arriving in market.
- In A.P kharif area is approximately 28804 ha of area is sown compared to 27753 ha in corresponding period of 2015 during same season.

### Onion wholesale Prices & Arrivals in Producing & Consumption Centers









(Source: AGRIWATCH)

Note: The above graph is made on data collected by Agriwatch through private sources because Agmarknet data are not consistent and lots of gaps in reporting.

## Onion Prices & Arrivals in Major Mandis as on 25.Oct.2016

Mandis	Lasalgaon	Pimpalgaon	Niphad	Pune	Indore	Delhi	Bangalore
Price (Rs/Qtl)	350-700	450-966	Closed	400-800	300-700	600-1000	500-1100
Arrivals (Qtl)	7500	14375	Closed	15000	25000	6000	107500

### Onion Prices & Arrivals in Major Mandis as on 24.Oct.2016

Mandis	Lasalgaon	Pimpalgaon	Niphad	Niphad Pune		Delhi	Bangalore
Price (Rs/Qtl)	300-700	650-980	100-620	400-800	300-800	700-1000	Closed
Arrivals (Qtl)	11250	15000	6000	13500	20000	10500	Closed

(Source: AGRIWATCH)





# **Market Intelligence System**

## **Daily Onion Report**

26 Oct. 2016

## Wholesale and Retail Prices in Major Markets:

Prices in	Wholesale Prices									Consumer Affairs	
Rs/Quintal	25.Oct.2016#			24.Oct.2016#			Agmarknet 24.Oct.2016*			25.Oct.2016	
Market	Min.	Max.	Modal	Min.	Max.	Modal	Min.	Max.	Modal	Wholesale	Retail
iviaiket	Price	Price	Price	Price	Price	Price	Price	Price	Price	Price	Price
Delhi	600	1000	700	700	1000	800	200	1000	631	625	2400
Lasalgaon	350	700	525	300	700	500	300	1002	650	-	-
Pimpalgaon	450	966	825	650	980	815	200	980	611	-	-
Pune	400	800	600	400	800	600	300	800	600	-	-
Mumbai	400	700	550	500	800	650	500	650	600	575	1500
Indore	300	700	500	300	800	550	150	750	375	600	800
Bangalore	500	1100	800	Closed	Closed	Closed	800	1000	900	800	1200
Ahmednagar	200	900	550	200	900	550	100	1100	800	-	-
Solapur	200	800	500	150	1000	575	100	1100	400	-	-

(Source: #Agriwatch,\*Agmarknet)

## **Onion Arrivals in Major Markets:**

Arrivals in Qtls	Ahmedabad	Pune	Mumbai	Delhi	Indore	Bangalore	Ahmednagar	Solapur
25th Oct*	6606	15000	15000	6000	25000	107500	30000	25000
24th Oct*	7916	-	-	11230	9110	87840	21710	2200
24th Oct#	6929	9030	11400	4092	8820	40410	18340	2220

(Source: \*Agriwatch, # Agmarknet)

#### Disclaimer

The information contained in this document has been compiled by Agriwatch from sources believed to be reliable, such as NHB, Agmarknet, etc. and directly from traders in mandis. However, users of this data are requested to use the information with due caution and crosscheck with other sources. This document is not, and should not be construed as an offer to sell or buy any commodities. This document may not be reproduced, distributed or published without the express consent of SFAC



