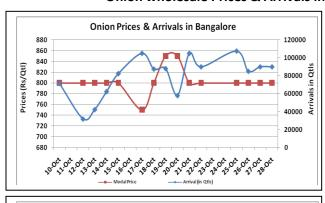
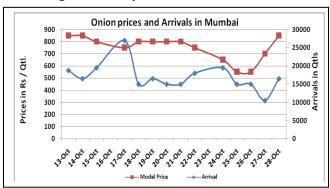
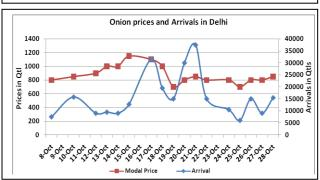
### **Onion Fundamentals:**

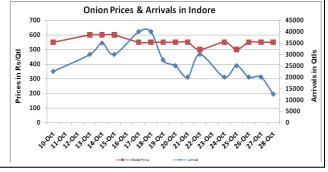
- Steady to firm sentiment witnessed in Onion major domestic market on Thursday.
- In Bangalore, onion is arriving in market from local region and Maharashtra. Maximum onion is arriving in market from Dhardwad, Gadag and Chitradurga districts.
- In Maharashtra, local kharif crop has also started arriving in market.
- In Delhi, modal onion prices are trading near Rs 878/ quintal compared to Rs 3075/ quintal in corresponding period of 2015.
- In A.P kharif area is approximately 28804 ha of area is sown compared to 27753 ha in corresponding period of 2015 during same season.

### **Onion wholesale Prices & Arrivals in Producing & Consumption Centers**









(Source: AGRIWATCH)

Note: The above graph is made on data collected by Agriwatch through private sources because Agmarknet data are not consistent and lots of gaps in reporting.

### Onion Prices & Arrivals in Major Mandis as on 28.Oct.2016

Mandis	Lasalgaon	Pimpalgaon	Niphad	Pune	Indore	Delhi	Bangalore
Price (Rs/Qtl)	Closed	Closed	Closed	NR	300-800	500-1200	500-1100
Arrivals (Qtl)	Closed	Closed	Closed	NR	12500	15450	90000

### Onion Prices & Arrivals in Major Mandis as on 27.Oct.2016

Mandis	Lasalgaon	Pimpalgaon	Niphad Pune		Indore	Delhi	Bangalore	
Price (Rs/Qtl)	Closed	Closed	Closed	200-800	300-800	600-1100	500-1100	
Arrivals (Qtl)	Closed	Closed	Closed	12000	20000	9000	9000	

(Source: AGRIWATCH)





# **Market Intelligence System**

## **Daily Onion Report**

31 Oct. 2016

### Wholesale and Retail Prices in Major Markets:

Prices in	Wholesale Prices										Consumer Affairs	
Rs/Quintal	28.Oct.2016#			27.Oct.2016#			Agmarknet 27.Oct.2016*			28.Oct.2016		
Market	Min.	Max.	Modal	Min.	Max.	Modal	Min.	Max.	Modal	Wholesale	Retail	
	Price	Price	Price	Price	Price	Price	Price	Price	Price	Price	Price	
Delhi	500	1200	850	600	1100	800	200	1125	691	725	2400	
Lasalgaon	Closed	Closed	Closed	Closed	Closed	Closed	NR	NR	NR	-	-	
Pimpalgaon	Closed	Closed	Closed	Closed	Closed	Closed	150	1100	631	-	-	
Pune	NR	NR	NR	200	800	500	300	850	650	-	-	
Mumbai	600	1100	850	400	700	550	600	750	700	600	1500	
Indore	300	800	550	300	800	550	NR	NR	NR	600	800	
Bangalore	500	1100	800	500	1100	800	900	1200	1050	800	1200	
Ahmednagar	Closed	Closed	Closed	200	900	550	NR	NR	NR	-	-	
Solapur	Closed	Closed	Closed	200	800	500	100	1100	500	-	-	

(Source: #Agriwatch,\*Agmarknet)

### **Onion Arrivals in Major Markets:**

Arrivals in Qtls	Ahmedabad	Pune	Mumbai	Delhi	Indore	Bangalore	Ahmednagar	Solapur
28th Oct*	NR	NR	16500	15450	12500	90000	Closed	Closed
27th Oct*	5936	12000	10500	9000	20000	90000	Closed	25000
27th Oct#	5936	7030	7000	10050	-	87940	-	16490

(Source: \*Agriwatch, # Agmarknet)

#### Disclaimer

The information contained in this document has been compiled by Agriwatch from sources believed to be reliable, such as NHB, Agmarknet, etc. and directly from traders in mandis. However, users of this data are requested to use the information with due caution and crosscheck with other sources. This document is not, and should not be construed as an offer to sell or buy any commodities. This document may not be reproduced, distributed or published without the express consent of SFAC



