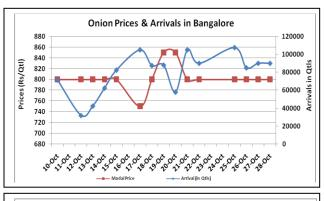
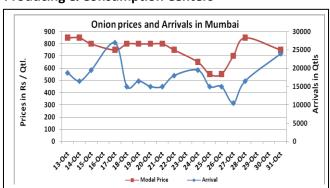
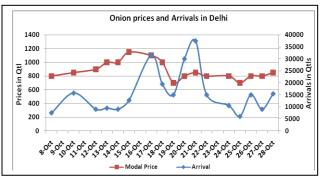
### **Onion Fundamentals:**

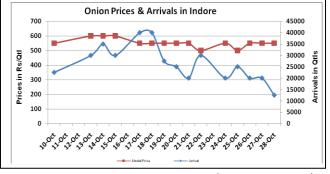
- Mumbai Onion domestic market reported down due to increase supply on Monday. Mostly market closed due to Diwali festival.
- In Bangalore, onion is arriving in market from local region and Maharashtra. Maximum onion is arriving in market from Dhardwad, Gadag and Chitradurga districts.
- In Maharashtra, local kharif crop has also started arriving in market.
- In Delhi, modal onion prices are trading near Rs 878/ quintal compared to Rs 3075/ quintal in corresponding period of 2015.
- In A.P kharif area is approximately 28804 ha of area is sown compared to 27753 ha in corresponding period of 2015 during same season.

### **Onion wholesale Prices & Arrivals in Producing & Consumption Centers**









(Source: AGRIWATCH)

Note: The above graph is made on data collected by Agriwatch through private sources because Agmarknet data are not consistent and lots of gaps in reporting.

## Onion Prices & Arrivals in Major Mandis as on 31.Oct.2016

Mandis	Lasalgaon	Pimpalgaon	Niphad	Pune	Indore	Delhi	Bangalore
Price (Rs/Qtl)	Closed	Closed	Closed	NR	Closed	Closed	Closed
Arrivals (Qtl)	Closed	Closed	Closed	NR	Closed	Closed	Closed

### Onion Prices & Arrivals in Major Mandis as on 28.Oct.2016

Mandis	Lasalgaon	Pimpalgaon	Niphad	Pune	Indore	Delhi	Bangalore	
Price (Rs/Qtl)	Closed	Closed	Closed	NR	300-800	500-1200	500-1100	
Arrivals (Qtl)	Closed	Closed	Closed	NR	12500	15450	90000	

(Source: AGRIWATCH)





# **Market Intelligence System**

## **Daily Onion Report**

31 Oct. 2016

## Wholesale and Retail Prices in Major Markets:

Prices in	Wholesale Prices									Consumer Affairs	
Rs/Quintal	31.Oct.2016#			28.Oct.2016#			Agmarknet 28.Oct.2016*			31.Oct.2016	
Market	Min. Price	Max. Price	Modal Price	Min. Price	Max. Price	Modal Price	Min. Price	Max. Price	Modal Price	Wholesale Price	Retail Price
Delhi	Closed	Closed	Closed	500	1200	850	200	1125	10548	725	2400
Lasalgaon	Closed	Closed	Closed	Closed	Closed	Closed	NR	NR	NR	-	-
Pimpalgaon	Closed	Closed	Closed	Closed	Closed	Closed	NR	NR	NR	-	-
Pune	NR	NR	NR	NR	NR	NR	300	850	8890	-	-
Mumbai	500	1000	750	600	1100	850	500	600	10000	700	1600
Indore	Closed	Closed	Closed	300	800	550	NR	NR	NR	600	800
Bangalore	Closed	Closed	Closed	500	1100	800	800	1100	92640	1000	1400
Ahmednagar	Closed	Closed	Closed	Closed	Closed	Closed	NR	NR	NR	-	-
Solapur	Closed	Closed	Closed	Closed	Closed	Closed	NR	NR	NR	-	-

(Source: #Agriwatch,\*Agmarknet)

## **Onion Arrivals in Major Markets:**

Arrivals in Qtls	Ahmedabad	Pune	Mumbai	Delhi	Indore	Bangalore	Ahmednagar	Solapur
31th Oct*	Closed	NR	24000	Closed	Closed	Closed	Closed	Closed
28th Oct*	NR	NR	16500	15450	12500	90000	Closed	Closed
28th Oct#	10333	8890	10000	10548	-	92640	-	NR

(Source: \*Agriwatch, # Agmarknet)

#### Disclaimer

The information contained in this document has been compiled by Agriwatch from sources believed to be reliable, such as NHB, Agmarknet, etc. and directly from traders in mandis. However, users of this data are requested to use the information with due caution and crosscheck with other sources. This document is not, and should not be construed as an offer to sell or buy any commodities. This document may not be reproduced, distributed or published without the express consent of SFAC



