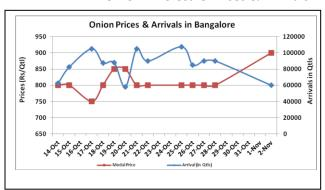
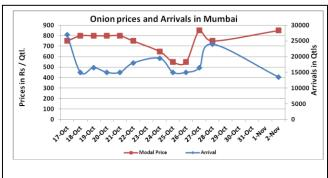
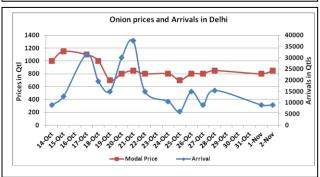
Onion Fundamentals:

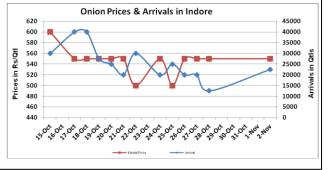
- In Bangalore, onion is arriving in market from local region and Maharashtra. Maximum onion is arriving in market from Dhardwad, Gadag and Chitradurga districts.
- In Maharashtra, local kharif crop has also started arriving in market.
- In Delhi, modal onion prices are trading near Rs 800/ quintal compared to Rs 2700/ quintal in corresponding period of 2015.
- Across the country fresh crop has started arriving in market from A.P. Karnataka and Maharashtra.

Onion wholesale Prices & Arrivals in Producing & Consumption Centers









(Source: AGRIWATCH)

Note: The above graph is made on data collected by Agriwatch through private sources because Agmarknet data are not consistent and lots of gaps in reporting.

Onion Prices & Arrivals in Major Mandis as on 02.Nov.2016

Mandis	Lasalgaon	Pimpalgaon	Niphad	Pune	Indore	Delhi	Bangalore
Price (Rs/Qtl)	Closed	Closed	Closed	250-800	300-800	700-1100	500-1300
Arrivals (Qtl)	Closed	Closed	Closed	10500	22500	9000	60000

Onion Prices & Arrivals in Major Mandis as on 01.Nov.2016

Mandis	Lasalgaon	Pimpalgaon	Niphad	Niphad Pune		Delhi	Bangalore	
Price (Rs/Qtl)	Closed	Closed	Closed	NR	Closed	600-1100	Closed	
Arrivals (Qtl)	Closed	Closed	Closed	NR	Closed	9000	Closed	

(Source: AGRIWATCH)





Market Intelligence System

Daily Onion Report

03 Nov. 2016

Wholesale and Retail Prices in Major Markets:

Prices in	Wholesale Prices									Consumer Affairs	
Rs/Quintal	02.Nov.2016#			01.Nov.2016#			Agmarknet 01.Nov.2016*			2.Nov.2016	
Market	Min.	Max.	Modal	Min.	Max.	Modal	Min.	Max.	Modal	Wholesale	Retail
iviaiket	Price	Price	Price	Price	Price	Price	Price	Price	Price	Price	Price
Delhi	700	1100	850	600	1100	800	200	1200	695	700	2400
Lasalgaon	Closed	Closed	Closed	Closed	Closed	Closed	-	-	-	-	-
Pimpalgaon	Closed	Closed	Closed	Closed	Closed	Closed	-	-	=	-	1
Pune	250	800	525	NR	NR	NR	-	-	-	-	-
Mumbai	600	1100	850	Closed	Closed	Closed	-	-	-	600	1700
Indore	300	800	550	Closed	Closed	Closed	-	-	-	600	800
Bangalore	500	1300	900	Closed	Closed	Closed	-	-	-	1000	1400
Ahmednagar	Closed	Closed	Closed	Closed	Closed	Closed	_	-	-	-	-
Solapur	NR	NR	NR	Closed	Closed	Closed	100	1310	550	-	-

(Source: #Agriwatch,*Agmarknet)

Onion Arrivals in Major Markets:

Arrivals in Qtls	Ahmedabad	Pune	Mumbai	Delhi	Indore	Bangalore	Ahmednagar	Solapur
02nd Nov*	Closed	10500	13500	9000	22500	60000	Closed	NR
01st Nov*	Closed	NR	Closed	9000	Closed	Closed	Closed	Closed
01st Nov#	-	-	-	5064	-	-	-	3320

(Source: *Agriwatch, # Agmarknet)

Disclaimer

The information contained in this document has been compiled by Agriwatch from sources believed to be reliable, such as NHB, Agmarknet, etc. and directly from traders in mandis. However, users of this data are requested to use the information with due caution and crosscheck with other sources. This document is not, and should not be construed as an offer to sell or buy any commodities. This document may not be reproduced, distributed or published without the express consent of SFAC



