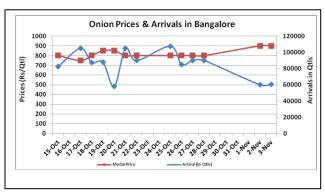
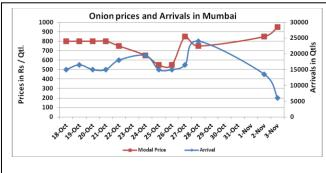
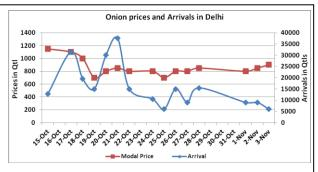
Onion Fundamentals:

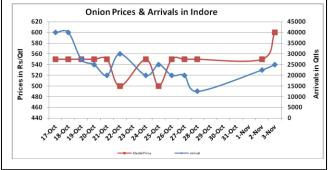
- In Bangalore, onion is arriving in market from local region and Maharashtra. Maximum onion is arriving in market from Dhardwad, Gadag and Chitradurga districts.
- In Maharashtra, local kharif crop has also started arriving in market.
- In Delhi, modal onion prices are trading near Rs 800/ quintal compared to Rs 2700/ quintal in corresponding period of 2015.
- Across the country fresh crop has started arriving in market from A.P. Karnataka and Maharashtra.

Onion wholesale Prices & Arrivals in Producing & Consumption Centers









(Source: AGRIWATCH)

Note: The above graph is made on data collected by Agriwatch through private sources because Agmarknet data are not consistent and lots of gaps in reporting.

Onion Prices & Arrivals in Major Mandis as on 03.Nov.2016

Mandis Lasalgaon		Pimpalgaon Niphad		Pune	Indore	Delhi	Bangalore	
Price (Rs/Qtl)	Closed	Closed	Closed	250-800	300-900	800-1100	500-1300	
Arrivals (Qtl)	Closed	Closed	Closed	15000	25000	6000	60500	

Onion Prices & Arrivals in Major Mandis as on 02.Nov.2016

Mandis	Lasalgaon	Pimpalgaon Niphad		Pune	Indore	Delhi	Bangalore	
Price (Rs/Qtl)	Closed	Closed	Closed	250-800	300-800	700-1100	500-1300	
Arrivals (Qtl)	Closed	Closed	Closed	10500	22500	9000	60000	

(Source: AGRIWATCH)

Wholesale and Retail Prices in Major Markets:

1			
	Prices in	Wholesale Prices	Consumer Affairs





Market Intelligence System

Daily Onion Report

04 Nov. 2016

Rs/Quintal	03.Nov.2016#		02.Nov.2016#			Agmarknet 02.Nov.2016*			3.Nov.2016		
Market	Min.	Max.	Modal	Min.	Max.	Modal	Min.	Max.	Modal	Wholesale	Retail
iviarket	Price	Price	Price	Price	Price	Price	Price	Price	Price	Price	Price
Delhi	800	1100	900	700	1100	850	200	1200	695	1500	1800
Lasalgaon	Closed	Closed	Closed	Closed	Closed	Closed	-	-	-	-	-
Pimpalgaon	Closed	Closed	Closed	Closed	Closed	Closed	-	-	-	-	-
Pune	250	800	525	250	800	525	400	950	800	-	-
Mumbai	600	1300	950	600	1100	850	650	700	675	700	2400
Indore	300	900	600	300	800	550	-	-	-	600	800
Bangalore	500	1300	900	500	1300	900	800	1250	1025	1000	1400
Ahmednagar	Closed	Closed	Closed	Closed	Closed	Closed	-	-	-	-	-
Solapur	NR	NR	NR	NR	NR	NR	100	1370	550	-	-

(Source: #Agriwatch,*Agmarknet)

Onion Arrivals in Major Markets:

- manager mana								
Arrivals in Qtls	Ahmedabad	Pune	Mumbai	Delhi	Indore	Bangalore	Ahmednagar	Solapur
03nd Nov*	Closed	15000	6000	6000	25000	60500	Closed	NR
02nd Nov*	Closed	10500	13500	9000	22500	60000	Closed	NR
02nd Nov#	10277	6290	6700	8462	-	12157	-	7250

(Source: *Agriwatch, # Agmarknet)

Disclaimer

The information contained in this document has been compiled by Agriwatch from sources believed to be reliable, such as NHB, Agmarknet, etc. and directly from traders in mandis. However, users of this data are requested to use the information with due caution and crosscheck with other sources. This document is not, and should not be construed as an offer to sell or buy any commodities. This document may not be reproduced, distributed or published without the express consent of SFAC



