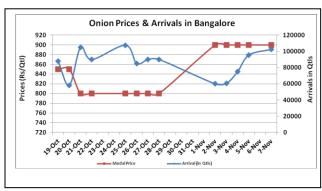
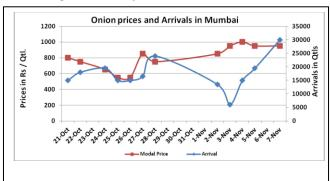
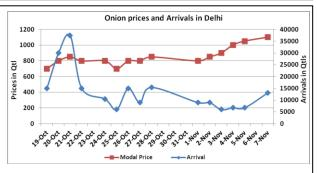
Onion Fundamentals:

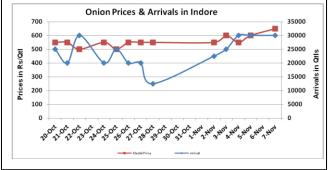
- Across the country fresh crop is arriving in market from A.P. Karnataka and Maharashtra.
- In Bangalore, onion is arriving in market from local region and Maharashtra. Maximum onion is arriving in market from Dhardwad, Gadag and Chitradurga districts.
- In Maharashtra, local kharif crop has also started arriving in market.
- In Delhi, modal onion prices are trading near Rs 800/ quintal compared to Rs 2700/ quintal in corresponding period of 2015.

Onion wholesale Prices & Arrivals in Producing & Consumption Centers









(Source: AGRIWATCH)

Note: The above graph is made on data collected by Agriwatch through private sources because Agmarknet data are not consistent and lots of gaps in reporting.

Onion Prices & Arrivals in Major Mandis as on 07.Nov.2016

Mandis	Lasalgaon	Pimpalgaon	Niphad	Pune	Indore	Delhi	Bangalore
Price (Rs/Qtl)	700-1400	700-1000	Closed	700-1100	300-1000	900-1300	500-1300
Arrivals (Qtl)	5000	8750	Closed	7500	30000	13100	102500

Onion Prices & Arrivals in Major Mandis as on 05.Nov.2016

Mandis	Lasalgaon	Pimpalgaon	Niphad	Pune	Indore	Delhi	Bangalore
Price (Rs/Qtl)	Closed	Closed	Closed	Closed	300-900	800-1300	500-1300
Arrivals (Qtl)	Closed	Closed	Closed	Closed	30000	6750	95500

(Source: AGRIWATCH)





Market Intelligence System

Daily Onion Report

08 Nov. 2016

Wholesale and Retail Prices in Major Markets:

Prices in	Wholesale Prices										Consumer Affairs	
Rs/Quintal	07.Nov.2016#			05.Nov.2016#			Agmarknet 05.Nov.2016*			7.Nov.2016		
Market	Min.	Max.	Modal	Min.	Max.	Modal	Min.	Max.	Modal	Wholesale	Retail	
ivialket	Price	Price	Price	Price	Price	Price	Price	Price	Price	Price	Price	
Delhi	900	1200	1100	800	1300	1050	200	1375	795	775	2400	
Lasalgaon	700	1400	1050	Closed	Closed	Closed	-	-	-	-	-	
Pimpalgaon	700	1000	850	Closed	Closed	Closed	200	976	631	-	1	
Pune	700	1100	900	Closed	Closed	Closed	-	-	-	-	-	
Mumbai	700	1200	950	600	1300	950	700	800	750	650	1700	
Indore	300	1000	650	300	900	600	200	1250	750	600	800	
Bangalore	500	1300	900	500	1300	900	1000	1250	1125	800	1200	
Ahmednagar	1000	1300	1150	Closed	Closed	Closed	-	-	-	-	-	
Solapur	200	1500	850	200	1400	800	100	1800	700	-	-	

(Source: #Agriwatch,*Agmarknet)

Onion Arrivals in Major Markets:

Arrivals in Qtls	Ahmedabad	Pune	Mumbai	Delhi	Indore	Bangalore	Ahmednagar	Solapur
07th Nov*	7875	7500	30000	13100	30000	102500	25000	20000
05th Nov*	Closed	Closed	19500	6750	30000	95500	Closed	7000
05th Nov#	5163	-	10250	6224	10200	94340	-	1260

(Source: *Agriwatch, # Agmarknet)

Disclaimer

The information contained in this document has been compiled by Agriwatch from sources believed to be reliable, such as NHB, Agmarknet, etc. and directly from traders in mandis. However, users of this data are requested to use the information with due caution and crosscheck with other sources. This document is not, and should not be construed as an offer to sell or buy any commodities. This document may not be reproduced, distributed or published without the express consent of SFAC



