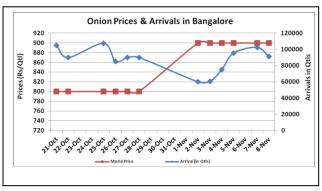
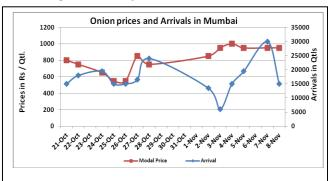
09 Nov. 2016

### **Onion Fundamentals:**

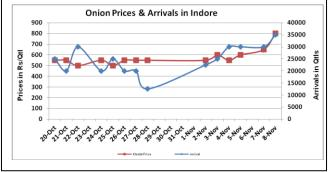
- Across the country fresh crop is arriving in market from A.P. Karnataka and Maharashtra.
- In Bangalore, onion is arriving in market from local region and Maharashtra. Maximum onion is arriving in market from Dhardwad, Gadag and Chitradurga districts.
- In Maharashtra, local kharif crop has also started arriving in market.
- In Delhi, modal onion prices are trading near Rs 800/ quintal compared to Rs 2700/ quintal in corresponding period of 2015.

### Onion wholesale Prices & Arrivals in Producing & Consumption Centers









(Source: AGRIWATCH)

Note: The above graph is made on data collected by Agriwatch through private sources because Agmarknet data are not consistent and lots of gaps in reporting.

### Onion Prices & Arrivals in Major Mandis as on 08. Nov. 2016

Mandis	Lasalgaon	Pimpalgaon	Niphad	Pune	Indore	Delhi	Bangalore
Price (Rs/Qtl)	700-1300	700-1050	300-900	800-1300	500-1100	800-1300	500-1300
Arrivals (Qtl)	5000	6250	3000	15000	35000	17000	91000

### Onion Prices & Arrivals in Major Mandis as on 07.Nov.2016

omen's record a function of the first of the										
Mandis	Lasalgaon	Pimpalgaon	Niphad	Pune	Indore	Delhi	Bangalore			
Price (Rs/Qtl)	700-1400	700-1000	Closed	700-1100	300-1000	900-1300	500-1300			
Arrivals (Qtl)	5000	8750	Closed	7500	30000	13100	102500			

(Source: AGRIWATCH)





# **Market Intelligence System**

## **Daily Onion Report**

09 Nov. 2016

### Wholesale and Retail Prices in Major Markets:

Prices in	Wholesale Prices									<b>Consumer Affairs</b>	
Rs/Quintal	08.Nov.2016#			07.Nov.2016#			Agmarknet 07.Nov.2016*			8.Nov.2016	
Market	Min.	Max.	Modal	Min.	Max.	Modal	Min.	Max.	Modal	Wholesale	Retail
iviaiket	Price	Price	Price	Price	Price	Price	Price	Price	Price	Price	Price
Delhi	800	1300	1050	900	1200	1100	200	1375	795	800	2400
Lasalgaon	700	1300	1000	700	1400	1050	151	1001	825	-	ı
Pimpalgaon	700	1050	875	700	1000	850	200	1008	635	-	1
Pune	800	1300	1050	700	1100	900	400	1200	1000	-	1
Mumbai	700	1200	950	700	1200	950	700	800	750	750	1700
Indore	500	1100	800	300	1000	650	200	1250	875	600	800
Bangalore	500	1300	900	500	1300	900	1000	1250	1150	800	1200
Ahmednagar	1000	1300	1150	1000	1300	1150	-	-	-	-	-
Solapur	200	1500	850	200	1500	850	100	1700	600	-	-

(Source: #Agriwatch,\*Agmarknet)

### **Onion Arrivals in Major Markets:**

Arrivals in Qtls	Ahmedabad	Pune	Mumbai	Delhi	Indore	Bangalore	Ahmednagar	Solapur
08th Nov*	5420	15000	15000	17000	35000	91000	25000	20000
07th Nov*	7875	7500	30000	13100	30000	102500	25000	20000
07th Nov#	7875	12660	18650	2757	17600	106020	-	1840

(Source: \*Agriwatch, # Agmarknet)

#### Disclaimer

The information contained in this document has been compiled by Agriwatch from sources believed to be reliable, such as NHB, Agmarknet, etc. and directly from traders in mandis. However, users of this data are requested to use the information with due caution and crosscheck with other sources. This document is not, and should not be construed as an offer to sell or buy any commodities. This document may not be reproduced, distributed or published without the express consent of SFAC



