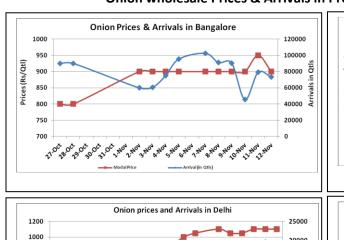
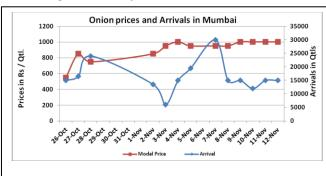
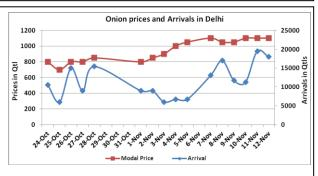
Onion Fundamentals:

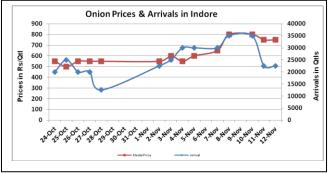
- In Delhi, onion is arriving in market from Maharashtra, Rajasthan, Haryana and smaller quantity from Gujarat.
- In Bangalore, onion is arriving in market from local region and Maharashtra. Maximum onion is arriving in market from Dhardwad, Gadag and Chitradurga districts.
- In Lasalgaon market during the week period prices have increased slightly because of lower arrivals because of festival season.
- Fresh kharif crop is arriving in market from A.P, Karnataka and Maharashtra.

Onion wholesale Prices & Arrivals in Producing & Consumption Centers









(Source: AGRIWATCH)

Note: The above graph is made on data collected by Agriwatch through private sources because Agmarknet data are not consistent and lots of gaps in reporting.

Onion Prices & Arrivals in Major Mandis as on 12. Nov. 2016

Mandis	Lasalgaon	Pimpalgaon	Niphad	Pune	Indore	Delhi	Bangalore
Price (Rs/Qtl)	Closed	Closed	Closed	Closed	500-1000	1000-1500	500-1300
Arrivals (Qtl)	Closed	Closed	Closed	Closed	22500	18000	73500

Onion Prices & Arrivals in Major Mandis as on 11.Nov.2016

Official files a furtivals in Major Manais as on 11 montes										
Mandis	Lasalgaon	Pimpalgaon	Niphad	Pune	Indore	Delhi	Bangalore			
Price (Rs/Qtl)	Closed	Closed	Closed	800-1400	500-1000	1000-1500	500-1400			
Arrivals (Qtl)	Closed	Closed	Closed	8250	22500	19500	79000			

(Source: AGRIWATCH)





Market Intelligence System

Daily Onion Report

14 Nov. 2016

Wholesale and Retail Prices in Major Markets:

Prices in	Wholesale Prices									Consumer Affairs		
Rs/Quintal	12	12.Nov.2016#			11.Nov.2016#			Agmarknet 11.Nov.2016*			11.Nov.2016	
Market	Min.	Max.	Modal	Min.	Max.	Modal	Min.	Max.	Modal	Wholesale	Retail	
iviaiket	Price	Price	Price	Price	Price	Price	Price	Price	Price	Price	Price	
Delhi	1000	1500	1100	1000	1500	1100	_	=	=	950	2400	
Lasalgaon	Closed	Closed	Closed	Closed	Closed	Closed	-	-	-	-	-	
Pimpalgaon	Closed	Closed	Closed	Closed	Closed	Closed	-	=	=	-	1	
Pune	Closed	Closed	Closed	800	1400	1100	400	1100	900	-	-	
Mumbai	700	1300	1000	700	1300	1000	700	800	750	750	1700	
Indore	500	1000	750	500	1000	750	160	1050	625	600	800	
Bangalore	500	1300	900	500	1400	950	1000	1400	1200	NR	NR	
Ahmednagar	200	1200	700	200	1400	800	-	_	-	-	-	
Solapur	200	1500	850	200	1000	600	100	1600	550	-	-	

(Source: #Agriwatch,*Agmarknet)

Onion Arrivals in Major Markets:

Arrivals in Qtls	Ahmedabad	Pune	Mumbai	Delhi	Indore	Bangalore	Ahmednagar	Solapur
12nd Nov*	NR	Closed	15000	18000	22500	73500	30000	19000
11th Nov*	6303	8250	15000	19500	22500	79000	12000	20000
11th Nov#	6303	9080	8800	-	5550	53970	-	1170

(Source: *Agriwatch, # Agmarknet)

Disclaimer

The information contained in this document has been compiled by Agriwatch from sources believed to be reliable, such as NHB, Agmarknet, etc. and directly from traders in mandis. However, users of this data are requested to use the information with due caution and crosscheck with other sources. This document is not, and should not be construed as an offer to sell or buy any commodities. This document may not be reproduced, distributed or published without the express consent of SFAC



