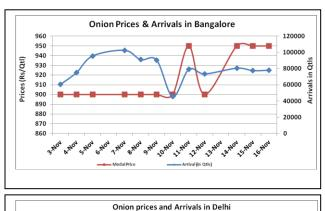
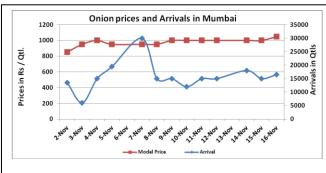
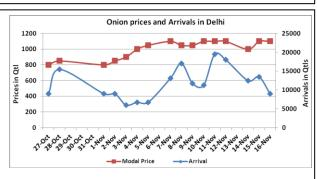
Onion Fundamentals:

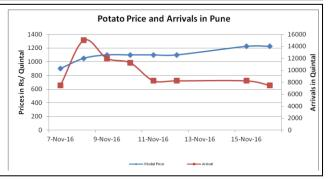
- Most of the onion market reported closed because of cash crunch in market because of demonetization.
- Onion prices are expected to rise in coming days because arrivals have declined in market because lower supply in market which is affected due to cash crunch.
- In Delhi, onion is arriving in market from Maharashtra, Rajasthan, Haryana and smaller quantity from Gujarat.
- In Maharashtra, sowing is approximately 50-55% of rabi sowing is expected to be completed.

Onion wholesale Prices & Arrivals in Producing & Consumption Centers









(Source: AGRIWATCH)

Note: The above graph is made on data collected by Agriwatch through private sources because Agmarknet data are not consistent and lots of gaps in reporting.

Onion Prices & Arrivals in Major Mandis as on 16. Nov. 2016

Mandis	Lasalgaon	Pimpalgaon	Niphad	Pune	Indore	Delhi	Bangalore
Price (Rs/Qtl)	Closed	Closed	Closed	1000-1450	Closed	1000-1200	500-1400
Arrivals (Qtl)	Closed	Closed	Closed	7500	Closed	9000	78000

Onion Prices & Arrivals in Major Mandis as on 15.Nov.2016

Mandis	Lasalgaon	Pimpalgaon	Niphad	Pune	Indore	Delhi	Bangalore
Price (Rs/Qtl)	Closed	Closed	Closed	1000-1450	Closed	1000-1200	500-1400
Arrivals (Qtl)	Closed	Closed	Closed	8250	Closed	13500	77500

(Source: AGRIWATCH)





Market Intelligence System

Daily Onion Report

17 Nov. 2016

Wholesale and Retail Prices in Major Markets:

Prices in	Wholesale Prices									Consumer Affairs	
Rs/Quintal	16.Nov.2016#			15.Nov.2016#			Agmarknet 15.Nov.2016*			16.Nov.2016	
Market	Min.	Max.	Modal	Min.	Max.	Modal	Min.	Max.	Modal	Wholesale	Retail
iviaiket	Price	Price	Price	Price	Price	Price	Price	Price	Price	Price	Price
Delhi	1000	1200	1100	1000	1200	1100	-	=	=	900	2400
Lasalgaon	Closed	Closed	Closed	Closed	Closed	Closed	-	-	-	-	-
Pimpalgaon	Closed	Closed	Closed	Closed	Closed	Closed	-	-	-	-	1
Pune	1000	1450	1225	1000	1450	1225	400	1200	1000	-	-
Mumbai	700	1400	1050	700	1300	1000	600	800	750	700	1600
Indore	Closed	Closed	Closed	Closed	Closed	Closed	-	-	-	600	800
Bangalore	500	1400	950	500	1400	950	1200	1600	1400	1000	1400
Ahmednagar	200	1400	800	200	1400	800	_	-	-	-	-
Solapur	Closed	Closed	Closed	200	1500	850	100	2100	700	-	-

(Source: #Agriwatch,*Agmarknet)

Onion Arrivals in Major Markets:

Arrivals in Qtls	Ahmedabad	Pune	Mumbai	Delhi	Indore	Bangalore	Ahmednagar	Solapur
16th Nov*	5973	7500	16500	9000	Closed	78000	30000	Closed
15th Nov*	13746	8250	15000	13500	Closed	77500	30000	30000
15th Nov#	13746	10360	9050	-	-	75900	-	3140

(Source: *Agriwatch, # Agmarknet)

Disclaimer

The information contained in this document has been compiled by Agriwatch from sources believed to be reliable, such as NHB, Agmarknet, etc. and directly from traders in mandis. However, users of this data are requested to use the information with due caution and crosscheck with other sources. This document is not, and should not be construed as an offer to sell or buy any commodities. This document may not be reproduced, distributed or published without the express consent of SFAC



