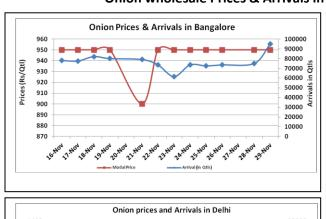
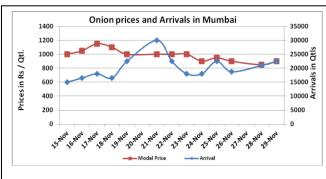
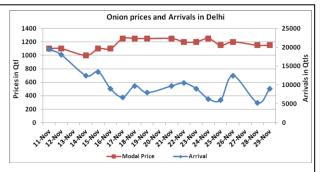
Onion Fundamentals:

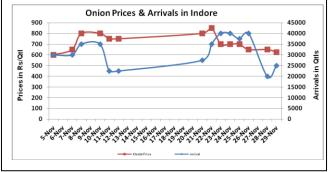
- In Delhi, store onion is arriving in market from M.P, Maharashtra and Rajasthan along with fresh crop from A.P, Karnataka, Maharashtra and Alwar.
- In M.P, fresh crop from local region is arriving in market in smaller quantity along with store crop.
- Across the country Rabi sowing is in progress in major growing states and in few regions it's completed.
- In Bangalore, onion is arriving in market from local region only and smaller quantity old crop from Maharashtra.

Onion wholesale Prices & Arrivals in Producing & Consumption Centers









(Source: AGRIWATCH)

Note: The above graph is made on data collected by Agriwatch through private sources because Agmarknet data are not consistent and lots of gaps in reporting.

Onion Prices & Arrivals in Major Mandis as on 29. Nov. 2016

Mandis	Lasalgaon	Pimpalgaon	Niphad	Pune	Indore	Delhi	Bangalore
Price (Rs/Qtl)	Closed	Closed	Closed	400-1100	300-950	900-1400	500-1400
Arrivals (Qtl)	Closed	Closed	Closed	16500	25000	9000	95000

Onion Prices & Arrivals in Major Mandis as on 28.Nov.2016

Mandis	Lasalgaon	Pimpalgaon	Niphad	Pune	Indore	Delhi	Bangalore
Price (Rs/Qtl)	800-1200	400-750	150-450	400-1300	300-1000	600-1300	500-1400
Arrivals (Qtl)	12500	7500	2800	13500	20000	5250	75000

(Source: AGRIWATCH)





Market Intelligence System

Daily Onion Report

30 Nov. 2016

Wholesale and Retail Prices in Major Markets:

Prices in	Wholesale Prices										Consumer Affairs	
Rs/Quintal	29.Nov.2016#			28.Nov.2016#			Agmarknet 28.Nov.2016*			29.Nov.2016		
Market	Min. Price	Max. Price	Modal Price	Min. Price	Max. Price	Modal Price	Min. Price	Max. Price	Modal Price	Wholesale Price	Retail Price	
Delhi	900	1400	1150	600	1300	1150	200	1375	865	850	2400	
Lasalgaon	Closed	Closed	Closed	800	1200	1000	300	775	550	-	-	
Pimpalgaon	Closed	Closed	Closed	400	750	575	151	738	451	-	-	
Pune	400	1100	750	400	1300	850	400	1300	1100	-	-	
Mumbai	600	1200	900	600	1100	850	500	1100	850	800	1600	
Indore	300	950	625	300	1000	650	100	1125	750	600	800	
Bangalore	500	1400	950	500	1400	950	1000	1400	1200	1000	1400	
Ahmednagar	100	1100	600	100	1100	600	300	1700	1300	-	-	
Solapur	200	1100	650	200	1000	600	100	1500	650	-	-	

(Source: #Agriwatch,*Agmarknet)

Onion Arrivals in Major Markets:

Arrivals in Qtls	Ahmedabad	Pune	Mumbai	Delhi	Indore	Bangalore	Ahmednagar	Solapur
29th Nov*	5445	16500	22500	9000	25000	95000	40000	20000
28th Nov*	10737	13500	21000	5250	20000	75000	40000	18000
28th Nov#	NR	11920	17400	4681	14206	40070	25940	480

(Source: *Agriwatch, # Agmarknet)

Disclaimer

The information contained in this document has been compiled by Agriwatch from sources believed to be reliable, such as NHB, Agmarknet, etc. and directly from traders in mandis. However, users of this data are requested to use the information with due caution and crosscheck with other sources. This document is not, and should not be construed as an offer to sell or buy any commodities. This document may not be reproduced, distributed or published without the express consent of SFAC



