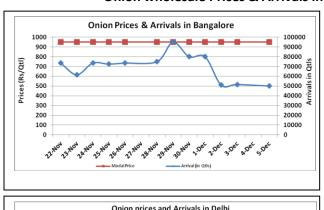
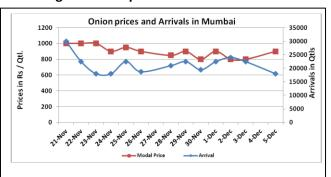
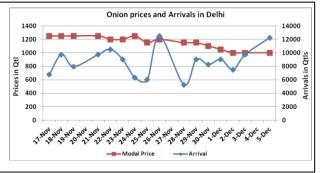
### **Onion Fundamentals:**

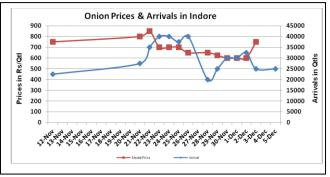
- In Delhi, store onion is arriving in market from M.P, Maharashtra and Rajasthan along with fresh crop from A.P, Karnataka, Maharashtra and Alwar.
- In M.P, fresh crop from local region is arriving in market in smaller quantity along with store crop.
- Across the country Rabi sowing is in progress in major growing states and in few regions it's completed.
- In Bangalore, onion is arriving in market from local region only and smaller quantity old crop from Maharashtra.

### Onion wholesale Prices & Arrivals in Producing & Consumption Centers









(Source: AGRIWATCH)

Note: The above graph is made on data collected by Agriwatch through private sources because Agmarknet data are not consistent and lots of gaps in reporting.

### Onion Prices & Arrivals in Major Mandis as on 05.Dec.2016

Mandis	Lasalgaon	Pimpalgaon	Niphad	Pune	Indore	Delhi	Bangalore	
Price (Rs/Qtl)	700-1100	800-1100	150-400	500-1200	500-1000	900-1400	500-1400	
Arrivals (Qtl)	22500	17500	400	12000	25000	12250	50000	

### Onion Prices & Arrivals in Major Mandis as on 03.Dec.2016

Mandis	Lasalgaon	Pimpalgaon	Niphad	Pune	Indore	Delhi	Bangalore
Price (Rs/Qtl)	Closed	Closed	190-775	Closed	500-1000	900-1400	500-1400
Arrivals (Qtl)	Closed	Closed	600	Closed	25000	9750	51500

(Source: AGRIWATCH)





# **Market Intelligence System**

## **Daily Onion Report**

06 Dec. 2016

### Wholesale and Retail Prices in Major Markets:

Prices in	Wholesale Prices										Consumer Affairs	
Rs/Quintal	05.Dec.2016#			03.Dec.2016#			Agmarknet 03.Dec.2016*			05.Dec.2016		
Market	Min.	Max.	Modal	Min.	Max.	Modal	Min.	Max.	Modal	Wholesale	Retail	
	Price	Price	Price	Price	Price	Price	Price	Price	Price	Price	Price	
Delhi	900	1400	1000	900	1400	1000	125	1250	738	750	2400	
Lasalgaon	700	1100	900	Closed	Closed	Closed	-	-	-	-	-	
Pimpalgaon	800	1100	950	Closed	Closed	Closed	100	752	360	-	-	
Pune	500	1200	850	Closed	Closed	Closed	-	-	-	-	-	
Mumbai	400	1200	800	400	1200	800	600	900	750	750	1700	
Indore	500	1000	750	500	1000	750	100	1000	625	600	NR	
Bangalore	500	1400	950	500	1400	950	500	1000	750	NR	NR	
Ahmednagar	100	1200	650	Closed	Closed	Closed	-	-	-	-	-	
Solapur	200	1500	850	200	1200	700	100	1500	550	-	-	

(Source: #Agriwatch,\*Agmarknet)

### **Onion Arrivals in Major Markets:**

Arrivals in Qtls	Ahmedabad	Pune	Mumbai	Delhi	Indore	Bangalore	Ahmednagar	Solapur
05th Dec*	8614	12000	22500	12250	25000	50000	50000	35000
03rd Dec*	3306	Closed	22500	9750	25000	51500	Closed	30000
03rd Dec#	3306	-	13560	8435	10700	58370	-	41230

(Source: \*Agriwatch, # Agmarknet)

#### Disclaimer

The information contained in this document has been compiled by Agriwatch from sources believed to be reliable, such as NHB, Agmarknet, etc. and directly from traders in mandis. However, users of this data are requested to use the information with due caution and crosscheck with other sources. This document is not, and should not be construed as an offer to sell or buy any commodities. This document may not be reproduced, distributed or published without the express consent of SFAC



