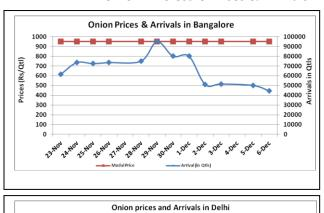
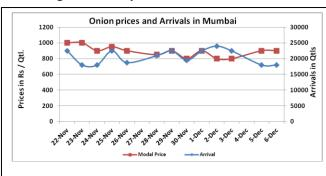
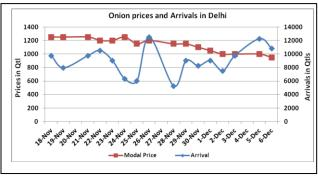
#### **Onion Fundamentals:**

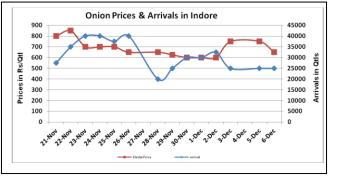
- In Delhi, store onion is arriving in market from M.P, Maharashtra and Rajasthan along with fresh crop from A.P, Karnataka, Maharashtra and Alwar.
- In M.P, fresh crop from local region is arriving in market in smaller quantity along with store crop.
- Across the country Rabi sowing is in progress in major growing states and in few regions it's completed.
- In Bangalore, onion is arriving in market from local region only and smaller quantity old crop from Maharashtra.
- Across the country fresh crop has started arriving in market from A.P. Karnataka and Maharashtra.

### **Onion wholesale Prices & Arrivals in Producing & Consumption Centers**









(Source: AGRIWATCH)

Note: The above graph is made on data collected by Agriwatch through private sources because Agmarknet data are not consistent and lots of gaps in reporting.

### Onion Prices & Arrivals in Major Mandis as on 06. Dec. 2016

Mandis	Lasalgaon	Pimpalgaon	Niphad	Pune	Indore	Delhi	Bangalore	
Price (Rs/Qtl)	700-1100	600-1000	200-750	500-1200	300-1000	700-1200	500-1400	
Arrivals (Qtl)	20000	22500	200	12000	25000	10800	44500	

### Onion Prices & Arrivals in Major Mandis as on 05.Dec.2016

Mandis	Lasalgaon	Pimpalgaon	Niphad	Pune	Indore	Delhi	Bangalore	
Price (Rs/Qtl)	700-1100	800-1100	150-400	500-1200	500-1000	900-1400	500-1400	
Arrivals (Qtl)	22500	17500	400	12000	25000	12250	50000	

(Source: AGRIWATCH)





# **Market Intelligence System**

## **Daily Onion Report**

07 Dec. 2016

### Wholesale and Retail Prices in Major Markets:

Prices in	Wholesale Prices										Consumer Affairs	
Rs/Quintal	06	.Dec.201	6#	05.Dec.2016#			Agmarknet 05.Dec.2016*			06.Dec.2016		
Market	Min.	Max.	Modal	Min.	Max.	Modal	Min.	Max.	Modal	Wholesale	Retail	
iviarket	Price	Price	Price	Price	Price	Price	Price	Price	Price	Price	Price	
Delhi	700	1200	950	900	1400	1000	200	1250	754	500	1700	
Lasalgaon	700	1100	900	700	1100	900	200	651	500	-	-	
Pimpalgaon	600	1000	800	800	1100	950	150	721	375	-	-	
Pune	500	1200	850	500	1200	850	300	1200	1000	-	-	
Mumbai	600	1200	900	400	1200	800	650	950	800	650	1900	
Indore	300	1000	650	500	1000	750	100	1000	625	1600	1800	
Bangalore	500	1400	950	500	1400	950	600	1000	800	1500	2600	
Ahmednagar	100	1200	650	100	1200	650	-	-	-	-	-	
Solapur	Closed	Closed	Closed	200	1500	850	-	-	-	-	-	

(Source: #Agriwatch,\*Agmarknet)

### **Onion Arrivals in Major Markets:**

Arrivals in Qtls	Ahmedabad	Pune	Mumbai	Delhi	Indore	Bangalore	Ahmednagar	Solapur
06th Dec*	2897	12000	18000	10800	25000	44500	NA	Closed
05th Dec*	8614	12000	22500	12250	25000	50000	50000	35000
05th Dec#	8614	14740	11200	2689	11200	50470	-	-

(Source: \*Agriwatch, # Agmarknet)

#### Disclaimer

The information contained in this document has been compiled by Agriwatch from sources believed to be reliable, such as NHB, Agmarknet, etc. and directly from traders in mandis. However, users of this data are requested to use the information with due caution and crosscheck with other sources. This document is not, and should not be construed as an offer to sell or buy any commodities. This document may not be reproduced, distributed or published without the express consent of SFAC



