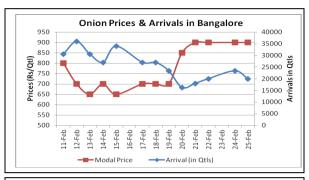
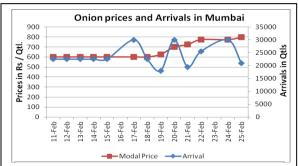
26 February 2014

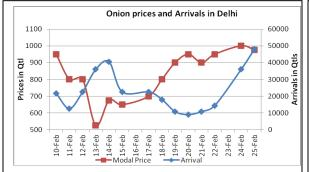
Onion Fundamentals:

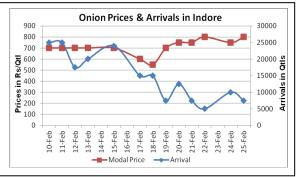
- All India Onion arrival in 3rd week of February is 26% less compared to previous week. If we compare arrivals on a yearly basis it is 21% higher than last year during same time.
- In Bangalore, 40% of onion is arriving in market from Gulbarga and Chitradurga district. Rest 60% of onion is arriving in market from Maharashtra region.
- In Delhi, onion is arriving in market majorly from Gujarat and Maharashtra region and from few parts of M.P and Rajasthan. Onion from Maharashtra is able to fetch maximum price in the range of Rs 1000- Rs 1250/ quintal.
- In Maharashtra, arrivals are expected to increase in coming next two weeks and prices may fall down further.

Onion wholesale Prices & Arrivals in Producing & Consumption Centers









(Source: AGRIWATCH)

Onion Prices & Arrivals in Major Mandis as on 25.2.2014

Mandis	Nashik	Lasalgaon	Pimpalgaon	Niphad	Pune	Indore	Delhi	Bangalore
Price (Rs/Qtl)	800-950	700-900	700-850	500-1200	650-800	500-1100	750-1200	800-1000
Arrivals (Qtl)	1600	9000	6250	24000	30000	7500	48000	20000

Onion Prices & Arrivals in Major Mandis as on 24.2.2014

Mandis	Nashik	Lasalgaon	Pimpalgaon	Niphad	Pune	Indore	Delhi	Bangalore
Price (Rs/Qtl)	800-1000	500-950	600-800	500-1050	650-800	500-1000	800-1200	800-1000
Arrivals (Qtl)	2000	9000	5000	24000	20000	10000	36000	23400

(Source: AGRIWATCH)





Daily Onion Report

26 February 2014

Onion Prices in major markets - Wholesale vs. Retail as on 25 February 2014

Centre	Min. Price	Max. Price	Modal Price	Retail Price
AHMEDABAD	500	1150	825	1300
AMRITSAR	800	1000	900	1500
BANGALORE	500	1100	850	1400
BHUBANESHWAR	1050	1150	1100	1500
CHANDIGARH	1000	1250	1125	1500
CHENNAI	1200	1400	1300	1800
DELHI	900	1275	1087	2000
JAIPUR	900	1000	955	1600
JAMMU	1000	1100	1050	1500
LASALGAON	500	950	915	1150
LUCKNOW	1150	1250	1200	1500
MUMBAI	600	900	750	1000
NASIK	800	1000	910	1200
PATNA	1200	1300	1250	2000
RANCHI	1060	1500	1300	1800
SHIMLA	1400	1600	1500	2000
SRINAGAR	1500	1600	1550	2000

(Source: State Civil Supplies Dept)

Disclaimer

The information contained in this document has been compiled by Agriwatch from sources believed to be reliable, such as NHB, Agmarknet, etc. and directly from traders in mandis. However, users of this data are requested to use the information with due caution and crosscheck with other sources. This document is not, and should not be construed as an offer to sell or buy any commodities. This document may not be reproduced, distributed or published without the express consent of SFAC



