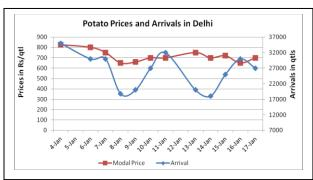
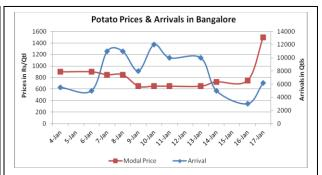
18<sup>th</sup> January 2014

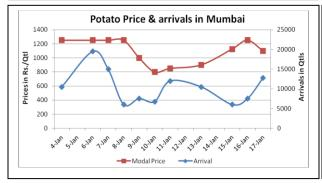
#### **Potato Fundamentals:**

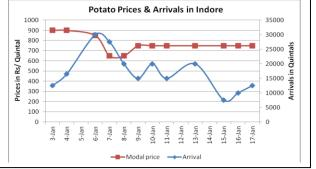
- In West Bengal, fresh potato from Tarkeshwar and Burdwan is arriving in small quantity and expected to pick up pace in next few weeks. According to trade sources from other parts of Bengal like Mignapur, Bankura potato arrivals has pick up the pace and expected to increase ahead.
- In Khandauli (U.P), prices are stable and hovering in the range of Rs 600- Rs 700/ quintal from last two weeks and continuous arrivals expected to increase further.
- According to trade sources in Khandauli (U.P), arrivals are expected to increase in coming weeks as it is
  picking up pace slowly.
- In Delhi, new crop from Punjab, U.P and Haryana is trading at Rs 600- Rs 840/ quintal. "LR" variety from Punjab is trading at Rs 800- Rs 1050/ quintal.

# **Potato Wholesale Prices & Arrivals trend in Consumption Centers**









### (Source: AGRIWATCH)

## Potato Prices & Arrivals in major Mandis as on 17.1.2014

Mandis	Burdwan(W.B)	Khandauli	Farrukhabad	Kanpur	Indore	Tarkeshwar(W.B)	Bangalore
Price (Rs./Qtl)	NA	650-750	600	500-700	500-1000	NA	1400-1600
Arrivals (Qtl)	NA	13500	10000	36000	12500	NA	6200

### Potato Prices & Arrivals in major Mandis as on 16.1.2014

Mandis	Burdwan(W.B)	Khandauli	Farrukhabad	Kanpur	Indore	Tarkeshwar(W.B)	Bangalore
Price (Rs./Qtl)	NA	600-700	550-600	600-700	500-1000	NA	1400-1600
Arrivals (Qtl)	NA	12600	12000	25000	10000	NA	3000

(Source: Agriwatch)





# **Market Intelligence System**

# **Daily Potato Report** 18<sup>th</sup> January 2014

# Potato Futures Analysis: (As on 17th January 2014)

	Exchange	Expiry Date	Today's Close Price	Previous Close Price	Net Change	Today's Open Interest	Previous Day Open Interest	Change
POTATO	MCX	31-Mar-14	1046.00	1032.60	13.40	25170	23535	1635
POTATO	MCX	30-Apr-14	1036.00	1015.30	20.70	12540	10455	2085
POTATO	MCX	30-May-14	1075.80	1038.50	37.30	18615	15765	2850
POTATO	MCX	30-Jun-14	1069.60	1028.70	40.90	1065	525	540

(Source: MCX)

# **Daily Price Chart of MCX- Agra March Contract:**



(Source: Agriwatch)

Candlestick chart pattern reveals bullish sentiment in the market. RSI is moving up in neutral zone indicates bullishness in the market. Volumes remain average. Prices may take support at Rs 1000/- quintal in short term and prices are expected to trade in the range of Rs 1040- Rs 1050/ quintal.





# Potato Prices in major markets – Wholesale vs. Retail as on 17 January 2014

Centre	Min. Price	Max. Price	Modal Price	Retail Price
AHMEDABAD	750	1000	875	1200
AMRITSAR	625	750	700	1200
BANGALORE	1400	1600	1500	2200
BARAUT	700	800	750	1100
BHUBANESHWAR	1350	1400	1375	1900
CHANDIGARH	425	575	550	800
CHENNAI	1400	1600	1500	2400
DELHI	600	1050	825	1500
GANGATOK	1500	1700	1600	2000
GUWAHATI	950	1050	1000	1400
INDORE	500	1000	750	1000
JAIPUR	550	650	605	1000
JAMMU	800	900	850	1200
KOLKATA	980	1000	990	1300
LUCKNOW	700	800	750	1100
MUMBAI	1000	1500	1300	1800
NASIK	1000	1200	1110	1400
PATNA	750	950	850	1300
PUNE	900	1100	1000	1500
RAIPUR	900	1100	1050	1500
RANCHI	1100	1300	1250	1600
SHIMLA	1100	1200	1150	1500
SRINAGAR	1400	1700	1500	2000

(Source: State Civil Supplies Dept)

### Disclaimer

The information contained in this document has been compiled by Agriwatch from sources believed to be reliable, such as NHB, Agmarknet, etc. and directly from traders in mandis. However, users of this data are requested to use the information with due caution and crosscheck with other sources. This document is not, and should not be construed as an offer to sell or buy any commodities. This document may not be reproduced, distributed or published without the express consent of SFAC



