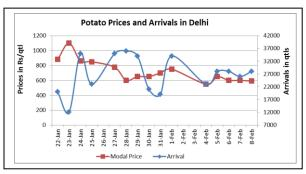
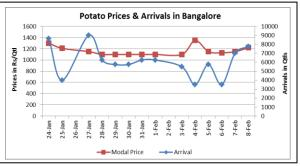
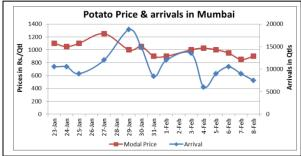
#### **Potato Fundamentals:**

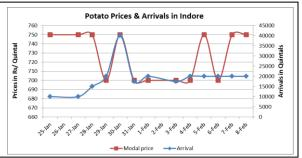
- Lower arrivals were reported in Mumbai and Indore market on Saturday.
- Producers were not releasing their stocks at lower prices level.
- In Delhi, modal prices of potatoes are hovering in the range of Rs 500-Rs 600/ quintal due to higher arrivals from producing regions.
- Sources revealed that, few parts of Farrukhabad district have been affected by Blight disease.
- In Agra (U.P) mandal, potato crop harvesting is expected to be less by 15-20% ahead though the area is similar to last year. The reason is farmer's harvested premature crop when West Bengal Government seized the borders in addition to fetch higher prices.

### **Potato Wholesale Prices & Arrivals trend in Consumption Centers**









(Source: AGRIWATCH)

### Potato Prices & Arrivals in major Mandis as on 8.2.2014

Mandis	Burdwan(W.B)	Khandauli	Farrukhabad	Kanpur	Indore	Tarkeshwar(W.B)	Bangalore
Price (Rs./Qtl)	Closed	700-750	600	600-700	500-1000	Closed	1120-1320
Arrivals (Qtl)	Closed	11700	20000	20000	20000	Closed	7750

### Potato Prices & Arrivals in major Mandis as on 7.2.2014

Mandis	Burdwan(W.B)	Khandauli	Farrukhabad	Kanpur	Indore	Tarkeshwar(W.B)	Bangalore
Price (Rs./Qtl)	NA	700-800	650	700-800	500-1000	660	1100-1200
Arrivals (Qtl)	NA	11700	14000	15000	20000	-	7000

(Source: Agriwatch)





# **Market Intelligence System**

# **Daily Potato Report**

10 February 2014

## Potato Futures Analysis: (As on 10<sup>th</sup> Feb 2014)

	Exchange	Expiry Date	Today's	Previous	Net Change	Today's	<b>Previous Day</b>	Change
			Close Price	Close Price		Open	<b>Open Interest</b>	
						Interest		
POTATO	MCX	31-Mar-14	1102.40	1114.00	-11.60	27795	28155	-360
POTATO	MCX	30-Apr-14	1142.10	1159.40	-17.30	16335	16185	150
POTATO	MCX	30-May-14	1183.00	1202.00	-19.00	22590	22455	135
POTATO	MCX	30-Jun-14	1224.00	1231.40	-7.40	2505	2385	120

(Source: MCX)

### **Daily Price Chart of MCX- Agra March Contract:**



Candlestick chart pattern reveals bullish trend in the market, however prices may correct at this level. RSI is moving down in neutral zone indicates prices may go down in the market. Volumes remain average. Prices may take support at Rs 1080/- quintal in short term. Expected Price range may vary in the range of Rs 1080 - 1130/ quintal.





### Potato Prices in major markets - Wholesale vs. Retail as on 8 February 2014

Centre	Min. Price	Max. Price	Modal Price	Retail Price
AHMEDABAD	500	700	600	900
AMRITSAR	750	825	800	1200
BANGALORE	1000	1200	1050	1700
BHOPAL	700	900	800	1000
BHUBANESHWAR	700	800	750	1000
BHUBANESHWAR	1100	1200	1150	1600
CHANDIGARH	325	375	350	800
CHENNAI	1400	1600	1500	2200
DELHI	520	1100	810	1500
GANGATOK	1000	1400	1200	1800
GUWAHATI	550	650	600	1000
JAIPUR	700	800	760	1200
JAMMU	700	800	750	1200
KOLKATA	700	720	710	900
LUCKNOW	680	780	730	1000
MUMBAI	900	1200	1100	1500
MUMBAI	1100	1300	1200	1500
NASIK	1100	1200	1160	1400
PATNA	700	800	750	1100
PUNE	1000	1200	1100	1500
RANCHI	750	900	775	1200
SRINAGAR	1600	1700	1650	2000
SURAT	800	900	850	1600

(Source: State Civil Supplies Dept)

### Disclaimer

The information contained in this document has been compiled by Agriwatch from sources believed to be reliable, such as NHB, Agmarknet, etc. and directly from traders in mandis. However, users of this data are requested to use the information with due caution and crosscheck with other sources. This document is not, and should not be construed as an offer to sell or buy any commodities. This document may not be reproduced, distributed or published without the express consent of SFAC



